

J = 1

#### See the related review(s):

Z Boson

#### Z MASS

OUR FIT is obtained using the fit procedure and correlations as determined by the LEP Electroweak Working Group (see the note "The Z boson" and ref. LEP-SLC 06). The fit is performed using the Z mass and width, the Z hadronic pole cross section, the ratios of hadronic to leptonic partial widths, and the Z pole forward-backward lepton asymmetries. This set is believed to be most free of correlations.

The Z-boson mass listed here corresponds to the mass parameter in a Breit-Wigner distribution with mass dependent width. The value is 34 MeV greater than the real part of the position of the pole (in the energy-squared plane) in the Z-boson propagator. Also the LEP experiments have generally assumed a fixed value of the  $\gamma-Z$  interferences term based on the standard model. Keeping this term as free parameter leads to a somewhat larger error on the fitted Z mass. See ACCIARRI 00Q and ABBIENDI 04G for a detailed investigation of both these issues.

VALUE (GeV)	EVTS	DOCUMENT ID	TECN	COMMENT
91.1876±0.0021 OUR F	IT			
$91.1852 \!\pm\! 0.0030$	4.57M	<sup>1</sup> ABBIENDI 0	1A OPAL	E <sup>ee</sup> <sub>cm</sub> = 88–94 GeV
$91.1863 \pm 0.0028$	4.08M	<sup>2</sup> ABREU 0	00F DLPH	E <sup>ee</sup> <sub>cm</sub> = 88–94 GeV
$91.1898 \pm 0.0031$	3.96M	<sup>3</sup> ACCIARRI 0	00C L3	E <sup>ee</sup> <sub>cm</sub> = 88–94 GeV
$91.1885 \pm 0.0031$	4.57M	<sup>4</sup> BARATE 0	OC ALEP	E <sup>ee</sup> <sub>cm</sub> = 88–94 GeV
• • • We do not use the	following	data for averages, fits,	, limits, etc.	. • • •
91.084 $\pm 0.107$		<sup>5</sup> ANDREEV 1	.8A H1	$e^{\pm}p$
$91.1872\!\pm\!0.0033$		<sup>6</sup> ABBIENDI 0	4G OPAL	Eee = LEP1 +
91.272 ±0.032 ±0.033 91.1875±0.0039	3.97M	0	)4C L3	130–209 GeV $E_{cm}^{ee} = 183-209 \text{ GeV}$ $E_{cm}^{ee} = \text{LEP1} +$
91.151 ±0.008		<sup>9</sup> MIYABAYASHI 9	5 TOPZ	130–189 GeV E <sup>ee</sup> <sub>cm</sub> = 57.8 GeV
$91.74 \pm 0.28 \pm 0.93$	156	<sup>10</sup> ALITTI 9	2в UA2	$E_{\rm cm}^{p\overline{p}}$ = 630 GeV
90.9 $\pm 0.3$ $\pm 0.2$	188	<sup>11</sup> ABE 8	9c CDF	$E_{cm}^{p\overline{p}} = 1.8 \; TeV$
91.14 $\pm 0.12$	480	<sup>12</sup> ABRAMS 8	9B MRK2	$E_{\rm cm}^{\rm ee} = 89 - 93 \; {\rm GeV}$
93.1 $\pm 1.0$ $\pm 3.0$	24	<sup>13</sup> ALBAJAR 8	9 UA1	$E_{\rm cm}^{p\overline{p}} = 546,630 \; {\rm GeV}$

<sup>&</sup>lt;sup>1</sup> ABBIENDI 01A error includes approximately 2.3 MeV due to statistics and 1.8 MeV due to LEP energy uncertainty.

<sup>&</sup>lt;sup>2</sup> The error includes 1.6 MeV due to LEP energy uncertainty.

<sup>&</sup>lt;sup>3</sup> The error includes 1.8 MeV due to LEP energy uncertainty.

<sup>&</sup>lt;sup>4</sup>BARATE 00C error includes approximately 2.4 MeV due to statistics, 0.2 MeV due to experimental systematics, and 1.7 MeV due to LEP energy uncertainty.

- <sup>5</sup> ANDREEV 18A obtain this result in a combined electroweak and QCD analysis using all deep-inelastic  $e^+p$  and  $e^-p$  neutral current and charged current scattering cross sections published by the H1 Collaboration, including data with longitudinally polarized lepton beams.
- $^6$  ABBIENDI 04G obtain this result using the S-matrix formalism for a combined fit to their cross section and asymmetry data at the Z peak and their data at 130–209 GeV. The authors have corrected the measurement for the 34 MeV shift with respect to the Breit-Wigner fits.
- <sup>7</sup> ACHARD 04C select  $e^+e^- \rightarrow Z\gamma$  events with hard initial–state radiation. Z decays to  $q\overline{q}$  and muon pairs are considered. The fit results obtained in the two samples are found consistent to each other and combined considering the uncertainty due to ISR modelling as fully correlated.
- <sup>8</sup> ACCIARRI 00Q interpret the s-dependence of the cross sections and lepton forward-backward asymmetries in the framework of the S-matrix formalism. They fit to their cross section and asymmetry data at high energies, using the results of S-matrix fits to Z-peak data (ACCIARRI 00C) as constraints. The 130–189 GeV data constrains the  $\gamma/Z$  interference term. The authors have corrected the measurement for the 34.1 MeV shift with respect to the Breit-Wigner fits. The error contains a contribution of  $\pm 2.3$  MeV due to the uncertainty on the  $\gamma Z$  interference.
- <sup>9</sup> MIYABAYASHI 95 combine their low energy total hadronic cross-section measurement with the ACTON 93D data and perform a fit using an S-matrix formalism. As expected, this result is below the mass values obtained with the standard Breit-Wigner parametrization.
- 10 Enters fit through W/Z mass ratio given in the W Particle Listings. The ALITTI 92B systematic error  $(\pm 0.93)$  has two contributions: one  $(\pm 0.92)$  cancels in  $m_W/m_Z$  and one  $(\pm 0.12)$  is noncancelling. These were added in quadrature.
- <sup>11</sup> First error of ABE 89 is combination of statistical and systematic contributions; second is mass scale uncertainty.
- <sup>12</sup> ABRAMS 89B uncertainty includes 35 MeV due to the absolute energy measurement.
- <sup>13</sup> ALBAJAR 89 result is from a total sample of 33  $Z \rightarrow e^+e^-$  events.

#### Z WIDTH

OUR EVALUATION is obtained using the fit procedure and correlations as determined by the LEP Electroweak Working Group (see the note "The  $\it Z$  boson" and ref. LEP-SLC 06). Corrections as discussed in VOUTSINAS 20 and JANOT 20 are also included.

<i>VALUE</i> (GeV)	<u>EVTS</u>	DOCUMENT ID		TECN	COMMENT
2.4955±0.0023 OUR	<b>EVALUATION</b>	ON			
$2.4955 \pm 0.0023$		$^{ m 1}$ JANOT	20		
ullet $ullet$ We do not use	the followin	g data for average	s, fits,	limits, e	etc. • • •
$2.4955 \pm 0.0023$		<sup>2</sup> VOUTSINAS	20		
$2.4952\!\pm\!0.0023$		LEP-SLC	06		$E_{cm}^{ee} = 88-94 \; GeV$
$2.4943 \pm 0.0041$		<sup>3</sup> ABBIENDI	<b>04</b> G	OPAL	$E_{cm}^{ee} = LEP1 +$
					130-209 GeV
$2.4948 \pm 0.0041$	4.57M	<sup>4</sup> ABBIENDI	01A	OPAL	$E_{cm}^{\mathit{ee}} = 88 – 94 \; GeV$
$2.4876 \pm 0.0041$	4.08M	<sup>5</sup> ABREU	00F	DLPH	E <sup>ee</sup> <sub>cm</sub> = 88–94 GeV
$2.5024 \pm 0.0042$	3.96M	<sup>6</sup> ACCIARRI	<b>00</b> C	L3	E <sup>ee</sup> <sub>cm</sub> = 88–94 GeV
$2.5025 \pm 0.0041$	3.97M	<sup>7</sup> ACCIARRI	00Q	L3	$E_{cm}^{ee} = LEP1 +$
					130-189 GeV

2.495	$1 \pm 0.004$	3	4.57M	<sup>8</sup> BARATE	<b>00</b> C	ALEP	E <sup>ee</sup> <sub>cm</sub> = 88–94 GeV
2.50	$\pm0.21$	$\pm  0.06$		<sup>9</sup> ABREU	<b>96</b> R	DLPH	$E_{ m cm}^{\it ee}=91.2~{ m GeV}$
3.8	$\pm0.8$	$\pm 1.0$	188	ABE	<b>89</b> C	CDF	$E_{cm}^{p\overline{p}} = 1.8 \; TeV$
2.42	$^{+0.45}_{-0.35}$		480	<sup>10</sup> ABRAMS	<b>89</b> B	MRK2	<i>E</i> <sup>ee</sup> <sub>cm</sub> = 89−93 GeV
2.7	$^{+1.2}_{-1.0}$	$\pm 1.3$	24	<sup>11</sup> ALBAJAR	89	UA1	$E_{\mathrm{cm}}^{p\overline{p}}$ = 546,630 GeV
2.7	$\pm 2.0$	$\pm 1.0$	25	<sup>12</sup> ANSARI	87	UA2	$E_{\rm cm}^{p\overline{p}}$ = 546,630 GeV

<sup>&</sup>lt;sup>1</sup> JANOT 20 applies a correction to LEP-SLC 06 using an updated Bhabha cross section calculation. This result also includes a correction to account for correlated luminosity bias as presented in VOUTSINAS 20.

https://pdg.lbl.gov

#### Z DECAY MODES

	Mode	Fraction $(\Gamma_i/\Gamma)$	Scale factor/ Confidence level
Γ <sub>1</sub> Γ <sub>2</sub> Γ <sub>3</sub> Γ <sub>4</sub>	$e^{+}e^{-}$ $\mu^{+}\mu^{-}$ $\tau^{+}\tau^{-}$ $\ell^{+}\ell^{-}$	[a] ( $3.3632\pm0.0042$ [a] ( $3.3662\pm0.0066$ [a] ( $3.3696\pm0.0083$ [a,b] ( $3.3658\pm0.0023$	s) %
Γ <sub>5</sub> Γ <sub>6</sub> Γ <sub>7</sub> Γ <sub>8</sub>	$\mu^{+}\mu^{-}\mu^{+}\mu^{-}$ $\ell^{+}\ell^{-}\ell^{+}\ell^{-}$ invisible hadrons	[c] ( $4.55 \pm 0.17$ [a] ( $20.000 \pm 0.055$ [a] ( $69.911 \pm 0.056$	) %

Page 3

<sup>&</sup>lt;sup>2</sup> VOUTSINAS 20 applies a correction to LEP-SLC 06 to account for correlated luminosity bias.

 $<sup>^3</sup>$ ABBIENDI 04G obtain this result using the S-matrix formalism for a combined fit to their cross section and asymmetry data at the Z peak and their data at 130–209 GeV. The authors have corrected the measurement for the 1 MeV shift with respect to the Breit-Wigner fits.

<sup>&</sup>lt;sup>4</sup> ABBIENDI 01A error includes approximately 3.6 MeV due to statistics, 1 MeV due to event selection systematics, and 1.3 MeV due to LEP energy uncertainty.

<sup>&</sup>lt;sup>5</sup> The error includes 1.2 MeV due to LEP energy uncertainty.

<sup>&</sup>lt;sup>6</sup> The error includes 1.3 MeV due to LEP energy uncertainty.

 $<sup>^7</sup>$  ACCIARRI 00Q interpret the s-dependence of the cross sections and lepton forward-backward asymmetries in the framework of the S-matrix formalism. They fit to their cross section and asymmetry data at high energies, using the results of S-matrix fits to Z-peak data (ACCIARRI 00C) as constraints. The 130–189 GeV data constrains the  $\gamma/Z$  interference term. The authors have corrected the measurement for the 0.9 MeV shift with respect to the Breit-Wigner fits.

 $<sup>^8</sup>$  BARATE 00C error includes approximately 3.8 MeV due to statistics, 0.9 MeV due to experimental systematics, and 1.3 MeV due to LEP energy uncertainty.

<sup>&</sup>lt;sup>9</sup> ABREU 96R obtain this value from a study of the interference between initial and final state radiation in the process  $e^+e^- \rightarrow Z \rightarrow \mu^+\mu^-$ .

<sup>10</sup> ABRAMS 89B uncertainty includes 50 MeV due to the miniSAM background subtraction

<sup>&</sup>lt;sup>11</sup> ALBAJAR 89 result is from a total sample of 33  $Z \rightarrow e^+e^-$  events.

 $<sup>^{12}</sup>$  Quoted values of ANSARI 87 are from direct fit. Ratio of Z and W production gives either  $\Gamma(Z)<(1.09\pm0.07)\times\Gamma(W),$  CL =90% or  $\Gamma(Z)=(0.82^{+0.19}_{-0.14}\pm0.06)\times\Gamma(W).$  Assuming Standard-Model value  $\Gamma(W)=2.65$  GeV then gives  $\Gamma(Z)<2.89\pm0.19$  or  $=2.17^{+0.50}_{-0.37}\pm0.16.$ 

$\Gamma_{20}$ $\Gamma_{21}$ $\Gamma_{22}$ $\Gamma_{23}$ $\Gamma_{24}$ $\Gamma_{25}$	$\eta'(958)\gamma$ $\phi\gamma$ $\gamma\gamma$ $\pi^0\pi^0$ $\pi^0$ $\pi^{\pm}W^{\mp}$ $\rho^{\pm}W^{\mp}$	[ <i>d</i> ]	(11.6 (15.6 (12.03) (15.12) (3.6) < 1.1 < 2.01 < 5.1 < 2.5 < 4.2 < 9 < 1.46 < 1.52 < 7 < 8.3	$\pm 0.4$ $\pm 0.21$ $\pm 0.05$ $\pm 1.3$	) % ) % ) % ) % ) % ) × 10 <sup>-4</sup> % × 10 <sup>-5</sup>	CL=95% CL=95% CL=95% CL=95% CL=95% CL=95% CL=95% CL=95% CL=95% CL=95%
Γ <sub>26</sub>	$J/\psi(1S)X$		( 3.51	$^{+0.23}_{-0.25}$	$) \times 10^{-3}$	S=1.1
	$J/\psi(1S)\gamma$		< 1.4		$\times$ 10 <sup>-6</sup>	CL=95%
	$\psi(2S)X$		( 1.60	$\pm0.29$	$) \times 10^{-3}$	
	$\psi(2S)\gamma$		< 4.5		$\times 10^{-6}$	CL=95%
Γ <sub>30</sub>	$J/\psi(1S)\ell^{+}\ell^{-}$				6	<b>-</b>
Γ <sub>31</sub>	$J/\psi(1S)J/\psi(1S)$		< 2.2		$\times 10^{-6}$	CL=95%
Γ <sub>32</sub>	$\chi_{c1}(1P)X$		( 2.9	$\pm 0.7$	$) \times 10^{-3} \times 10^{-3}$	CL 000/
Γ <sub>33</sub>	$\chi_{c2}(1P) X \ \varUpsilon(1S) \; X + \varUpsilon(2S) \; X$		< 3.2 ( 1.0	$\pm 0.5$	$\times 10^{-4}$	CL=90%
' 34	$+\Upsilon(3S) \times + \Upsilon(2S) \times + \Upsilon(3S) \times$		( 1.0	±0.5	) \ 10	
Γ <sub>35</sub>			< 4.4		$\times10^{-5}$	CL=95%
Γ <sub>36</sub>	$\Upsilon(1S)\gamma$		< 2.8		$\times10^{-6}$	
Γ <sub>37</sub>	$\Upsilon(2S)X$		< 1.39		$\times10^{-4}$	CL=95%
Γ <sub>38</sub>	$\Upsilon(2S)\gamma$		< 1.7		$\times10^{-6}$	CL=95%
	$\Upsilon(3S)X$		< 9.4		$\times 10^{-5}$	
$\Gamma_{40}$	$\Upsilon$ (3 $S$ ) $\gamma$		< 4.8			CL=95%
$\Gamma_{41}$	$\Upsilon(1, 2, 3S) \Upsilon(1, 2, 3S)$		< 1.5		$\times$ 10 <sup>-6</sup>	CL=95%
$\Gamma_{42}$	$(D^0/\overline{D}^0)$ X		•	$\pm2.0$	,	
Γ <sub>43</sub>	$D^{\pm}X$			$\pm 1.7$		
I <sub>44</sub>	$D^*(2010)^{\pm}X$	[d]	(11.4			
I 45	$D_{s1}(2536)^{\pm}X$		( 3.6	$\pm 0.8$	$) \times 10^{-3}$ $) \times 10^{-3}$	
I 46	$D_{sJ}(2573)^{\pm}X$		`		) × 10 °	
I 47 Г.	<i>D</i> *′(2629) <sup>±</sup> X <i>B</i> X	9	searched f	or		
	B*X					
	$B^+X$	[၉]	( 6.08	+0.13	) %	
. 50		ادا	( 3.00	_ 0.10	, /0	

```
[e] (1.59 \pm 0.13)\%
\Gamma_{52}
                                                                    searched for
\Gamma_{53}
                                                                       ( 1.54
                                                                                   \pm 0.33 ) %
                                                                        seen
\Gamma_{55}
                                                                        seen
\Gamma_{56}
          b-baryon X
                                                                [e] ( 1.38
                                                                                   \pm 0.22 ) %
                                                                                                 \times 10^{-3}
\Gamma_{57}
          anomalous \gamma + hadrons
                                                                                                                 CL=95%
                                                               [f] < 3.2
          e^+e^-\gamma
                                                                                                  \times 10^{-4}
                                                                                                                 CL=95%
                                                               [f] < 5.2
         \mu^+\mu^-\gamma
                                                                                                  \times 10^{-4}
\Gamma_{59}
                                                               [f] < 5.6
                                                                                                                 CL=95%
         \tau^+\tau^-\gamma
\Gamma_{60}
                                                                                                  \times 10^{-4}
                                                               [f] < 7.3
                                                                                                                 CL=95%
\Gamma_{61}
         \ell^+\ell^-\gamma\gamma
                                                                                                  \times 10^{-6}
                                                                                                                 CL=95%
                                                               [g] < 6.8
                                                                                                 \times 10^{-6}
\Gamma_{62}
                                                                                                                 CL=95%
          q \overline{q} \gamma \gamma
                                                               [g] < 5.5
\Gamma_{63}
                                                                                                  \times 10^{-6}
                                                                                                                 CL=95%
         \nu \overline{\nu} \gamma \gamma
                                                               [g] < 3.1
         e^{\pm} \mu^{\mp}
                                                                                                  \times 10^{-7}
\Gamma_{64}
                                                     LF
                                                               [d] < 7.5
                                                                                                                 CL=95%
          e^{\pm} \tau^{\mp}
\Gamma_{65}
                                                     LF
                                                                                                  \times 10^{-6}
                                                                                                                 CL=95%
                                                               [d] < 5.0
\Gamma_{66}
         \mu^{\pm} \tau^{\mp}
                                                                                                  \times 10^{-6}
                                                     LF
                                                               [d] <
                                                                         6.5
                                                                                                                 CL=95%
                                                                                                  \times 10^{-6}
\Gamma_{67}
          рe
                                                     L,B
                                                                     <
                                                                         1.8
                                                                                                                 CL=95%
                                                                                                  \times 10^{-6}
\Gamma_{68}
                                                     L,B
                                                                                                                 CL=95%
          p\mu
                                                                     < 1.8
```

- [a] This parameter is not directly used in the overall fit but is derived using the fit results; see the note "The Z boson" and ref. LEP-SLC 06 (Physics Reports (Physics Letters C) **427** 257 (2006)).
- [b]  $\ell$  indicates each type of lepton  $(e, \mu, \text{ and } \tau)$ , not sum over them.
- [c] Here  $\ell$  indicates e or  $\mu$ .
- [d] The value is for the sum of the charge states or particle/antiparticle states indicated.
- [e] This value is updated using the product of (i) the  $Z \rightarrow b \, \overline{b}$  fraction from this listing and (ii) the b-hadron fraction in an unbiased sample of weakly decaying b-hadrons produced in Z-decays provided by the Heavy Flavor Averaging Group (HFLAV, http://www.slac.stanford.edu/xorg/hflav/osc/PDG\_2009/#FRACZ).
- [f] See the Particle Listings below for the  $\gamma$  energy range used in this measurement.
- [g] For  $m_{\gamma\gamma}=$  (60  $\pm$  5) GeV.

#### Z PARTIAL WIDTHS

 $\Gamma(e^+e^-)$ 

For the LEP experiments, this parameter is not directly used in the overall fit but is derived using the fit results; see the note "The Z boson" and ref. LEP-SLC 06.

VALUE (MeV)	<u>EVTS</u>	DOCUMENT ID		TECN	COMMENT
$83.91 \pm 0.12$ OUR FIT					
$83.66 \pm 0.20$	137.0k	ABBIENDI	01A	OPAL	E <sup>ee</sup> <sub>cm</sub> = 88–94 GeV
$83.54 \pm 0.27$	117.8k	ABREU	00F	DLPH	E <sup>ee</sup> <sub>cm</sub> = 88–94 GeV
$84.16 \pm 0.22$	124.4k	ACCIARRI	00C	L3	E <sup>ee</sup> <sub>cm</sub> = 88–94 GeV
$83.88 \pm 0.19$		BARATE	<b>00</b> C	ALEP	E <sup>ee</sup> <sub>cm</sub> = 88–94 GeV
$82.89 \pm 1.20 \pm 0.89$		$^{ m 1}$ ABE	95J	SLD	$E_{\rm cm}^{\it ee}=91.31~{\rm GeV}$

 $<sup>^1</sup>$  ABE 95J obtain this measurement from Bhabha events in a restricted fiducial region to improve systematics. They use the values 91.187 and 2.489 GeV for the Z mass and total decay width to extract this partial width.

 $\Gamma_2$ 

This parameter is not directly used in the overall fit but is derived using the fit results; see the note "The Z boson" and ref. LEP-SLC 06.

VALUE (MeV)	EVTS	DOCUMENT ID		TECN	COMMENT	
83.99 ± 0.18 OUR FIT						
$84.03 \pm 0.30$	182.8k	ABBIENDI	<b>01</b> A	OPAL	E <sup>ee</sup> <sub>cm</sub> = 88–94 GeV	
$84.48 \pm 0.40$	157.6k	ABREU	00F	DLPH	<i>E</i> <sup>ee</sup> <sub>cm</sub> = 88−94 GeV	
$83.95 \!\pm\! 0.44$	113.4k	ACCIARRI	<b>00</b> C	L3	<i>E</i> <sup>ee</sup> <sub>cm</sub> = 88−94 GeV	
$84.02 \!\pm\! 0.28$		BARATE	<b>00</b> C	ALEP	E <sup>ee</sup> <sub>cm</sub> = 88–94 GeV	
-/ /						_
$\Gamma(\tau^{+}\tau^{-})$						Г

This parameter is not directly used in the overall fit but is derived using the fit results; see the note "The Z boson" and ref. LEP-SLC 06.

VALUE (MeV)	EVTS	DOCUMENT ID		TECN	COMMENT	
84.08±0.22 OUR FIT						
$83.94 \pm 0.41$	151.5k	ABBIENDI	<b>01</b> A	OPAL	<i>E</i> <sup>ee</sup> <sub>cm</sub> = 88−94 GeV	
$83.71 \!\pm\! 0.58$	104.0k	ABREU	00F	DLPH	E <sup>ee</sup> <sub>cm</sub> = 88–94 GeV	
$84.23\!\pm\!0.58$	103.0k	ACCIARRI	<b>00</b> C	L3	E <sup>ee</sup> <sub>cm</sub> = 88–94 GeV	
$84.38 \!\pm\! 0.31$		BARATE	<b>00</b> C	ALEP	E <sup>ee</sup> <sub>cm</sub> = 88–94 GeV	
$\Gamma(\ell^+\ell^-)$						Γ4

 $\ell$  indicates each type of lepton  $(e, \mu, \text{ and } \tau)$ , not sum over them.

In our fit  $\Gamma(\ell^+\ell^-)$  is defined as the partial Z width for the decay into a pair of massless charged leptons. This parameter is not directly used in the 5-parameter fit assuming lepton universality but is derived using the fit results. See the note "The Z boson" and ref. LEP-SLC 06.

VALUE (MeV)	EVTS	DOCUMENT ID		TECN	COMMENT
83.984±0.086 OUR F	IT				
$83.82 \pm 0.15$	471.3k	ABBIENDI	01A	OPAL	E <sup>ee</sup> <sub>cm</sub> = 88–94 GeV
83.85 $\pm 0.17$	379.4k	ABREU	00F	DLPH	E <sup>ee</sup> <sub>cm</sub> = 88–94 GeV
84.14 $\pm 0.17$	340.8k	ACCIARRI	<b>00</b> C	L3	E <sup>ee</sup> <sub>cm</sub> = 88–94 GeV
$84.02 \pm 0.15$	500k	BARATE	<b>00</b> C	ALEP	E <sup>ee</sup> <sub>cm</sub> = 88–94 GeV

 $\Gamma(\text{invisible})$   $\Gamma_7$ 

We use only direct measurements of the invisible partial width using the single photon channel to obtain the average value quoted below. OUR FIT value is obtained as a difference between the total and the observed partial widths assuming lepton universality.

VALUE (MeV)	EVTS	DOCUMENT ID		TECN	COMMENT
499.0± 1.5 OUR FIT	•				
503 ±16 OUR AVI	<b>ERAGE</b> Er	ror includes scale f	actor	of 1.2.	
$498\pm12\pm12$	1791	ACCIARRI	98G	L3	E <sup>ee</sup> <sub>cm</sub> = 88–94 GeV
$539\pm26\pm17$	410	AKERS	<b>95</b> C	OPAL	E <sup>ee</sup> <sub>cm</sub> = 88–94 GeV
$450$ $\pm 34$ $\pm 34$	258	BUSKULIC	93L	ALEP	E <sup>ee</sup> <sub>cm</sub> = 88–94 GeV
$540$ $\pm 80$ $\pm 40$	52	ADEVA	92	L3	E <sup>ee</sup> <sub>cm</sub> = 88–94 GeV
• • • We do not use	the following	g data for averages	s, fits,	limits, e	etc. • • •
498.1± 2.6		<sup>1</sup> ABBIENDI	01A	OPAL	E <sup>ee</sup> <sub>cm</sub> = 88–94 GeV
498.1± 3.2		<sup>1</sup> ABREU	00F	DLPH	E <sup>ee</sup> <sub>cm</sub> = 88–94 GeV
$499.1 \pm 2.9$		$^{ m 1}$ ACCIARRI	<b>00</b> C	L3	E <sup>ee</sup> <sub>cm</sub> = 88–94 GeV
$499.1 \pm 2.5$		$^{ m 1}$ BARATE	00C	ALEP	E <sup>ee</sup> <sub>cm</sub> = 88–94 GeV

<sup>&</sup>lt;sup>1</sup> This is an indirect determination of  $\Gamma(\text{invisible})$  from a fit to the visible Z decay modes.

#### Γ(hadrons)

Γ8

This parameter is not directly used in the 5-parameter fit assuming lepton universality, but is derived using the fit results. See the note "The Z boson" and ref. LEP-SLC 06.

VALUE (MeV)	EVTS	DOCUMENT ID		TECN	COMMENT
1744.4±2.0 OUR FIT					
$1745.4 \pm 3.5$	4.10M	ABBIENDI	<b>01</b> A	OPAL	<i>E</i> <sup>ee</sup> <sub>cm</sub> = 88−94 GeV
$1738.1\!\pm\!4.0$	3.70M	ABREU	00F	DLPH	E <sup>ee</sup> <sub>cm</sub> = 88–94 GeV
$1751.1 \pm 3.8$	3.54M	ACCIARRI	<b>00</b> C	L3	E <sup>ee</sup> <sub>cm</sub> = 88–94 GeV
$1744.0 \pm 3.4$	4.07M	BARATE	<b>00</b> C	ALEP	E <sup>ee</sup> <sub>cm</sub> = 88–94 GeV

#### **Z** BRANCHING RATIOS

OUR FIT is obtained using the fit procedure and correlations as determined by the LEP Electroweak Working Group (see the note "The Z boson" and ref. LEP-SLC 06).

$\Gamma(\mu^+\mu^-)/\Gamma(e^+e^-)$					$\Gamma_2/\Gamma_1$
VALUE	DOCUMENT ID		TECN	COMMENT	
1.0001±0.0024 OUR A	/ERAGE				
$0.9974 \!\pm\! 0.0050$	$^{ m 1}$ AABOUD	17Q	ATLS	$E_{cm}^{pp} = 7 \; TeV$	
$1.0009\!\pm\!0.0028$	<sup>2</sup> LEP-SLC	06		$E_{cm}^{ee} = 88 – 94 \; GeV$	

 $<sup>^1</sup>$  AABOUD 17Q make a precise determination of  $Z\to e\,e$  and  $Z\to \mu\mu$  production in the lepton pseudo-rapidity range  $\left|\eta\right|<2.5$  and determine the ratio of the Z branching fractions B(Z  $\to e\,e)/$ B(Z  $\to \mu\mu$ ) = 1.0026  $\pm$  0.0013  $\pm$  0.0048 = 1.0026  $\pm$  0.0050.

 $<sup>^2</sup>$  This parameter is not directly used in the overall fit but is derived using the fit results; see the note "The Z boson" and ref. LEP-SLC 06.

 $\Gamma(\ell^+\ell^-\ell^+\ell^-)/\Gamma_{\text{total}}$ 

 $\Gamma_6/\Gamma$ 

Here  $\ell$  indicates either e or  $\mu$ . The branching fractions in this node are given within the phase-space defined by the requirements that (i) the 4-lepton invariant mass is between 80 GeV and 100 GeV, and (ii) any opposite-sign same-flavor lepton pair has a di-lepton invariant mass larger than 4 GeV.

	•		0		
VA	A <i>LUE</i> (units 10 <sup>-6</sup> )	EVTS	DOCUMENT ID	TECN	COMMENT
4.	$55\pm0.17$ Our Avera	<b>NGE</b>			
4.	$41\pm0.13\pm0.27$		<sup>1</sup> AAD	21AQ ATLS	$E_{cm}^{pp} = 13 \; TeV$
4.	$70 \pm 0.32 \pm 0.25$		<sup>2</sup> AABOUD	19N ATLS	$E_{cm}^{pp} = 13 \; TeV$
4.	$83 + 0.23 + 0.35 \\ -0.22 - 0.32$	509	<sup>3</sup> SIRUNYAN	18BT CMS	$E_{cm}^{pp} = 13 \; TeV$
4.	$9 \begin{array}{c} +0.8 & +0.4 \\ -0.7 & -0.2 \end{array}$	39	<sup>4</sup> KHACHATRY.	16cc CMS	$E_{cm}^{pp} = 13 \; TeV$
4.	$31\pm0.34\pm0.17$	172	AAD	14N ATLS	$E_{cm}^{pp} = 7,8TeV$
4.	$6 \begin{array}{c} +1.0 \\ -0.9 \end{array} \pm 0.2$	28	<sup>5</sup> CHATRCHYAN	N 12BN CMS	$E_{CM}^{pp} = 7 \; TeV$

<sup>&</sup>lt;sup>1</sup> AAD 21AQ analyze differential cross-sections in four-lepton events. Based on the measured cross section in the  $Z \to 4\ell$  channel, a branching fraction of B( $Z \to 4\ell$ ) =  $(4.41 \pm 0.13 \pm 0.23 \pm 0.09 \pm 0.12) \times 10^{-6}$  is obtained, where the uncertainties are statistical, systematic, theory and luminosity, respectively.

<sup>&</sup>lt;sup>1</sup> AAIJ 18AR obtain the result from the ratio of the measured  $pp \to Z + X$  cross sections in the corresponding Z decay channels.

<sup>&</sup>lt;sup>2</sup> This parameter is not directly used in the overall fit but is derived using the fit results; see the note "The Z boson" and ref. LEP-SLC 06.

 $<sup>^1</sup>$  AAIJ 18AR obtain the result from the ratio of the measured  $pp \to Z + X$  cross sections in the corresponding Z decay channels.

<sup>&</sup>lt;sup>2</sup> This parameter is not directly used in the overall fit but is derived using the fit results; see the note "The Z boson" and ref. LEP-SLC 06.

<sup>&</sup>lt;sup>2</sup>AABOUD 19N reports  $(4.70 \pm 0.32 \pm 0.21 \pm 0.14) \times 10^{-6}$ , where the uncertainties are statistical, systematic, and luminosity. We have combined the latter two in quadrature. <sup>3</sup>SIRUNYAN 18BT report the  $Z \rightarrow 4\ell$  branching fraction =  $(4.83^{+0.23}_{-0.22}^{+0.32}_{-0.29}^{+0.32} \pm 0.08 \pm 0.08)$ 

<sup>&</sup>lt;sup>3</sup> SIRUNYAN 18BT report the  $Z \rightarrow 4\ell$  branching fraction =  $(4.83^{+0.23}_{-0.22}^{+0.32}^{+0.32}_{-0.29}^{\pm0.08}^{\pm0.12}) \times 10^{-6}$ , where the uncertainties are statistical, systematic, due to theory, and luminosity. The last three have been added in quadrature to obtain the total systematic error.

 $<sup>^{4}</sup>$  KHACHATRYAN 16CC reports  $(4.9 ^{+0.8}_{-0.7} ^{+0.8}_{-0.2} ^{+0.1}_{-0.1}) \times 10^{-6}$  value, where the uncertainties are statistical, systematic, theory, and due to luminosity. We have combined uncertainties in quadrature.

 $<sup>^{5}</sup>$  CHATRCHYAN 12BN reports  $(4.2^{+0.9}_{-0.8}\pm0.2)\times10^{-6}$  value. Their result (both central value and uncertainties) is scaled up by 10% to account for the different phase-space definition used here (see RAINBOLT 19).

$\Gamma(\text{hadrons})/\Gamma(e^+e^-)$					$\Gamma_8/\Gamma_1$
VALUE	<b>EVTS</b>	DOCUMENT ID		TECN	COMMENT
20.804± 0.050 OUR FIT					
$20.902 \pm \ 0.084$	137.0k	<sup>1</sup> ABBIENDI	01A	OPAL	E <sup>ee</sup> <sub>cm</sub> = 88–94 GeV
$20.88 \pm 0.12$	117.8k	ABREU	00F	DLPH	E <sup>ee</sup> <sub>cm</sub> = 88–94 GeV
$20.816 \pm \ 0.089$	124.4k	ACCIARRI	<b>00</b> C	L3	E <sup>ee</sup> <sub>cm</sub> = 88–94 GeV
$20.677 \pm 0.075$		<sup>2</sup> BARATE	00C	ALEP	E <sup>ee</sup> <sub>cm</sub> = 88–94 GeV
• • • We do not use the fo	ollowing da	ta for averages, fi	ts, lim	its, etc.	• • •
$27.0  {+11.7} \\ {-8.8}$	12	<sup>3</sup> ABRAMS	<b>89</b> D	MRK2	Eee = 89–93 GeV

 $<sup>^{1}</sup>$  ABBIENDI 01A error includes approximately 0.067 due to statistics, 0.040 due to event selection systematics, 0.027 due to the theoretical uncertainty in t-channel prediction, and 0.014 due to LEP energy uncertainty.

#### $\Gamma(\text{hadrons})/\Gamma(\mu^+\mu^-)$

 $\Gamma_8/\Gamma_2$ 

OUR FIT is obtained using the fit procedure and correlations as determined by the LEP Electroweak Working Group (see the note "The Z boson" and ref. LEP-SLC 06).

VALUE	<u>EVTS</u>	DOCUMENT ID		TECN	COMMENT			
20.785 ± 0.033 OUR FIT								
$20.811 \pm 0.058$	182.8k	$^{ m 1}$ ABBIENDI	01A	OPAL	$E_{\mathrm{cm}}^{ee} = 88-94 \; \mathrm{GeV}$			
$20.65 \pm 0.08$	157.6k	ABREU	00F	DLPH	$E_{\mathrm{cm}}^{ee} = 88-94 \; \mathrm{GeV}$			
$20.861 \pm 0.097$	113.4k	ACCIARRI	<b>00</b> C	L3	$E_{\mathrm{cm}}^{ee} = 88-94 \; \mathrm{GeV}$			
$20.799 \pm 0.056$		<sup>2</sup> BARATE	<b>00</b> C	ALEP	$E_{\mathrm{cm}}^{ee} = 88-94 \; \mathrm{GeV}$			
• • • We do not use the following data for averages, fits, limits, etc. • •								
$18.9  {}^{+7.1}_{-5.3}$	13	<sup>3</sup> ABRAMS	<b>89</b> D	MRK2	<i>E</i> <sup>ee</sup> <sub>cm</sub> = 89−93 GeV			

<sup>&</sup>lt;sup>1</sup>ABBIENDI 01A error includes approximately 0.050 due to statistics and 0.027 due to event selection systematics.

#### $\Gamma(\text{hadrons})/\Gamma(\tau^+\tau^-)$

 $\Gamma_8/\Gamma_3$ 

Created: 12/4/2023 14:09

OUR FIT is obtained using the fit procedure and correlations as determined by the LEP Electroweak Working Group (see the note "The Z boson" and ref. LEP-SLC 06).

<u>VALUE</u>	<u>EVTS</u>	DOCUMENT ID		TECN	COMMENT
20.764 ± 0.045 OUR FIT					
$20.832\!\pm\!0.091$	151.5k	$^{ m 1}$ ABBIENDI	<b>01</b> A	OPAL	<i>E</i> <sup>ee</sup> <sub>cm</sub> = 88−94 GeV
$20.84 \pm 0.13$	104.0k	ABREU	00F	DLPH	$E_{\mathrm{cm}}^{\mathit{ee}} = 88 – 94 \; \mathrm{GeV}$
$20.792 \pm 0.133$	103.0k	ACCIARRI	<b>00</b> C	L3	$E_{\mathrm{cm}}^{\mathit{ee}} = 88 – 94 \; \mathrm{GeV}$
$20.707 \pm 0.062$		<sup>2</sup> BARATE	<b>00</b> C	ALEP	$E_{\mathrm{cm}}^{\mathit{ee}} = 88 – 94 \; \mathrm{GeV}$

 $<sup>^2</sup>$  BARATE 00C error includes approximately 0.062 due to statistics, 0.033 due to experimental systematics, and 0.026 due to the theoretical uncertainty in t-channel prediction.

<sup>&</sup>lt;sup>3</sup> ABRAMS 89D have included both statistical and systematic uncertainties in their quoted

<sup>&</sup>lt;sup>2</sup>BARATE 00C error includes approximately 0.053 due to statistics and 0.021 due to experimental systematics.

<sup>&</sup>lt;sup>3</sup> ABRAMS 89D have included both statistical and systematic uncertainties in their quoted errors.

• • • We do not use the following data for averages, fits, limits, etc. • • •

15.2 
$$^{+4.8}_{-3.9}$$
 21 3 ABRAMS 89D MRK2  $E_{cm}^{ee} = 89-93 \text{ GeV}$ 

 $\Gamma_8/\Gamma_4$ 

 $\Gamma(\text{hadrons})/\Gamma(\ell^+\ell^-)$   $\ell$  indicates each type of lepton (e,  $\mu$ , and  $\tau$ ), not sum over them.

Our fit result is obtained requiring lepton universality.

				,	
VALUE	<b>EVTS</b>	DOCUMENT ID		TECN	COMMENT
20.767±0.025 OUR	FIT				
$20.823 \!\pm\! 0.044$	471.3k	<sup>1</sup> ABBIENDI	<b>01</b> A	OPAL	E <sup>ee</sup> <sub>cm</sub> = 88–94 GeV
$20.730 \pm 0.060$	379.4k	ABREU	00F	DLPH	E <sup>ee</sup> <sub>cm</sub> = 88–94 GeV
$20.810 \pm 0.060$	340.8k	ACCIARRI	<b>00</b> C	L3	E <sup>ee</sup> <sub>cm</sub> = 88–94 GeV
$20.725 \pm 0.039$	500k	<sup>2</sup> BARATE	<b>00</b> C	ALEP	E <sup>ee</sup> <sub>cm</sub> = 88–94 GeV
● ● We do not use	the follow	ing data for avera	ges, fi	ts, limits	s, etc. • • •
$18.9  {+3.6} \\ {-3.2}$	46	ABRAMS	<b>89</b> B	MRK2	E <sup>ee</sup> <sub>cm</sub> = 89–93 GeV

 $<sup>^{</sup>m 1}$  ABBIENDI 01A error includes approximately 0.034 due to statistics and 0.027 due to event selection systematics.

#### $\Gamma((u\overline{u}+c\overline{c})/2)/\Gamma(hadrons)$

Created: 12/4/2023 14:09

This quantity is the branching ratio of  $Z \to$  "up-type" quarks to  $Z \to$  hadrons. Except ACKERSTAFF 97T the values of  $Z \rightarrow$  "up-type" and  $Z \rightarrow$  "down-type" branchings are extracted from measurements of  $\Gamma(\text{hadrons})$ , and  $\Gamma(Z \to \gamma + \text{jets})$  where  $\gamma$  is a highenergy (>5 or 7 GeV) isolated photon. As the experiments use different procedures and slightly different values of  $M_{Z}$ ,  $\Gamma(\text{hadrons})$  and  $\alpha_{S}$  in their extraction procedures, our average has to be taken with caution.

<u>VALUE</u>	DOCUMENT ID		TECN	COMMENT
$0.166\pm0.009$ OUR AVERAGE				
$0.172^{igoplus 0.011}_{-0.010}$	<sup>1</sup> ABBIENDI	04E	OPAL	$E_{cm}^{\mathit{ee}} = 91.2 \; GeV$
$0.160 \pm 0.019 \pm 0.019$	<sup>2</sup> ACKERSTAFF	97T	OPAL	Eee = 88-94 GeV
$0.137 ^{+ 0.038}_{- 0.054}$	<sup>3</sup> ABREU	95X	DLPH	<i>E</i> <sup>ee</sup> <sub>cm</sub> = 88−94 GeV
$0.137 \pm 0.033$	<sup>4</sup> ADRIANI	93	L3	$E_{cm}^{ee} = 91.2 \; GeV$

 $<sup>^1\,\</sup>text{ABBIENDI}$  04E select photons with energy >7 GeV and use  $\Gamma(\text{hadrons})=1744.4\pm2.0$ MeV and  $\alpha_s = 0.1172 \pm 0.002$  to obtain  $\Gamma_u = 300 {+} \frac{19}{18}$  MeV.

 $<sup>^{</sup>m 1}$  ABBIENDI 01A error includes approximately 0.055 due to statistics and 0.071 due to event selection systematics.

<sup>&</sup>lt;sup>2</sup>BARATE 00C error includes approximately 0.054 due to statistics and 0.033 due to experimental systematics.

 $<sup>^3</sup>$  ABRAMS 89D have included both statistical and systematic uncertainties in their quoted errors.

 $<sup>^2\,\</sup>mathrm{BARATE}$  00C error includes approximately 0.033 due to statistics, 0.020 due to experimental systematics, and 0.005 due to the theoretical uncertainty in t-channel prediction.

<sup>&</sup>lt;sup>2</sup> ACKERSTAFF 97T measure  $\Gamma_{u\overline{u}}/(\Gamma_{d\overline{d}}+\Gamma_{u\overline{u}}+\Gamma_{s\overline{s}})=0.258\pm0.031\pm0.032$ . To obtain this branching ratio authors use  $R_c+R_b=0.380\pm0.010$ . This measurement is fully negatively correlated with the measurement of  $\Gamma_{d\overline{d},s\overline{s}}/(\Gamma_{d\overline{d}}+\Gamma_{u\overline{u}}+\Gamma_{s\overline{s}})$  given in the

<sup>3</sup> ABREU 95x use  $M_Z=91.187\pm0.009$  GeV,  $\Gamma({\rm hadrons})=1725\pm12$  MeV and  $\alpha_s=0.123\pm0.005$ . To obtain this branching ratio we divide their value of  $C_{2/3}=0.91^{+0.25}_{-0.36}$ by their value of  $(3C_{1/3} + 2C_{2/3}) = 6.66 \pm 0.05$ .

<sup>4</sup> ADRIANI 93 use  $M_Z=91.181\pm0.022$  GeV, Γ(hadrons) = 1742 ± 19 MeV and  $\alpha_s=0.125\pm0.009$ . To obtain this branching ratio we divide their value of  $C_{2/3}=0.92\pm0.22$  by their value of  $(3C_{1/3}+2C_{2/3})=6.720\pm0.076$ .

#### $\Gamma((d\overline{d}+s\overline{s}+b\overline{b})/3)/\Gamma(hadrons)$

 $\Gamma_{10}/\Gamma_{8}$ 

This quantity is the branching ratio of  $Z \to$  "down-type" quarks to  $Z \to$  hadrons. Except ACKERSTAFF 97T the values of  $Z \to$  "up-type" and  $Z \to$  "down-type" branchings are extracted from measurements of  $\Gamma(\text{hadrons})$ , and  $\Gamma(Z \to \gamma + \text{jets})$  where  $\gamma$  is a high-energy (>5 or 7 GeV) isolated photon. As the experiments use different procedures and slightly different values of  $M_Z$ ,  $\Gamma(\text{hadrons})$  and  $\alpha_S$  in their extraction procedures, our average has to be taken with caution.

VALUE	DOCUMENT ID		TECN	COMMENT
0.223±0.006 OUR AVERAGE				
$0.218 \pm 0.007$	<sup>1</sup> ABBIENDI	04E	OPAL	$E_{cm}^{ee} = 91.2 \; GeV$
$0.230 \pm 0.010 \pm 0.010$	<sup>2</sup> ACKERSTAFF	97T	OPAL	<i>E</i> <sup>ee</sup> <sub>cm</sub> = 88−94 GeV
$0.243^{igoplus 0.036}_{igoplus 0.026}$	<sup>3</sup> ABREU	95x	DLPH	E <sup>ee</sup> <sub>cm</sub> = 88–94 GeV
$0.243 \pm 0.022$	<sup>4</sup> ADRIANI	93	L3	$E_{\rm cm}^{\it ee}=91.2~{\rm GeV}$

 $<sup>^1</sup>$  ABBIENDI 04E select photons with energy > 7 GeV and use  $\Gamma({\rm hadrons})=1744.4\pm2.0$  MeV and  $\alpha_{\it S}=0.1172\pm0.002$  to obtain  $\Gamma_{\it d}=381\pm12$  MeV.

#### $R_c = \Gamma(c\overline{c})/\Gamma(\text{hadrons})$

 $\Gamma_{11}/\Gamma_{8}$ 

Created: 12/4/2023 14:09

OUR FIT is obtained by a simultaneous fit to several c- and b-quark measurements as explained in the note "The Z boson" and ref. LEP-SLC 06.

The Standard Model predicts  $R_c=0.1723$  for  $m_t=174.3$  GeV and  $M_H=150$  GeV.

VALUE	DOCUMENT ID		TECN	COMMENT
$0.1721\pm0.0030$ OUR FIT				
$0.1744 \pm 0.0031 \pm 0.0021$	<sup>1</sup> ABE	05F	SLD	<i>E</i> <sup>ee</sup> <sub>cm</sub> =91.28 GeV
$0.1665 \pm 0.0051 \pm 0.0081$	<sup>2</sup> ABREU			E <sup>ee</sup> <sub>cm</sub> = 88–94 GeV
$0.1698 \pm 0.0069$	<sup>3</sup> BARATE	<b>00</b> B	ALEP	E <sup>ee</sup> <sub>cm</sub> = 88–94 GeV
$0.180\ \pm0.011\ \pm0.013$	<sup>4</sup> ACKERSTAFF	98E	OPAL	E <sup>ee</sup> <sub>cm</sub> = 88–94 GeV
$0.167\ \pm0.011\ \pm0.012$	<sup>5</sup> ALEXANDER	<b>96</b> R	OPAL	E <sup>ee</sup> <sub>cm</sub> = 88–94 GeV
• • • We do not use the fo	ollowing data for a	verage	es, fits, I	imits, etc. • • •
$0.1623\!\pm\!0.0085\!\pm\!0.0209$	<sup>6</sup> ABREU	<b>95</b> D	DLPH	E <sup>ee</sup> <sub>cm</sub> = 88–94 GeV

<sup>&</sup>lt;sup>1</sup> ABE 05F use hadronic Z decays collected during 1996–98 to obtain an enriched sample of  $c\overline{c}$  events using a double tag method. The single c-tag is obtained with a neural network trained to perform flavor discrimination using as input several signatures (corrected secondary vertex mass, vertex decay length, multiplicity and total momentum of

 $<sup>^2</sup>$  ACKERSTAFF 97T measure  $\Gamma_{d\overline{d},s\overline{s}}/(\Gamma_{d\overline{d}}+\Gamma_{u\overline{u}}+\Gamma_{s\overline{s}})=0.371\pm0.016\pm0.016.$  To obtain this branching ratio authors use  $R_c+R_b=0.380\pm0.010.$  This measurement is fully negatively correlated with the measurement of  $\Gamma_{u\overline{u}}/(\Gamma_{d\overline{d}}+\Gamma_{u\overline{u}}+\Gamma_{s\overline{s}})$  presented in the previous data block.

 $<sup>^3</sup>$  ABREU 95x use  $M_Z=91.187\pm0.009$  GeV,  $\Gamma({\rm hadrons})=1725\pm12$  MeV and  $\alpha_s=0.123\pm0.005$ . To obtain this branching ratio we divide their value of  $C_{1/3}=1.62^{+0.24}_{-0.17}$  by their value of  $(3C_{1/3}+2C_{2/3})=6.66\pm0.05$ .

<sup>&</sup>lt;sup>4</sup> ADRIANI 93 use  $M_Z=91.181\pm0.022$  GeV, Γ(hadrons) = 1742 ± 19 MeV and  $\alpha_s=0.125\pm0.009$ . To obtain this branching ratio we divide their value of  $C_{1/3}=1.63\pm0.15$  by their value of  $(3C_{1/3}+2C_{2/3})=6.720\pm0.076$ .

- the hemisphere). A multitag approach is used, defining 4 regions of the output value of the neural network and  $R_c$  is extracted from a simultaneous fit to the count rates of the 4 different tags. The quoted systematic error includes an uncertainty of  $\pm 0.0006$  due to the uncertainty on  $R_h$ .
- $^2$  ABREU 00 obtain this result properly combining the measurement from the  $D^{*+}$  production rate ( $R_c = 0.1610 \pm 0.0104 \pm 0.0077 \pm 0.0043$  (BR)) with that from the overall charm counting ( $R_c = 0.1692 \pm 0.0047 \pm 0.0063 \pm 0.0074$  (BR)) in  $c\,\overline{c}$  events. The systematic error includes an uncertainty of  $\pm 0.0054$  due to the uncertainty on the charmed hadron branching fractions.
- <sup>3</sup>BARATE 00B use exclusive decay modes to independently determine the quantities  $R_c \times \mathrm{f}(c \to \mathrm{X}), \ \mathrm{X} = D^0, \ D^+, \ D_s^+, \ \mathrm{and} \ \Lambda_c.$  Estimating  $R_c \times \mathrm{f}(c \to \Xi_c / \Omega_c) = 0.0034$ , they simply sum over all the charm decays to obtain  $R_c = 0.1738 \pm 0.0047 \pm 0.0088 \pm 0.0075 (\mathrm{BR})$ . This is combined with all previous ALEPH measurements (BARATE 98T and BUSKULIC 94G,  $R_c = 0.1681 \pm 0.0054 \pm 0.0062$ ) to obtain the quoted value.
- <sup>4</sup> ACKERSTAFF 98E use an inclusive/exclusive double tag. In one jet  $D^{*\pm}$  mesons are exclusively reconstructed in several decay channels and in the opposite jet a slow pion (opposite charge inclusive  $D^{*\pm}$ ) tag is used. The b content of this sample is measured by the simultaneous detection of a lepton in one jet and an inclusively reconstructed  $D^{*\pm}$  meson in the opposite jet. The systematic error includes an uncertainty of  $\pm 0.006$  due to the external branching ratios.
- <sup>5</sup> ALEXANDER 96R obtain this value via direct charm counting, summing the partial contributions from  $D^0$ ,  $D^+$ ,  $D_s^+$ , and  $\Lambda_c^+$ , and assuming that strange-charmed baryons account for the 15% of the  $\Lambda_c^+$  production. An uncertainty of  $\pm 0.005$  due to the uncertainties in the charm hadron branching ratios is included in the overall systematics.
- <sup>6</sup> ABREU 95D perform a maximum likelihood fit to the combined p and  $p_T$  distributions of single and dilepton samples. The second error includes an uncertainty of  $\pm 0.0124$  due to models and branching ratios.

#### $R_b = \Gamma(b\overline{b})/\Gamma(\text{hadrons})$

 $\Gamma_{12}/\Gamma_{8}$ 

Created: 12/4/2023 14:09

OUR FIT is obtained by a simultaneous fit to several c- and b-quark measurements as explained in the note "The Z boson" and ref. LEP-SLC 06.

The Standard Model predicts  $R_b$ =0.21581 for  $m_t$ =174.3 GeV and  $M_H$ =150 GeV.

VALUE	DOCUMENT ID		TECN	COMMENT
$0.21629 \pm 0.00066$ OUR FIT				
$0.21594 \pm 0.00094 \pm 0.00075$	$^{ m 1}$ ABE	05F	SLD	E <sup>ee</sup> <sub>cm</sub> =91.28 GeV
$0.2174\ \pm0.0015\ \pm0.0028$	<sup>2</sup> ACCIARRI	00	L3	E <sup>ee</sup> <sub>cm</sub> = 89–93 GeV
$0.2178 \pm 0.0011 \pm 0.0013$	<sup>3</sup> ABBIENDI	<b>99</b> B	OPAL	E <sup>ee</sup> <sub>cm</sub> = 88–94 GeV
$0.21634 \pm 0.00067 \pm 0.00060$	<sup>4</sup> ABREU	<b>99</b> B	DLPH	E <sup>ee</sup> <sub>cm</sub> = 88–94 GeV
$0.2159 \ \pm 0.0009 \ \pm 0.0011$	<sup>5</sup> BARATE	97F	ALEP	E <sup>ee</sup> <sub>cm</sub> = 88–94 GeV
• • • We do not use the follow	ing data for averag	ges, fit	s, limits,	etc. • • •
$0.2145\ \pm0.0089\ \pm0.0067$	<sup>6</sup> ABREU	<b>95</b> D	DLPH	E <sup>ee</sup> <sub>cm</sub> = 88–94 GeV
$0.219 \pm 0.006 \pm 0.005$	<sup>7</sup> BUSKULIC	94G	ALEP	<i>E</i> <sup>ee</sup> <sub>cm</sub> = 88−94 GeV
$0.251 \pm 0.049 \pm 0.030$	<sup>8</sup> JACOBSEN	91	MRK2	E <sup>ee</sup> <sub>cm</sub> = 91 GeV

 $<sup>^1</sup>$  ABE 05F use hadronic Z decays collected during 1996–98 to obtain an enriched sample of  $b\overline{b}$  events using a double tag method. The single b–tag is obtained with a neural network trained to perform flavor discrimination using as input several signatures (corrected secondary vertex mass, vertex decay length, multiplicity and total momentum of the hemisphere; the key tag is obtained requiring the secondary vertex corrected mass to be above the  $D{\rm -meson}$  mass). ABE 05F obtain  $R_b=0.21604\pm0.00098\pm0.00074$  where the systematic error includes an uncertainty of  $\pm0.00012$  due to the uncertainty on

- $R_c$ . The value reported here is obtained properly combining with ABE 98D. The quoted systematic error includes an uncertainty of  $\pm 0.00012$  due to the uncertainty on  $R_c$ .
- <sup>2</sup> ACCIARRI 00 obtain this result using a double-tagging technique, with a high  $p_T$  lepton tag and an impact parameter tag in opposite hemispheres.
- <sup>3</sup> ABBIENDI 99B tag  $Z \rightarrow b\overline{b}$  decays using leptons and/or separated decay vertices. The b-tagging efficiency is measured directly from the data using a double-tagging technique.
- <sup>4</sup> ABREU 99B obtain this result combining in a multivariate analysis several tagging methods (impact parameter and secondary vertex reconstruction, complemented by event shape variables). For  $R_c$  different from its Standard Model value of 0.172,  $R_b$  varies as  $-0.024 \times (R_c 0.172)$ .
- <sup>5</sup> BARATE 97F combine the lifetime-mass hemisphere tag (BARATE 97E) with event shape information and lepton tag to identify  $Z \rightarrow b\overline{b}$  candidates. They further use c- and  $u\,d\,s$ -selection tags to identify the background. For  $R_c$  different from its Standard Model value of 0.172,  $R_b$  varies as  $-0.019 \times (R_c 0.172)$ .
- <sup>6</sup> ABREU 95D perform a maximum likelihood fit to the combined p and  $p_T$  distributions of single and dilepton samples. The second error includes an uncertainty of  $\pm 0.0023$  due to models and branching ratios.
- <sup>7</sup> BUSKULIC 94G perform a simultaneous fit to the p and  $p_T$  spectra of both single and dilepton events.
- <sup>8</sup> JACOBSEN 91 tagged  $b\overline{b}$  events by requiring coincidence of  $\geq$  3 tracks with significant impact parameters using vertex detector. Systematic error includes lifetime and decay uncertainties ( $\pm 0.014$ ).

#### $\Gamma(b\overline{b}b\overline{b})/\Gamma(hadrons)$

 $\Gamma_{13}/\Gamma_{8}$ 

VALUE (units $10^{-4}$ )	DOCUMENT ID		TECN	COMMENT
5.2±1.9 OUR AVERAGE				
$3.6 \pm 1.7 \pm 2.7$	<sup>1</sup> ABBIENDI	<b>01</b> G	OPAL	E <sup>ee</sup> <sub>cm</sub> = 88–94 GeV
$6.0\pm1.9\pm1.4$	<sup>2</sup> ABREU	<b>99</b> U	DLPH	$E_{cm}^{ee} = 88-94 \text{ GeV}$

- <sup>1</sup> ABBIENDI 01G use a sample of four-jet events from hadronic Z decays. To enhance the  $b\overline{b}b\overline{b}$  signal, at least three of the four jets are required to have a significantly detached secondary vertex.
- <sup>2</sup> ABREU 990 force hadronic Z decays into 3 jets to use all the available phase space and require a b tag for every jet. This decay mode includes primary and secondary 4b production, e.g, from gluon splitting to  $b\overline{b}$ .

#### $\Gamma(ggg)/\Gamma(hadrons)$

 $\Gamma_{14}/\Gamma_{8}$ 

<u>VALUE</u>	CL%	DOCUMENT ID		TECN	COMMENT
$< 1.6 \times 10^{-2}$	95	<sup>1</sup> ABREU	96s	DLPH	$E_{cm}^{ee} = 88-94 \text{ GeV}$

<sup>&</sup>lt;sup>1</sup> This branching ratio is slightly dependent on the jet-finder algorithm. The value we quote is obtained using the JADE algorithm, while using the DURHAM algorithm ABREU 96S obtain an upper limit of  $1.5 \times 10^{-2}$ .

$\Gamma(\pi^0\gamma)/\Gamma_{ m total}$					Γ <sub>15</sub> /Γ
VALUE	CL%	DOCUMENT ID		TECN	COMMENT
$< 2.01 \times 10^{-5}$	95	AALTONEN	14E	CDF	$E_{cm}^{oldsymbol{p}\overline{oldsymbol{p}}}=1.96\;TeV$
$< 5.2 \times 10^{-5}$	95	<sup>1</sup> ACCIARRI	<b>95</b> G	L3	E <sup>ee</sup> <sub>cm</sub> = 88–94 GeV
$< 5.5 \times 10^{-5}$	95	ABREU	<b>94</b> B	DLPH	E <sup>ee</sup> <sub>cm</sub> = 88–94 GeV
$< 2.1 \times 10^{-4}$	95	DECAMP	92	ALEP	E <sup>ee</sup> <sub>cm</sub> = 88–94 GeV
$< 1.4 \times 10^{-4}$	95	AKRAWY	91F	OPAL	$E_{cm}^{ee} = 88-94 \text{ GeV}$

<sup>&</sup>lt;sup>1</sup> This limit is for both decay modes  $Z \to \pi^0 \gamma/\gamma \gamma$  which are indistinguishable in ACCIA-RRI 956

$\Gamma(\eta\gamma)/\Gamma_{total}$					Γ <sub>16</sub> /Γ
VALUE	CL%	DOCUMENT ID		TECN	COMMENT
$< 7.6 \times 10^{-5}$	95	ACCIARRI	<b>95</b> G	L3	E <sup>ee</sup> <sub>cm</sub> = 88–94 GeV
$< 8.0 \times 10^{-5}$	95	ABREU	<b>94</b> B	DLPH	<i>E</i> <sup>ee</sup> <sub>cm</sub> = 88−94 GeV
$< 5.1 \times 10^{-5}$	95	DECAMP	92	ALEP	E <sup>ee</sup> <sub>cm</sub> = 88–94 GeV
$< 2.0 \times 10^{-4}$	95	AKRAWY	91F	OPAL	<i>E</i> <sup>ee</sup> <sub>cm</sub> = 88−94 GeV
$\Gamma( ho^0\gamma)/\Gamma_{ m total}$					Γ <sub>17</sub> /Γ
VALUE	CL% EVTS	DOCUMENT ID		TECN	COMMENT
$<2.5 \times 10^{-5}$	95 12.5k	<sup>1</sup> AABOUD	<b>18</b> AU	ATLS	$E_{cm}^{pp} = 13 \; TeV$

 $<sup>^1</sup>$  AABOUD 18AU search for the  $Z\to\rho\gamma$  decay mode where the  $\rho$  is identified through its decay  $\rho\to\pi^+\pi^-.$  In the data corresponding to 32.3 fb $^{-1}$ , 12,583 events are selected for 635 < m( $\pi^+\pi^-$ ) < 915 MeV.

$\Gamma(\omega\gamma)/\Gamma_{ m total}$							$\Gamma_{18}/\Gamma$
VALUE		CL%	DOCUMENT ID		TECN	COMMENT	
$<6.5 \times 10^{-4}$		95	ABREU	<b>94</b> B	DLPH	$E_{\rm cm}^{ee} = 88-94  {\rm G}$	eV
$\Gamma(\eta'(958)\gamma)/[$	- total						Γ <sub>19</sub> /Γ
VALUE		CL%	DOCUMENT ID	_	TECN	COMMENT	
$<4.2 \times 10^{-5}$		95	DECAMP	92	ALEP	$E_{\rm cm}^{ee} = 88-94  {\rm G}$	eV
$\Gamma(\phi\gamma)/\Gamma_{total}$							Γ <sub>20</sub> /Γ
VALUE	CL%	<b>EVTS</b>	DOCUMENT ID		TECN	COMMENT	
<9 × 10 <sup>-7</sup>	95	3.3k	<sup>1</sup> AABOUD	18AU	ATLS	$E_{cm}^{pp} = 13 \; TeV$	
● ● We do not	use the	e follow	ing data for average	es, fits,	limits,	etc. • • •	
$< 8.3 \times 10^{-6}$	95	1.0k	<sup>2</sup> AABOUD	16K	ATLS	$E_{cm}^{pp} = 13 \; TeV$	
1 AAROUD 18	All sear	ch for tl	$7 \rightarrow \phi \gamma  decay  r$	node w	hara tha	d is identified the	ough its

 $<sup>^1</sup>$  AABOUD 18AU search for the  $Z\to\phi\gamma$  decay mode where the  $\phi$  is identified through its decay  $\phi\to K^+K^-$ . In the data corresponding to 32.3 fb $^{-1}$ , 3,364 events are selected for 1012 < m( $K^+K^-$ ) < 1028 MeV.

 $\Gamma(\gamma\gamma)/\Gamma_{ ext{total}}$  This decay would violate the Landau-Yang theorem.

VALUE	CL%	DOCUMENT ID		TECN	COMMENT
$< 1.46 \times 10^{-5}$	95	AALTONEN	14E	CDF	$E_{cm}^{p\overline{p}} = 1.96 \; TeV$
$< 5.2 \times 10^{-5}$	95	<sup>1</sup> ACCIARRI	<b>95</b> G	L3	E <sup>ee</sup> <sub>cm</sub> = 88–94 GeV
$< 5.5 \times 10^{-5}$	95	ABREU	<b>94</b> B	DLPH	E <sup>ee</sup> <sub>cm</sub> = 88–94 GeV
$< 1.4 \times 10^{-4}$	95	AKRAWY	91F	OPAL	E <sup>ee</sup> <sub>cm</sub> = 88–94 GeV

 $<sup>^1</sup>$  This limit is for both decay modes Z  $\to~\pi^0\,\gamma/\gamma\,\gamma$  which are indistinguishable in ACCIARRI 95G.

$\Gamma(\pi^0\pi^0)/\Gamma_{ m total}$					Γ <sub>22</sub> /Γ
VALUE	CL%	DOCUMENT ID		TECN	COMMENT
$<1.52 \times 10^{-5}$	95	AALTONEN	14E	CDF	$E_{cm}^{oldsymbol{p}\overline{oldsymbol{p}}}=1.96\;TeV$
https://pdg.lbl.gov		Page 14		Crea	ted: 12/4/2023 14:09

<sup>&</sup>lt;sup>2</sup> AABOUD 16K search for the  $Z \to \phi \gamma$  decay mode where the  $\phi$  is identified through its decay into  $K^+K^-$ . In the data corresponding to a total luminosity of 2.7 fb<sup>-1</sup>, 1065 events are selected and their  $K^+K^-\gamma$  invariant mass spectrum is analyzed.

$\Gamma(\gamma\gamma\gamma)/\Gamma_{total}$					Γ <sub>23</sub> /Γ
VALUE	CL%	DOCUMENT ID		TECN	COMMENT
$< 2.2 \times 10^{-6}$	95	AAD	16L	ATLS	$E_{cm}^{pp} = 8 \; TeV$
• • • We do not use	the followi	ng data for averages	s, fits,	limits, e	etc. • • •
$< 1.0 \times 10^{-5}$	95	<sup>1</sup> ACCIARRI	<b>95</b> C	L3	E <sup>ee</sup> <sub>cm</sub> = 88–94 GeV
$< 1.7 \times 10^{-5}$	95	<sup>1</sup> ABREU	<b>94</b> B	DLPH	E <sup>ee</sup> <sub>cm</sub> = 88–94 GeV
$< 6.6 \times 10^{-5}$	95	AKRAWY	91F	OPAL	E <sup>ee</sup> <sub>cm</sub> = 88–94 GeV
1					

<sup>&</sup>lt;sup>1</sup> Limit derived in the context of composite Z model.

 $\Gamma_{24}/\Gamma$ 

 $\Gamma(\pi^{\pm}W^{\mp})/\Gamma_{\text{total}}$ The value is for the sum of the charge states indicated.

VALUE	CL%	DOCUMENT ID		TECN	COMMENT
$< 7 \times 10^{-5}$	95	DECAMP	92	ALEP	Eee = 88–94 GeV

 $\Gamma_{25}/\Gamma$ 

 $\Gamma(\rho^{\pm}W^{\mp})/\Gamma_{\text{total}}$ The value is for the sum of the charge states indicated.

VALUE	CL%	DOCUMENT ID		TECN	COMMENT
$< 8.3 \times 10^{-5}$	95	DECAMP	92	ALEP	$E_{\rm cm}^{\it ee} = 88 - 94 \; {\rm GeV}$

#### $\Gamma(J/\psi(1S)X)/\Gamma_{\text{total}}$

 $\Gamma_{26}/\Gamma$ 

VALUE (units  $10^{-3}$ ) EVTS

**3.51** $^{+0.23}_{-0.25}$  **OUR AVERAGE** Error includes scale factor of 1.1.

$3.21 \pm 0.21 {+0.19 \atop -0.28}$	553	<sup>1</sup> ACCIARRI	99F	L3	E <sup>ee</sup> <sub>cm</sub> = 88–94 GeV
$3.9 \pm 0.2 \pm 0.3$	511	<sup>2</sup> ALEXANDER	<b>96</b> B	OPAL	E <sup>ee</sup> <sub>cm</sub> = 88–94 GeV
$3.73\pm0.39\pm0.36$	153	<sup>3</sup> ABREU	94P	DLPH	$E_{cm}^{ee} = 88-94 \text{ GeV}$

 $<sup>^1</sup>$  ACCIARRI 99F combine  $\mu^+\mu^-$  and  $e^+e^-J/\psi(1S)$  decay channels. The branching ratio for prompt  $J/\psi(1S)$  production is measured to be  $(2.1\pm0.6\pm0.4^{+0.4}_{-0.2}(\text{theor.}))\times10^{-4}$ .

#### $\Gamma(J/\psi(1S)\gamma)/\Gamma_{\text{total}}$

 $\Gamma_{27}/\Gamma$ 

Created: 12/4/2023 14:09

VALUE	CL%	DOCUMENT ID		TECN	COMMENT
$<1.4 \times 10^{-6}$	95	<sup>1</sup> SIRUNYAN	<b>19</b> AJ	CMS	$E_{cm}^{pp} = 13 \; TeV$

• • • We do not use the following data for averages, fits, limits, etc. • • •

$$<2.3 \times 10^{-6}$$
 95 2 AABOUD 18BL ATLS  $E_{\rm cm}^{pp}=13~{\rm TeV}$   $<2.6 \times 10^{-6}$  95 3 AAD 15I ATLS  $E_{\rm cm}^{pp}=8~{\rm TeV}$ 

 $<sup>^2</sup>$  ALEXANDER 96B identify  $J/\psi(1S)$  from the decays into lepton pairs. (4.8  $\pm$  2.4)% of this branching ratio is due to prompt  $J/\psi(1S)$  production (ALEXANDER 96N).

<sup>&</sup>lt;sup>3</sup> Combining  $\mu^+\mu^-$  and  $e^+e^-$  channels and taking into account the common systematic errors.  $(7.7^{+6.3}_{-5.4})\%$  of this branching ratio is due to prompt  $J/\psi(1S)$  production.

<sup>&</sup>lt;sup>1</sup> SIRUNYAN 19AJ study  $Z \to J/\psi \gamma$  with  $J/\psi \to \mu^+ \mu^-$ . Candidate events are selected by requiring a pair of oppositely charged muons and a well isolated photon. The leading (subleading) muon is require to have a transverse momentum larger than 20 GeV (4 GeV), while the photon must have a transverse energy larger than 33 GeV. Requiring the invariant mass of the  $\mu\mu$  ( $\mu\mu\gamma$ ) system in the range 3.0 to 3.2 (81 to 101) GeV, selects 183 data events which is consistent with the expected background. The 95% C.L. limit on the Z branching fraction is obtained assuming the  $J/\psi$  to be unpolarized.

 $^2$  AABOUD 18BL study  $Z\to J/\psi\gamma$  in 13 TeV pp interactions. Two triggers were used: isolated photon of  $p_T>35(25)$  GeV and a muon with  $p_T>18(24)$  GeV. The  $J/\psi$  is detected via its dimuon decay and it is required that the azimuthal angle between the photon and the  $J/\psi$  in the plane transverse to the beam direction is  $>\pi/2$ . The number of observed/expected background events is  $92/89\pm6$  in the dimuon mass range 2.9--3.3 GeV leading to the quoted 95% C.L. limit.

<sup>3</sup> AAD 15I use events with the highest  $p_T$  muon in the pair required to have  $p_T > 20$  GeV, the dimuon mass required to be within 0.2 GeV of the  $J/\psi(1S)$  mass and it's transverse momentum required to be > 36 GeV. The photon is also required to have it's  $p_T > 36$  GeV.

 $\Gamma(\psi(2S)X)/\Gamma_{\text{total}}$ 

 $\Gamma_{28}/\Gamma$ 

VALUE (units $10^{-3}$ )	EVTS	DOCUMENT ID TEC		TECN	COMMENT
1.60±0.29 OUR AVER	AGE				
$1.6 \pm 0.5 \pm 0.3$	39	$^{ m 1}$ ACCIARRI	97J	L3	E <sup>ee</sup> <sub>cm</sub> = 88–94 GeV
$1.6 \pm 0.3 \pm 0.2$	46.9	<sup>2</sup> ALEXANDER	<b>96</b> B	OPAL	<i>E</i> <sup>ee</sup> <sub>cm</sub> = 88−94 GeV
$1.60\!\pm\!0.73\!\pm\!0.33$	5.4	<sup>3</sup> ABREU	<b>94</b> P	DLPH	E <sup>ee</sup> <sub>cm</sub> = 88–94 GeV

<sup>&</sup>lt;sup>1</sup> ACCIARRI 97J measure this branching ratio via the decay channel  $\psi(2S) \rightarrow \ell^+\ell^-$  ( $\ell = \mu$ , e).

 $\Gamma(\psi(2S)\gamma)/\Gamma_{\mathsf{total}}$ 

 $\Gamma_{29}/\Gamma$ 

VALUE	CL%	DOCUMENT ID	TECN	COMMENT
<4.5 × 10 <sup>-6</sup>	95	<sup>1</sup> AABOUD	18BL ATLS	$E_{cm}^{pp} = 13 \; TeV$

 $<sup>^1</sup>$  AABOUD 18BL study  $Z\to \psi(2S)\gamma$  in 13 TeV pp interactions. Two triggers were used: isolated photon of  $p_T>35(25)$  GeV and a muon with  $p_T>18(24)$  GeV. The  $\psi(2S)$  is detected via its dimuon decay and it is required that the azimuthal angle between the photon and the  $\psi(2S)$  in the plane transverse to the beam direction is  $>\pi/2$ . The number of observed/expected background events is  $43/42\pm 5$  in the dimuon mass range 3.5–3.9 GeV leading to the quoted 95% C.L. limit.

### $\Gamma\big(J/\psi(1S)\ell^+\ell^-\big)/\Gamma\big(\mu^+\mu^-\mu^+\mu^-\big)$

 $\Gamma_{30}/\Gamma_{5}$ 

VALUEDOCUMENT IDTECNCOMMENT
$$0.67 \pm 0.18 \pm 0.05$$
1 SIRUNYAN18DZ CMS $pp$  at 13 TeV

<sup>&</sup>lt;sup>2</sup> ALEXANDER 96B measure this branching ratio via the decay channel  $\psi(2S) \to J/\psi \pi^+ \pi^-$ , with  $J/\psi \to \ell^+ \ell^-$ .

<sup>&</sup>lt;sup>3</sup> ABREU 94P measure this branching ratio via decay channel  $\psi(2S) \to J/\psi \pi^+ \pi^-$ , with  $J/\psi \to \mu^+ \mu^-$ .

<sup>&</sup>lt;sup>1</sup> SIRUNYAN 18DZ observe the decay  $Z \to \Psi \ell^+ \ell^-$  in pp collisions at  $\sqrt{s}=13$  TeV, where  $\Psi$  includes  $J/\psi$  as well as  $\psi(2S) \to J/\psi X$ , and  $\ell^+ \ell^-$  represents an electron or muon pair while the  $J/\psi$  is detected via its  $\mu^+ \mu^-$  decay channel. To reduce systematic errors they determine the ratio of the branching fraction of this decay to that of  $Z \to \mu^+ \mu^- \mu^+ \mu^-$  within phase-space cuts imposed on lepton transverse momentum and pseudo rapidity, dilepton invariant mass, and  $J/\psi$  transverse momentum. The number of selected  $\Psi \mu^+ \mu^- (\Psi e^+ e^-)$  candidate events is 29 (18). Analyzing the  $\mu^+ \mu^-$  and  $\mu^+ \mu^- \ell^+ \ell^-$  invariant mass distributions, a yield of 13.0  $\pm$  3.9 (11.2  $\pm$  3.4) events for the  $\Psi \mu^+ \mu^- (\Psi e^+ e^-)$  mode is obtained. The ratio of the branching fractions is determined as  $0.67 \pm 0.18 \pm 0.05$  within the selected phase-space cuts. Assuming extrapolation to full phase space cancels in the ratio, and using their measured value of  $B(Z \to \mu^+ \mu^- \mu^+ \mu^-) = (1.20 \pm 0.08) \times 10^{-6}$ , they estimate  $B(Z \to J/\psi \ell^+ \ell^-) = 8 \times 10^{-7}$ .

$\Gamma(J/\psi(1S)J/$	$\psi(1S)$	$)/\Gamma_{ ext{total}}$					$\Gamma_{31}/\Gamma$
VALUE	CL%	<b>EVTS</b>	DOCUMENT ID		TECN	COMMENT	
<22 × 10=6	05	180	1 SIRIINVAN	10pp	CMS	<i>F<sup>pp</sup></i> − 13 TeV	

<sup>&</sup>lt;sup>1</sup> SIRUNYAN 19BR search for Z decays to a pair of  $J/\psi$  mesons in the channel  $J/\psi \to \mu^+\mu^-$ . The invariant masses of the higher/lower- $p_T$   $J/\psi$  candidates have to be within 0.1/0.15 GeV of the nominal  $J/\psi$  mass. A total of 189 events are selected in the 40–140 GeV 4-muon invariant mass range. An un-binned extended maximum likelihood fit leads to the 95% C.L. upper limit, obtained assuming the  $J/\psi$  mesons to be unpolarised.

#### $\Gamma(\chi_{c1}(1P)X)/\Gamma_{total}$

 $\Gamma_{32}/\Gamma$ 

( , , ,					- •
$VALUE$ (units $10^{-3}$ )	<b>EVTS</b>	DOCUMENT ID		TECN	COMMENT
2.9±0.7 OUR AVERAG	E				
$2.7\!\pm\!0.6\!\pm\!0.5$	33	<sup>1</sup> ACCIARRI	97J	L3	E <sup>ee</sup> <sub>cm</sub> = 88–94 GeV
$5.0 \pm 2.1 {+1.5 \atop -0.9}$	6.4	<sup>2</sup> ABREU	94P	DLPH	E <sup>ee</sup> <sub>cm</sub> = 88–94 GeV

<sup>&</sup>lt;sup>1</sup> ACCIARRI 97J measure this branching ratio via the decay channel  $\chi_{c1} \rightarrow J/\psi + \gamma$ , with  $J/\psi \rightarrow \ell^+\ell^-$  ( $\ell=\mu$ , e). The  $M(\ell^+\ell^-\gamma)-M(\ell^+\ell^-)$  mass difference spectrum is fitted with two gaussian shapes for  $\chi_{c1}$  and  $\chi_{c2}$ .

#### $\Gamma(\chi_{c2}(1P)X)/\Gamma_{total}$

 $\Gamma_{33}/\Gamma$ 

(				_	
VALUE	CL%	DOCUMENT ID	TECN	COMMENT	
$< 3.2 \times 10^{-3}$	90	<sup>1</sup> ACCIARRI	97J L3	E <sup>ee</sup> <sub>cm</sub> = 88–94 GeV	

<sup>&</sup>lt;sup>1</sup> ACCIARRI 97J derive this limit via the decay channel  $\chi_{c2} \to J/\psi + \gamma$ , with  $J/\psi \to \ell^+\ell^-$  ( $\ell=\mu$ , e). The  $M(\ell^+\ell^-\gamma)-M(\ell^+\ell^-)$  mass difference spectrum is fitted with two gaussian shapes for  $\chi_{c1}$  and  $\chi_{c2}$ .

#### $\Gamma(\Upsilon(1S) \times + \Upsilon(2S) \times + \Upsilon(3S) \times) / \Gamma_{\text{total}}$

 $\Gamma_{34}/\Gamma = (\Gamma_{35} + \Gamma_{37} + \Gamma_{39})/\Gamma$ 

Created: 12/4/2023 14:09

VALUE (units 10 <sup>-4</sup> )	EVTS	DOCUMENT ID	TECN	COMMENT
1.0±0.4±0.22	6.4	<sup>1</sup> ALEXANDER	96F OPAL	<i>E</i> <sub>cm</sub> <sup>ee</sup> = 88–94 GeV

<sup>&</sup>lt;sup>1</sup> ALEXANDER 96F identify the  $\Upsilon$  (which refers to any of the three lowest bound states) through its decay into  $e^+e^-$  and  $\mu^+\mu^-$ . The systematic error includes an uncertainty of  $\pm 0.2$  due to the production mechanism.

#### $\Gamma(\Upsilon(1S)X)/\Gamma_{\text{total}}$

 $\Gamma_{35}/\Gamma$ 

, , , , , , , , , , , , , , , , , , , ,				
VALUE	CL%	DOCUMENT ID	TECN	COMMENT
$<4.4 \times 10^{-5}$	95	<sup>1</sup> ACCIARRI 99F	L3	E <sub>cm</sub> = 88–94 GeV

 $<sup>^1</sup>$  ACCIARRI 99F search for  $\varUpsilon(1S)$  through its decay into  $\ell^+\ell^-$  ( $\ell=e$  or  $\mu$ ).

#### $\Gamma(\Upsilon(1S)\gamma)/\Gamma_{\text{total}}$

 $\Gamma_{36}/\Gamma$ 

VALUE	CL%	DOCUMENT ID	TECN	COMMENT
$< 2.8 \times 10^{-6}$	95	<sup>1</sup> AABOUD	18BL ATLS	$E_{cm}^{pp} = 13 \; TeV$

• • • We do not use the following data for averages, fits, limits, etc. • • •

$$< 3.4 \times 10^{-6}$$
 95 <sup>2</sup> AAD 151 ATLS  $E_{cm}^{pp} = 8 \text{ TeV}$ 

<sup>&</sup>lt;sup>2</sup> This branching ratio is measured via the decay channel  $\chi_{c1} \to J/\psi + \gamma$ , with  $J/\psi \to \mu^+\mu^-$ .

 $<sup>^1</sup>$  AABOUD 18BL study  $Z\to \Upsilon(1S)\gamma$  in 13 TeV pp interactions. Two triggers were used: isolated photon of  $p_T~>35(25)$  GeV and a muon with  $p_T~>18(24)$  GeV. The  $\Upsilon(1S)$ 

is detected via its dimuon decay and it is required that the azimuthal angle between the photon and the  $\Upsilon(1S)$  in the plane transverse to the beam direction is  $>\pi/2$ . The number of observed/expected background events is  $115/126\pm 8$  in the dimuon mass range 9.0–10.0 GeV leading to the quoted 95% C.L. limit.

<sup>2</sup> AAD 15I use events with the highest  $p_T$  muon in the pair required to have  $p_T > 20$  GeV, the dimuon mass required to be in the range 8–12 GeV and it's transverse momentum required to be > 36 GeV. The photon is also required to have it's  $p_T > 36$  GeV.

# $\Gamma(\Upsilon(2S)X)/\Gamma_{\text{total}}$ $\frac{CL\%}{\sqrt{13.9 \times 10^{-5}}}$ $\frac{CL\%}{\sqrt{13.9 \times 10^{-5}}}$ $\frac{DOCUMENT\ ID}{\sqrt{13.6 \times 10^{-5}}}}$ $\frac{DOCUMENT\ ID}{\sqrt{13.6 \times 10^{-5}}}$ $\frac{DOCUMENT\ ID}{\sqrt{13.6 \times 10^{-5}}}$ $\frac{DOCUMENT\ ID}{\sqrt{13.6 \times 10^{-5}}}$ $\frac{DOCUMENT\ ID}{\sqrt{13.6 \times 10^{-5}}}}$ $\frac{DOCUMENT\ ID}{\sqrt{13.6 \times 10^{-5}}}$ $\frac{DOCUMENT\ ID}{\sqrt{13.6 \times 10^{-5}}}}$ $\frac{DOCUMENT\ ID}{\sqrt{13.6 \times 10^{-5}}}$ $\frac{DOCUMENT\ ID}{\sqrt{13.6 \times 10^{-5}}}$

<sup>1</sup> ACCIARRI 97R search for  $\Upsilon(2S)$  through its decay into  $\ell^+\ell^-$  ( $\ell=e$  or  $\mu$ ).

#### $\Gamma(\Upsilon(2S)\gamma)/\Gamma_{\text{total}}$

 $\Gamma_{38}/\Gamma$ 

VALUE	CL%	DOCUMENT ID	TECN	COMMENT
$<1.7 \times 10^{-6}$	95	<sup>1</sup> AABOUD	18BL ATLS	$E_{cm}^{pp} = 13 \; TeV$

• • • We do not use the following data for averages, fits, limits, etc. • • •

$$<$$
6.5  $\times$  10 $^{-6}$  95  $^2$  AAD 151 ATLS  $E_{\mathsf{Cm}}^{\textit{pp}} =$  8 TeV

 $\Gamma(\Upsilon(3S)X)/\Gamma_{total}$ 

 $\Gamma_{39}/\Gamma$ 

VALUE	CL%	DOCUMENT ID		TECN	COMMENT
$< 9.4 \times 10^{-5}$	95	<sup>1</sup> ACCIARRI	<b>97</b> R	L3	E <sup>ee</sup> <sub>cm</sub> = 88–94 GeV

<sup>&</sup>lt;sup>1</sup> ACCIARRI 97R search for  $\Upsilon(3S)$  through its decay into  $\ell^+\ell^-$  ( $\ell=e$  or  $\mu$ ).

### $\Gamma(\Upsilon(3S)\gamma)/\Gamma_{\text{total}}$

 $\Gamma_{40}/\Gamma$ 

Created: 12/4/2023 14:09

<u>VALUE</u>	CL%	<u>DOCUMENT ID</u>	TECN	<u>COMMENT</u>
$<4.8 \times 10^{-6}$	95	<sup>1</sup> AABOUD	18BL ATLS	$E_{cm}^{pp} = 13 \; TeV$

• • • We do not use the following data for averages, fits, limits, etc. • • •

$$<$$
5.4  $\times$  10 $^{-6}$  95  $^2$  AAD 151 ATLS  $E_{\mathsf{cm}}^{pp}=$  8 TeV

 $<sup>^1</sup>$  AABOUD 18BL study  $Z\to \varUpsilon(2S)\gamma$  in 13 TeV pp interactions. Two triggers were used: isolated photon of  $p_T>35(25)$  GeV and a muon with  $p_T>18(24)$  GeV. The  $\varUpsilon(2S)$  is detected via its dimuon decay and it is required that the azimuthal angle between the photon and the  $\varUpsilon(2S)$  in the plane transverse to the beam direction is  $> \pi/2$ . The number of observed/expected background events is  $106/121\pm 8$  in the dimuon mass range 9.5–10.5 GeV leading to the quoted 95% C.L. limit.

<sup>&</sup>lt;sup>2</sup> AAD 15I use events with the highest  $p_T$  muon in the pair required to have  $p_T > 20$  GeV, the dimuon mass required to be in the range 8–12 GeV and it's transverse momentum required to be > 36 GeV. The photon is also required to have it's  $p_T > 36$  GeV.

<sup>&</sup>lt;sup>1</sup> AABOUD 18BL study  $Z \to \Upsilon(3S)\gamma$  in 13 TeV pp interactions. Two triggers were used: isolated photon of  $p_T > 35(25)$  GeV and a muon with  $p_T > 18(24)$  GeV. The  $\Upsilon(3S)$  is detected via its dimuon decay and it is required that the azimuthal angle between the photon and the  $\Upsilon(3S)$  in the plane transverse to the beam direction is  $> \pi/2$ . The number of observed/expected background events is  $112/113 \pm 8$  in the dimuon mass range 10.0-11.0 GeV leading to the quoted 95% C.L. limit.

<sup>&</sup>lt;sup>2</sup> AAD 15I use events with the highest  $p_T$  muon in the pair required to have  $p_T > 20$  GeV, the dimuon mass required to be in the range 8–12 GeV and it's transverse momentum required to be > 36 GeV. The photon is also required to have it's  $p_T > 36$  GeV.

#### $\Gamma(\Upsilon(1,2,3S)\Upsilon(1,2,3S))/\Gamma_{\text{total}}$

 $\Gamma_{41}/\Gamma$ 

VALUE	CL%	<b>EVTS</b>	DOCUMENT ID	TECN	COMMENT
$<1.5 \times 10^{-6}$	95	106	<sup>1</sup> SIRUNYAN	19BR CMS	$E_{cm}^{pp} = 13 \; TeV$

 $<sup>^1</sup>$  SIRUNYAN 19BR search for Z decays to a pair of  $\varUpsilon$  mesons in the channel  $\varUpsilon\to \mu^+\mu^-$ . The invariant mass of the  $\varUpsilon$  candidates has to be in the range of 8.5 to 11 GeV. A total of 106 events are selected in the 20–140 GeV 4-muon invariant mass range. An un-binned extended maximum likelihood fit leads to the 95% C.L. upper limit, obtained assuming the  $\varUpsilon$  mesons to be unpolarised.

#### $\Gamma((D^0/\overline{D}^0)X)/\Gamma(hadrons)$

 $\Gamma_{42}/\Gamma_{8}$ 

VALUE	<u>EVTS</u>	DOCUMENT ID	TECN	COMMENT
$0.296 \pm 0.019 \pm 0.021$	369	<sup>1</sup> ABREU	3ı DLPH	E <sup>ee</sup> <sub>cm</sub> = 88–94 GeV

<sup>&</sup>lt;sup>1</sup> The  $(D^0/\overline{D}^0)$  states in ABREU 93I are detected by the  $K\pi$  decay mode. This is a corrected result (see the erratum of ABREU 93I).

#### $\Gamma(D^{\pm}X)/\Gamma(\text{hadrons})$

 $\Gamma_{43}/\Gamma_{8}$ 

\ // \	,				.0,	•
<u>VALUE</u>	<u>EVTS</u>	DOCUMENT ID		TECN	COMMENT	
$0.174 \pm 0.016 \pm 0.018$	539	<sup>1</sup> ABREU	931	DLPH	Eee = 88–94 GeV	

 $<sup>^{1}</sup>$  The  $D^{\pm}$  states in ABREU 93I are detected by the  $K\pi\pi$  decay mode. This is a corrected result (see the erratum of ABREU 93I).

#### $\Gamma(D^*(2010)^{\pm}X)/\Gamma(hadrons)$

 $\Gamma_{44}/\Gamma_{8}$ 

The value is for the sum of the charge states indicated.

VALUE	EVTS	DOCUMENT ID		TECN	COMMENT
0.163±0.019 OUR AVE	ERAGE	Error includes scale	e facto	r of 1.3.	
$0.155 \pm 0.010 \pm 0.013$	358	$^{ m 1}$ ABREU	931	DLPH	E <sup>ee</sup> <sub>cm</sub> = 88–94 GeV
$0.21 \pm 0.04$	362	<sup>2</sup> DECAMP	<b>91</b> J	ALEP	E <sup>ee</sup> <sub>cm</sub> = 88–94 GeV

 $<sup>^1</sup>D^*(2010)^\pm$  in ABREU 93I are reconstructed from  $D^0\pi^\pm$ , with  $D^0\to K^-\pi^+$ . The new CLEO II measurement of B( $D^{*\pm}\to D^0\pi^\pm$ ) = (68.1  $\pm$  1.6) % is used. This is a corrected result (see the erratum of ABREU 93I).

#### $\Gamma(D_{s1}(2536)^{\pm}X)/\Gamma(\text{hadrons})$

 $\Gamma_{45}/\Gamma_{8}$ 

Created: 12/4/2023 14:09

 $D_{\rm s1}(2536)^{\pm}$  is an expected orbitally-excited state of the  $D_{\rm s}$  meson.

$\mathcal{L}_{SI}(2000)$	is an expected	orbitally excited a	tate of the	S meson.	
VALUE (%)	EVTS	DOCUMENT ID	TECN	COMMENT	
$0.52\pm0.09\pm0.06$	92	<sup>1</sup> HEISTER	02B ALE	$E_{cm}^{ee} = 88-94 \text{ GeV}$	

 $<sup>^1</sup>$  HEISTER 02B reconstruct this meson in the decay modes  $D_{s1}(2536)^\pm\to D^{*\pm}\, K^0$  and  $D_{s1}(2536)^\pm\to D^{*0}\, K^\pm.$  The quoted branching ratio assumes that the decay width of the  $D_{s1}(2536)$  is saturated by the two measured decay modes.

<sup>&</sup>lt;sup>2</sup> DECAMP 91J report B( $D^*(2010)^+ \rightarrow D^0\pi^+$ ) B( $D^0 \rightarrow K^-\pi^+$ )  $\Gamma(D^*(2010)^\pm X)$  /  $\Gamma(\text{hadrons}) = (5.11 \pm 0.34) \times 10^{-3}$ . They obtained the above number assuming B( $D^0 \rightarrow K^-\pi^+$ ) = (3.62  $\pm$  0.34  $\pm$  0.44)% and B( $D^*(2010)^+ \rightarrow D^0\pi^+$ ) = (55  $\pm$  4)%. We have rescaled their original result of 0.26  $\pm$  0.05 taking into account the new CLEO II branching ratio B( $D^*(2010)^+ \rightarrow D^0\pi^+$ ) = (68.1  $\pm$  1.6)%.

#### $\Gamma(D_{s,I}(2573)^{\pm}X)/\Gamma(\text{hadrons})$

 $\Gamma_{46}/\Gamma_{8}$ 

 $D_{s.I}(2573)^{\pm}$  is an expected orbitally-excited state of the  $D_s$  meson.

TECN COMMENT

 $0.83\pm0.29^{+0.07}_{-0.13}$ <sup>1</sup> HEISTER 02B ALEP  $E_{cm}^{ee} = 88-94 \text{ GeV}$ 

#### $\Gamma(D^{*\prime}(2629)^{\pm}X)/\Gamma(hadrons)$

 $\Gamma_{47}/\Gamma_{8}$ 

 $D^{*\prime}(2629)^{\pm}$  is a predicted radial excitation of the  $D^{*}(2010)^{\pm}$  meson.

1 ABBIENDI 01N OPAL  $E_{
m cm}^{
m ee}=88-94~{
m GeV}$ searched for

#### $\Gamma(B^*X)/[\Gamma(BX)+\Gamma(B^*X)]$

 $\Gamma_{49}/(\Gamma_{48}+\Gamma_{49})$ 

As the experiments assume different values of the b-baryon contribution, our average should be taken with caution.

VALUE	<b>EVTS</b>	DOCUMENT ID		TECN	COMMENT
0.75 ±0.04 OUR AVE	RAGE				
$0.760 \pm 0.036 \pm 0.083$		<sup>1</sup> ACKERSTAFF	97M	OPAL	<i>E</i> <sup>ee</sup> <sub>cm</sub> = 88−94 GeV
$0.771 \pm 0.026 \pm 0.070$		<sup>2</sup> BUSKULIC	<b>96</b> D	ALEP	<i>E</i> <sup>ee</sup> <sub>cm</sub> = 88−94 GeV
$0.72\ \pm0.03\ \pm0.06$		<sup>3</sup> ABREU	<b>95</b> R	DLPH	E <sup>ee</sup> <sub>cm</sub> = 88–94 GeV
$0.76\ \pm0.08\ \pm0.06$	1378	<sup>4</sup> ACCIARRI	<b>95</b> B	L3	$E_{\rm cm}^{\it ee} = 88 - 94 \; {\rm GeV}$

 $<sup>^{1}</sup>$  ACKERSTAFF 97M use an inclusive B reconstruction method and assume a (13.2  $\pm$ 4.1)% b-baryon contribution. The value refers to a b-flavored meson mixture of  $B_{\mu}$ ,  $B_{d}$ ,

#### $\Gamma(B^+X)/\Gamma(hadrons)$

Created: 12/4/2023 14:09

"OUR EVALUATION" is obtained using our current values for f( $\overline{b} 
ightarrow B^+$ ) and R $_b$  $= \Gamma(b\,\overline{b})/\Gamma(\text{hadrons}).$  We calculate  $\Gamma(B^+ X)/\Gamma(\text{hadrons}) = R_b \times f(\overline{b} \to B^+).$ The decay fraction  $f(\overline{b} \to B^+)$  was provided by the Heavy Flavor Averaging Group (HFLAV, https://hflav.web.cern.ch/).

TECN COMMENT DOCUMENT ID  $0.0869 \pm 0.0019$  OUR EVALUATION

#### $0.0887 \pm 0.0030$

 $^{1}$  ABDALLAH 03K DLPH  $E_{cm}^{ee} = 88-94$  GeV

 $<sup>^1</sup>$  HEISTER 02B reconstruct this meson in the decay mode  $D_{s2}^*(2573)^\pm o D^0 \, {\it K}^\pm.$  The quoted branching ratio assumes that the detected decay mode represents 45% of the full decay width.

 $<sup>^1</sup>$  ABBIENDI 01N searched for the decay mode  $D^{*\prime}(2629)^{\pm}$  ightarrow  $D^{*\pm}\pi^+\pi^-$  with  $D^{*+} \rightarrow D^0 \pi^+$ , and  $D^0 \rightarrow K^- \pi^+$ . They quote a 95% CL limit for  $Z \rightarrow D^{*\prime}(2629)^{\pm} \times B(D^{*\prime}(2629)^+ \rightarrow D^{*+} \pi^+ \pi^-) < 3.1 \times 10^{-3}$ .

 $<sup>^2</sup>$ BUSKULIC 96D use an inclusive reconstruction of B hadrons and assume a (12.2  $\pm$ 4.3)% b-baryon contribution. The value refers to a b-flavored mixture of  $B_u$ ,  $B_d$ , and

 $<sup>^3</sup>$  ABREU 95R use an inclusive  $\emph{B}$ -reconstruction method and assume a  $(10\pm4)\%$   $\emph{b}$ -baryon contribution. The value refers to a b-flavored meson mixture of  $B_u$ ,  $B_d$ , and  $B_s$ .

 $<sup>^4</sup>$  ACCIARRI 95B assume a 9.4% *b*-baryon contribution. The value refers to a *b*-flavored mixture of  $B_u$ ,  $B_d$ , and  $B_s$ .

 $<sup>^{1}</sup>$  ABDALLAH 03K measure the production fraction of  $B^{+}$  mesons in hadronic Z decays  $f(B^+)=(40.99\pm0.82\pm1.11)\%$ . The value quoted here is obtained multiplying this production fraction by our value of  $R_b = \Gamma(\overline{b}b)/\Gamma(\text{hadrons})$ .

 $\Gamma(B_s^0 X)/\Gamma(hadrons)$ 

 $\Gamma_{51}/\Gamma_{8}$ 

"OUR EVALUATION" is obtained using our current values for  $f(\overline{b} \to B_s^0)$  and  $R_b = \Gamma(b\overline{b})/\Gamma(\text{hadrons})$ . We calculate  $\Gamma(B_s^0)/\Gamma(\text{hadrons}) = R_b \times f(\overline{b} \to B_s^0)$ . The decay fraction  $f(\overline{b} \to B_s^0)$  was provided by the Heavy Flavor Averaging Group (HFLAV, https://hflav.web.cern.ch/).

VALUE	DOCUMENT ID		TECN	COMMENT			
0.0227±0.0019 OUR EVALUATION							
seen	<sup>1</sup> ABREU	92M	DLPH	E <sup>ee</sup> <sub>cm</sub> = 88–94 GeV			
seen	<sup>2</sup> ACTON	92N	OPAL	E <sup>ee</sup> <sub>cm</sub> = 88–94 GeV			
seen	<sup>3</sup> BUSKULIC	92E	ALEP	E <sup>ee</sup> <sub>cm</sub> = 88–94 GeV			
$^{ m 1}$ ABREU 92M reported value is	$\Gamma(B_s^0X)*B(B_s^0 \rightarrow$	$D_{\mathcal{S}}\mu$	$ u_{\mu}$ X) $*$ E	$B(D_{S}  ightarrow \phi \pi)/\Gamma({\sf hadrons})$			
= $(18\pm8)\times10^{-5}$ . <sup>2</sup> ACTON 92N find evidence for $B_s^0$ production using $D_s$ - $\ell$ correlations, with $D_s^+\to\phi\pi^+$							
and $K^st(892)K^+$ . Assuming $R$	~						
$\mu$ channels, authors measure the product branching fraction to be f( $\overline{b} o B^0_s$ ) $ imes$ B( $B^0_s o$							
$D_s^- \ell^+ \nu_\ell X) \times B(D_s^- \to \phi \pi^-) = (3.9 \pm 1.1 \pm 0.8) \times 10^{-4}$ .							
$^3$ BUSKULIC 92E find evidence for $B_s^0$ production using $D_s$ - $\ell$ correlations, with $D_s^+  o$							
$\phi\pi^+$ and $K^*(892)K^+$ . Using B( $D_s^+ \to \phi\pi^+$ ) = (2.7 $\pm$ 0.7)% and summing up the $e$ and $\mu$ channels, the weighted average product branching fraction is measured to be B( $\overline{b} \to B_s^0$ )×B( $B_s^0 \to D_s^- \ell^+ \nu_\ell X$ ) = 0.040 $\pm$ 0.011 $_{-0.012}^{+0.010}$ .							

#### $\Gamma(B_c^+X)/\Gamma(hadrons)$

 $\Gamma_{52}/\Gamma_{8}$ 

Created: 12/4/2023 14:09

VALUE	DOCUMENT ID		TECN	COMMENT
searched for	<sup>1</sup> ACKERSTAFF	980 (	OPAL	E <sub>cm</sub> <sup>ee</sup> = 88–94 GeV
searched for	<sup>2</sup> ABREU	97E [	DLPH	E <sup>ee</sup> <sub>cm</sub> = 88–94 GeV
searched for	<sup>3</sup> BARATE	97H A	ALEP	$E_{\rm cm}^{\it ee} = 88 - 94 \; {\rm GeV}$

 $^1$  ACKERSTAFF 980 searched for the decay modes  $B_C \to J/\psi \pi^+$ ,  $J/\psi \, a_1^+$ , and  $J/\psi \, \ell^+ \, \nu_\ell$ , with  $J/\psi \to \ell^+ \ell^-$ ,  $\ell = e, \mu$ . The number of candidates (background) for the three decay modes is 2 (0.63  $\pm$  0.2), 0 (1.10  $\pm$  0.22), and 1 (0.82  $\pm$  0.19) respectively. Interpreting the 2  $B_C \to J/\psi \, \pi^+$  candidates as signal, they report  $\Gamma(B_c^+ \, {\rm X}) \times {\rm B}(B_C \to J/\psi \, \pi^+)/\Gamma({\rm hadrons}) = (3.8^{+5.0}_{-2.4} \pm 0.5) \times 10^{-5}$ . Interpreted as background, the 90% CL bounds are  $\Gamma(B_c^+ \, {\rm X}) * {\rm B}(B_C \to J/\psi \, \pi^+)/\Gamma({\rm hadrons}) < 1.06 \times 10^{-4}$ ,  $\Gamma(B_c^+ \, {\rm X}) * {\rm B}(B_C \to J/\psi \, a_1^+)/\Gamma({\rm hadrons}) < 5.29 \times 10^{-4}$ ,  $\Gamma(B_c^+ \, {\rm X}) * {\rm B}(B_C \to J/\psi \, \ell^+ \nu_\ell)/\Gamma({\rm hadrons}) < 6.96 \times 10^{-5}$ .

6.96  $\times$  10<sup>-5</sup>. <sup>2</sup> ABREU 97E searched for the decay modes  $B_C \to J/\psi \pi^+$ ,  $J/\psi \ell^+ \nu_\ell$ , and  $J/\psi (3\pi)^+$ , with  $J/\psi \to \ell^+ \ell^-$ ,  $\ell = e, \mu$ . The number of candidates (background) for the three decay modes is 1 (1.7), 0 (0.3), and 1 (2.3) respectively. They report the following 90% CL limits:  $\Gamma(B_C^+ X)*B(B_C \to J/\psi \pi^+)/\Gamma(\text{hadrons}) < (1.05-0.84) \times 10^{-4}$ ,  $\Gamma(B_C^+ X)*B(B_C \to J/\psi \ell \nu_\ell)/\Gamma(\text{hadrons}) < (5.8-5.0) \times 10^{-5}$ ,  $\Gamma(B_C^+ X)*B(B_C \to J/\psi (3\pi)^+)/\Gamma(\text{hadrons}) < 1.75 \times 10^{-4}$ , where the ranges are due to the predicted  $B_C$  lifetime (0.4-1.4) ps.

 $< 1.75 \times 10^{-4}$ , where the ranges are due to the predicted  $B_c$  lifetime (0.4–1.4) ps.  $^3$  BARATE 97H searched for the decay modes  $B_c \to J/\psi \pi^+$  and  $J/\psi \ell^+ \nu_\ell$  with  $J/\psi \to \ell^+ \ell^-$ ,  $\ell = e,\mu$ . The number of candidates (background) for the two decay modes is 0 (0.44) and 2 (0.81) respectively. They report the following 90% CL limits:  $\Gamma(B_c^+ \, {\rm X})*{\rm B}(B_c \to J/\psi \pi^+)/\Gamma({\rm hadrons}) < 3.6 \times 10^{-5}$  and  $\Gamma(B_c^+ \, {\rm X})*{\rm B}(B_c \to J/\psi \ell^+ \nu_\ell)/\Gamma({\rm hadrons}) < 5.2 \times 10^{-5}$ .

 $\Gamma(\Lambda_c^+ X)/\Gamma(hadrons)$  $\Gamma_{53}/\Gamma_{8}$ 0.022 ± 0.005 OUR AVERAGE  $^{1}$  ALEXANDER 96R OPAL  $E_{
m cm}^{ee}=88$ –94 GeV  $^{2}$  BUSKULIC 96Y ALEP  $E_{
m cm}^{ee}=88$ –94 GeV  $0.024 \pm 0.005 \pm 0.006$  $0.021 \pm 0.003 \pm 0.005$ 

- $^1$  ALEXANDER 96R measure R $_b \times {\rm f}(b \to \Lambda_c^+ X) \times {\rm B}(\Lambda_c^+ \to p \, K^- \, \pi^+) = (0.122 \pm 0.023 \pm 0.010)\%$  in hadronic Z decays; the value quoted here is obtained using our best value B( $\Lambda_c^+ \to p K^- \pi^+$ ) = (5.0 ± 1.3)%. The first error is the total experiment's error and the second error is the systematic error due to the branching fraction uncertainty.
- $^2$ BUSKULIC 96Y obtain the production fraction of  $arLambda_c^+$  baryons in hadronic Z decays  $f(b \to \Lambda_c^+ X) = 0.110 \pm 0.014 \pm 0.006$  using  $B(\Lambda_c^+ \to p \, K^- \, \pi^+) = (4.4 \pm 0.6)\%$ ; we have rescaled using our best value B( $\Lambda_c^+ \to p K^- \pi^+$ ) = (5.0  $\pm$  1.3)% obtaining f( $b \to$  $\Lambda_c^+ X) = 0.097 \pm 0.013 \pm 0.025$  where the first error is their total experiment's error and the second error is the systematic error due to the branching fraction uncertainty. The value quoted here is obtained multiplying this production fraction by our value of  $R_b = \Gamma(bb)/\Gamma(hadrons).$

#### $\Gamma(\Xi_c^0 X)/\Gamma(hadrons)$

 $\Gamma_{54}/\Gamma_{8}$ 

DOCUMENT ID TECN COMMENT

• We do not use the following data for averages, fits, limits, etc. • •

<sup>1</sup> ABDALLAH 05C DLPH  $E_{cm}^{ee} = 88-94 \text{ GeV}$ seen

 $^1$  ABDALLAH 05C searched for the charmed strange baryon  $arpi_c^0$  in the decay channel  $\Xi_c^0 \to \Xi^-\pi^+ (\Xi^- \to \Lambda\pi^-)$ . The production rate is measured to be  $f_{\Xi_c^0} \times B(\Xi_c^0 \to \Xi^-\pi^+)$  $\Xi^{-}\pi^{+}$ ) = (4.7 ± 1.4 ± 1.1) × 10<sup>-4</sup> per hadronic Z decay.

#### $\Gamma(\Xi_b X)/\Gamma(hadrons)$

seen

Created: 12/4/2023 14:09

Here  $\Xi_h$  is used as a notation for the strange b-baryon states  $\Xi_h^-$  and  $\Xi_h^0$ .

DOCUMENT ID \_\_\_\_\_ TECN COMMENT • • • We do not use the following data for averages, fits, limits, etc. • • •

seen seen

- $^1$ ABDALLAH 05C searched for the beauty strange baryon  $\varXi_b$  in the inclusive semileptonic decay channel  $\Xi_b \to \Xi^- \ell^- \overline{\nu}_\ell X$ . Evidence for the  $\Xi_b$  production is seen from the observation of  $\Xi^{\mp}$  production accompanied by a lepton of the same sign. From the excess of "right-sign" pairs  $\Xi^\mp\ell^\mp$  compared to "wrong-sign" pairs  $\Xi^\mp\ell^\pm$  the production rate is measured to be B( $b \to \Xi_b$ )  $\times$  B( $\Xi_b \to \Xi^-\ell^-X$ ) = (3.0  $\pm$  1.0  $\pm$  0.3)  $\times$  10<sup>-4</sup> per lepton species, averaged over electrons and muons.
- $^2$ BUSKULIC 96T investigate  $\Xi$ -lepton correlations and find a significant excess of "right– sign" pairs  $\Xi^\mp \ell^\mp$  compared to "wrong–sign" pairs  $\Xi^\mp \ell^\pm$ . This excess is interpreted as evidence for  $\Xi_{h}$  semileptonic decay. The measured product branching ratio is  $\mathsf{B}(b o$  $\Xi_b$ ) imes B( $\Xi_b o X_c X \ell^- \overline{
  u}_\ell$ ) imes B( $X_c o \Xi^- X'$ ) = (5.4  $\pm$  1.1  $\pm$  0.8) imes 10<sup>-4</sup> per lepton species, averaged over electrons and muons, with  $X_c$  a charmed baryon.
- $^3$ ABREU 95V observe an excess of "right-sign" pairs  $\varXi^{\mp}\ell^{\mp}$  compared to "wrong-sign" pairs  $\Xi^{\mp}\ell^{\pm}$  in jets: this excess is interpreted as evidence for the beauty strange baryon  $\Xi_b$  production, with  $\Xi_b \to \Xi^- \ell^- \overline{\nu}_\ell X$ . They find that the probability for this signal to

come from non b-baryon decays is less than  $5 imes 10^{-4}$  and that  $arLambda_b$  decays can account for less than 10% of these events. The  $\Xi_b$  production rate is then measured to be B(b 
ightarrow $\Xi_b$ ) × B( $\Xi_b \to \Xi^- \ell^- X$ ) = (5.9 ± 2.1 ± 1.0) × 10<sup>-4</sup> per lepton species, averaged over electrons and muons.

 $\Gamma(b\text{-baryon X})/\Gamma(\text{hadrons})$ 

 $\Gamma_{56}/\Gamma_{8}$ 

"OUR EVALUATION" is obtained using our current values for f( b o b-baryon) and  $R_b = \Gamma(b\overline{b})/\Gamma(hadrons)$ . We calculate  $\Gamma(b$ -baryon X)/ $\Gamma(hadrons) = R_b \times f(b \rightarrow b)$ b-baryon). The decay fraction f(b o b-baryon) was provided by the Heavy Flavor Averaging Group (https://hflav.web.cern.ch/).

**VALUE** DOCUMENT ID 0.0197±0.0032 OUR EVALUATION

TECN COMMENT

 $0.0221 \pm 0.0015 \pm 0.0058$ 

<sup>1</sup> BARATE

98V ALEP *E* <sup>ee</sup> = 88–94 GeV

 $^{
m 1}$  BARATE 98V use the overall number of identified protons in  $\it b$ -hadron decays to measure  $f(b \rightarrow b\text{-baryon}) = 0.102 \pm 0.007 \pm 0.027$ . They assume  $BR(b\text{-baryon} \rightarrow pX) = 0.007 \pm 0.007$  $(58 \pm 6)\%$  and BR( $B_s^0 \rightarrow pX$ ) =  $(8.0 \pm 4.0)\%$ . The value quoted here is obtained multiplying this production fraction by our value of  $R_b = \Gamma(b\overline{b})/\Gamma(\text{hadrons})$ .

 $\Gamma(\text{anomalous } \gamma + \text{hadrons})/\Gamma_{\text{total}}$ 

 $\Gamma_{57}/\Gamma$ 

Limits on additional sources of prompt photons beyond expectations for final-state bremsstrahlung.

VALUE		
<3.2 ×	10-3	

 $1 \frac{DOCUMENT \, ID}{1}$  AKRAWY 90J OPAL  $E_{
m cm}^{\it ee} = 88-94 \, {
m GeV}$ 

 $^{1}$  AKRAWY 90J report  $\Gamma(\gamma {
m X}) < 8.2$  MeV at 95%CL. They assume a three-body  $\gamma q \overline{q}$ distribution and use  $E(\gamma) > 10$  GeV.

 $\Gamma(e^+e^-\gamma)/\Gamma_{\text{total}}$ 

 $\Gamma_{58}/\Gamma$ 

<u>VALUE</u>	CL%_
<5.2 × 10 <sup>-4</sup>	95

 $1 \ \, ext{ACTON}$  91B OPAL  $E_{ ext{cm}}^{ ext{ee}} = 91.2 \ \, ext{GeV}$ 

<sup>1</sup> ACTON 91B looked for isolated photons with E>2% of beam energy (> 0.9 GeV).  $\Gamma(\mu^+\mu^-\gamma)/\Gamma_{\rm total}$ 

*VALUE*  $< 5.6 \times 10^{-4}$   $\frac{\textit{DOCUMENT ID}}{1}$   $\frac{\textit{TECN}}{1}$   $\frac{\textit{COMMENT}}{1}$  OPAL  $\frac{\textit{Eee}}{\textit{cm}} = 91$ .

91B OPAL  $E_{cm}^{ee} = 91.2 \text{ GeV}$ 

<sup>1</sup> ACTON 91B looked for isolated photons with E>2% of beam energy (> 0.9 GeV).

 $\Gamma(\tau^+\tau^-\gamma)/\Gamma_{\text{total}}$ 

 $\Gamma_{60}/\Gamma$ 

VALUECL%DOCUMENT IDTECNCOMMENT
$$<7.3 \times 10^{-4}$$
951 ACTON91BOPAL $E_{cm}^{ee} = 91.2 \text{ GeV}$ 

<sup>1</sup> ACTON 91B looked for isolated photons with E>2% of beam energy (> 0.9 GeV).

 $\Gamma(\ell^+\ell^-\gamma\gamma)/\Gamma_{\rm total}$ 

 $\Gamma_{61}/\Gamma$ 

The value is the sum over  $\ell = e, \mu, \tau$ .

**VALUE** CL%  $< 6.8 \times 10^{-6}$ 95

 $^{1}$  ACTON 93E OPAL  $E_{cm}^{ee} = 88-94$  GeV

 $^{1}$  For  $m_{\gamma\gamma}=60\pm5$  GeV.

 $\Gamma(q\overline{q}\gamma\gamma)/\Gamma_{\text{total}}$ 

 $\Gamma_{62}/\Gamma$ 

VALUE CL% DOCUMENT ID TECN COMMENT 
$$<$$
 45.5  $\times$  10<sup>-6</sup> 95 1 ACTON 93E OPAL  $E_{\rm cm}^{ee}=$  88–94 GeV  $E_{\rm cm}^{ee}=$  88–94 GeV

https://pdg.lbl.gov

Page 23

$\Gamma( u\overline{ u}\gamma\gamma)/\Gamma_{total}$					Γ <sub>63</sub> /Γ
VALUE	CL%	DOCUMENT ID		TECN	COMMENT
$<3.1\times10^{-6}$	95	$^{ m 1}$ ACTON	93E	OPAL	E <sup>ee</sup> <sub>cm</sub> = 88–94 GeV
$^1$ For $\mathit{m}_{\gamma\gamma} =$ 60 $\pm$ 5	GeV.				
- ( ) = \					

 $\Gamma(e^{\pm}\mu^{\mp})/\Gamma_{\text{total}}$  Test of lepton family number conservation. The value is for the sum of the charge

<u>VALUE</u>	<u>CL%</u>	DOCUMENT ID	TECN	COMMENT
$< 7.5 \times 10^{-7}$	95	AAD	14AU ATLS	$E_{cm}^{pp} = 8 \; TeV$
$< 2.5 \times 10^{-6}$	95	ABREU	97c DLPH	<i>E</i> <sup>ee</sup> <sub>cm</sub> = 88−94 GeV
$< 1.7 \times 10^{-6}$	95	AKERS	95W OPAL	E <sup>ee</sup> <sub>cm</sub> = 88–94 GeV
$< 0.6 \times 10^{-5}$	95	ADRIANI	93ı L3	E <sup>ee</sup> <sub>cm</sub> = 88–94 GeV
$< 2.6 \times 10^{-5}$	95	DECAMP	92 ALEP	$E_{\rm cm}^{\it ee} = 88-94 \; {\rm GeV}$

 $\Gamma(e^{\pm}\mu^{\mp})/\Gamma(e^{+}e^{-})$   $\Gamma_{64}/\Gamma_{1}$ 

Test of lepton family number conservation. The value is for the sum of the charge states indicated.

VALUE	<u>CL%</u>	DOCUMENT ID		TECN	COMMENT
<0.07	90	ALBAJAR	89	UA1	$E_{\rm cm}^{p\overline{p}} = 546,630 \text{ GeV}$

 $\Gamma(e^{\pm}\tau^{\mp})/\Gamma_{\text{total}}$   $\Gamma_{65}/\Gamma$ 

Test of lepton family number conservation. The value is for the sum of the charge states indicated.

VALUE	<u>CL%</u>	<u>DOCUMENT ID</u>	<u> </u>	COMMENT
<5.0 × 10 <sup>-6</sup>	95	AAD		$E_{cm}^{pp} = 13 \; TeV$
<ul> <li>● ● We do not use</li> </ul>	the following	g data for average	es, fits, limits,	etc. • • •
$< 8.1 \times 10^{-6}$	95	AAD	21AO ATLS	$E_{cm}^{pp} = 13 \; TeV$
$< 5.8 \times 10^{-5}$	95	AABOUD	18CN ATLS	$E_{cm}^{pp} = 13 \; TeV$
$< 2.2 \times 10^{-5}$	95	ABREU	97c DLPH	I <i>E</i> <sup>ee</sup> <sub>cm</sub> = 88–94 GeV
$< 9.8 \times 10^{-6}$	95	AKERS	95W OPAL	$E_{\rm cm}^{\it ee}$ = 88–94 GeV
$< 1.3 \times 10^{-5}$	95	ADRIANI	93ı L3	$E_{cm}^{ee} = 88-94 \; GeV$
$< 1.2 \times 10^{-4}$	95	DECAMP	92 ALEP	$E_{cm}^{ee} = 88-94 \text{ GeV}$

 $\Gamma(\mu^{\pm} au^{\mp})/\Gamma_{ ext{total}}$   $\Gamma_{ ext{66}}/\Gamma$ 

Test of lepton family number conservation. The value is for the sum of the charge states indicated.

<u>VALUE</u>	<u>CL%</u>	DOCUMENT ID	TEC	N <u>COMMENT</u>
$<6.5 \times 10^{-6}$	95	AAD	21AV ATL	S $E_{cm}^{pp}=13\;TeV$
● ● We do not use the	following o	lata for averages	s, fits, limit	s, etc. • • •
$< 9.5 \times 10^{-6}$	95	AAD	21AO ATL	S $E_{cm}^{pp}=13\;TeV$
$< 1.3 \times 10^{-5}$	95	AABOUD	18CN ATL	.S $E_{\sf cm}^{\it pp} = 8$ , 13 TeV
$< 1.2 \times 10^{-5}$	95	ABREU	97c DLF	PH <i>E</i> <sup>ee</sup> = 88–94 GeV
$< 1.7 \times 10^{-5}$	95	AKERS	95W OPA	AL <i>E<sup>ee</sup></i> <sub>cm</sub> = 88–94 GeV
$< 1.9 \times 10^{-5}$	95	ADRIANI	93ı L3	$E_{cm}^{ee} = 88 – 94 \; GeV$
$<1.0 \times 10^{-4}$	95	DECAMP	92 ALE	EP $E_{cm}^{ee} = 88-94 \text{ GeV}$

 $\Gamma(pe)/\Gamma_{\text{total}}$   $\Gamma_{67}/\Gamma$ 

Test of baryon number and lepton number conservations. Charge conjugate states are implied.

VALUE	CL%	DOCUMENT ID		TECN	COMMENT
$<1.8 \times 10^{-6}$	95	<sup>1</sup> ABBIENDI	991	OPAL	$E_{\rm cm}^{ee} = 88-94 \; {\rm GeV}$

 $<sup>^1</sup>$  ABBIENDI 991 give the 95%CL limit on the partial width  $\Gamma(Z^0\to\ p\,e)<$  4.6 KeV and we have transformed it into a branching ratio.

 $\Gamma(p\mu)/\Gamma_{\mathsf{total}}$   $\Gamma_{\mathsf{68}}/\Gamma$ 

Test of baryon number and lepton number conservations. Charge conjugate states are implied.

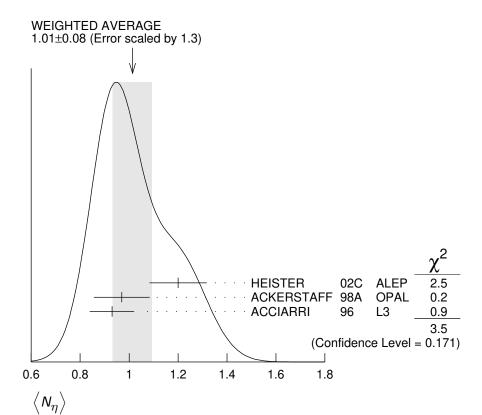
<u>VALUE</u>	CL%	DOCUMENT ID		TECN	COMMENT
$<1.8 \times 10^{-6}$	95	<sup>1</sup> ABBIENDI	991	OPAL	$E_{cm}^{ee} = 88-94 \text{ GeV}$

 $<sup>^1</sup>$  ABBIENDI 991 give the 95%CL limit on the partial width  $\Gamma(Z^0\to p\mu)<$  4.4 KeV and we have transformed it into a branching ratio.

#### AVERAGE PARTICLE MULTIPLICITIES IN HADRONIC Z DECAY

Summed over particle and antiparticle, when appropriate.

/8/ \				
$\langle N_{\gamma} \rangle$	DOCUMENT ID		TECN	COMMENT
<u>VALUE</u> 20.97±0.02±1.15	ACKEDSTAFE		<u>TECN</u>	$\frac{COMMENT}{E_{cm}^{ee}} = 91.2 \text{ GeV}$
20.97 ±0.02 ±1.15	ACKERSTAFF	90A	OPAL	Ecm= 91.2 GeV
$\langle \textit{N}_{\pi^\pm}  angle$				
VALUE	DOCUMENT ID		TECN	COMMENT
17.03 ±0.16 OUR AVERAGE				
$17.007 \pm 0.209$	ABE	<b>0</b> 4C	SLD	$E_{ m cm}^{\it ee}=91.2~{ m GeV}$
$17.26 \pm 0.10 \pm 0.88$	ABREU	98L	DLPH	$E_{ m cm}^{\it ee}=91.2~{ m GeV}$
$17.04 \pm 0.31$	BARATE	98V	ALEP	$E_{cm}^{ee} = 91.2 \; GeV$
$17.05 \pm 0.43$	AKERS	<b>94</b> P	OPAL	$E_{\rm cm}^{\it ee}=91.2~{\rm GeV}$
/a. \				
$\langle N_{\pi^0} \rangle$				
VALUE	DOCUMENT ID		TECN	COMMENT
9.76±0.26 OUR AVERAGE				
$9.55 \pm 0.06 \pm 0.75$	ACKERSTAFF	98A	OPAL	$E_{cm}^{ee} = 91.2 \; GeV$
$9.63 \pm 0.13 \pm 0.63$	BARATE	97J	ALEP	$E_{\rm cm}^{\it ee}=91.2~{\rm GeV}$
$9.90\pm0.02\pm0.33$	ACCIARRI	96	L3	$E_{\rm cm}^{\it ee}=91.2~{\rm GeV}$
$9.2 \pm 0.2 \pm 1.0$	ADAM	96	DLPH	$E_{cm}^{ee} = 91.2 \; GeV$
4				
$\langle N_{\eta}  angle$				
VALUE	DOCUMENT ID		TECN	COMMENT
1.01±0.08 OUR AVERAGE Error	includes scale fac	ctor o	f 1.3. Se	ee the ideogram below.
$1.20 \pm 0.04 \pm 0.11$	HEISTER	02C	ALEP	$E_{ m cm}^{\it ee}=$ 91.2 GeV
$0.97 \pm 0.03 \pm 0.11$	ACKERSTAFF	98A	OPAL	$E_{ m cm}^{\it ee}=91.2~{ m GeV}$
$0.93 \pm 0.01 \pm 0.09$	ACCIARRI	96	L3	$E_{\rm cm}^{\rm ee}=91.2~{\rm GeV}$



# $\langle N_{ ho^{\pm}} angle$

2.57±0.15 OUR AVERAGE							
$2.59\!\pm\!0.03\!\pm\!0.16$	$^{ m 1}$ BEDDALL	09	ALEPH archive, $E_{cm}^{ee} = 91.2 \; GeV$				
$2.40\pm0.06\pm0.43$	ACKERSTAFF	98A OPAL	$E_{cm}^{ee} = 91.2 \; GeV$				

TECN COMMENT

Created: 12/4/2023 14:09

DOCUMENT ID

# $\langle N_{\rho^0} \rangle$

VALUE	DOCUMENT ID		TECN	COMMENT			
$1.24\pm0.10$ OUR AVERAGE	Error includes scale fac	ctor o	f 1.1.				
$1.19 \!\pm\! 0.10$	ABREU	99J	DLPH	$E_{ m cm}^{ m ee}=91.2~{ m GeV}$			
$1.45\!\pm\!0.06\!\pm\!0.20$	BUSKULIC	96н	ALEP	$E_{ m cm}^{\it ee}=$ 91.2 GeV			
$\langle N_\omega  angle$							
VALUE	DOCUMENT ID		TECN	COMMENT			
1.02±0.06 OUR AVERAGE							
$1.00\!\pm\!0.03\!\pm\!0.06$	HEISTER	02C	ALEP	$E_{ m cm}^{\it ee}=$ 91.2 GeV			
$1.04 \pm 0.04 \pm 0.14$	ACKERSTAFF	98A	OPAL	$E_{ m cm}^{\it ee}=$ 91.2 GeV			
$1.17\!\pm\!0.09\!\pm\!0.15$	ACCIARRI	<b>97</b> D	L3	$E_{\rm cm}^{\it ee}=91.2~{\rm GeV}$			

 $<sup>^1</sup>$  BEDDALL 09 analyse 3.2 million hadronic Z decays as archived by ALEPH collaboration and report a value of 2.59  $\pm$  0.03  $\pm$  0.15  $\pm$  0.04. The first error is statistical, the second systematic, and the third arises from extrapolation to full phase space. We combine the systematic errors in quadrature.

# $\langle N_{\eta'} \rangle$

<u>VALUE</u>	DOCUMENT ID		COMMENT			
$0.17 \pm 0.05$ OUR AVERAGE	Error includes scale fact	or of 2.4.				
$0.14\ \pm0.01\ \pm0.02$	ACKERSTAFF 98	A OPAL	$E_{\mathrm{cm}}^{\mathrm{ee}} = 91.2 \; \mathrm{GeV}$			
$0.25 \pm 0.04$	<sup>1</sup> ACCIARRI 971	) L3	$E_{ m cm}^{\it ee}=91.2~{ m GeV}$			
• • • We do not use the following data for averages, fits, limits, etc. • •						
$0.068\!\pm\!0.018\!\pm\!0.016$	<sup>2</sup> BUSKULIC 921	ALEP	$E_{cm}^{\mathit{ee}} = 91.2 \; GeV$			
$^{ m 1}$ ACCIARRI 97D obtain this	value averaging over the	two decay	channels $\eta' \to \pi^+\pi^-\eta$			

and  $\eta' \to \ \rho^0 \, \gamma.$   $^2\, {\rm BUSKULIC}\,\, 92{\rm D}$  obtain this value for  $x{>}\,\, 0.1.$ 

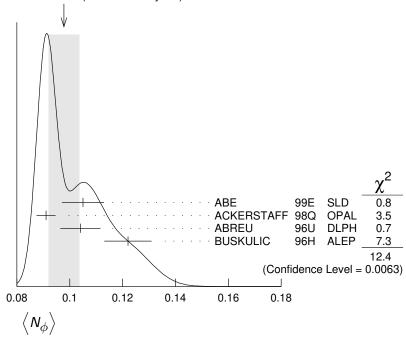
# $\langle N_{f_0(980)} \rangle$

( .0(300))				
VALUE	DOCUMENT ID		TECN	COMMENT
0.147±0.011 OUR AVERAGE				
$0.164 \pm 0.021$	ABREU 9	99J	DLPH	$E_{\rm cm}^{ee} = 91.2 \; {\rm GeV}$
$0.141 \pm 0.007 \pm 0.011$	ACKERSTAFF 9	98Q	OPAL	$E_{\rm cm}^{\it ee}=$ 91.2 GeV
$\langle N_{a_0(980)^\pm}  angle$				
VALUE	DOCUMENT ID		TECN	COMMENT
$0.27 \pm 0.04 \pm 0.10$	ACKERSTAFF 9	98A	OPAL	$E_{cm}^{\mathit{ee}} = 91.2 \; GeV$

# $\langle N_{\phi} angle$

VALUE	<u>DOCUMENT ID</u>			
0.098±0.006 OUR AVERAGE	Error includes scale	factor	of 2.0.	See the ideogram below.
$0.105 \pm 0.008$	ABE	99E	SLD	$E_{ m cm}^{ m ee}=$ 91.2 GeV
$0.091\!\pm\!0.002\!\pm\!0.003$	ACKERSTAFF	98Q	OPAL	$E_{ m cm}^{ m ee}=$ 91.2 GeV
$0.104 \pm 0.003 \pm 0.007$	ABREU	<b>96</b> U	DLPH	$E_{ m cm}^{ m ee}=$ 91.2 GeV
$0.122 \pm 0.004 \pm 0.008$	BUSKULIC	96н	ALEP	$E_{\rm cm}^{\it ee}=91.2~{\rm GeV}$

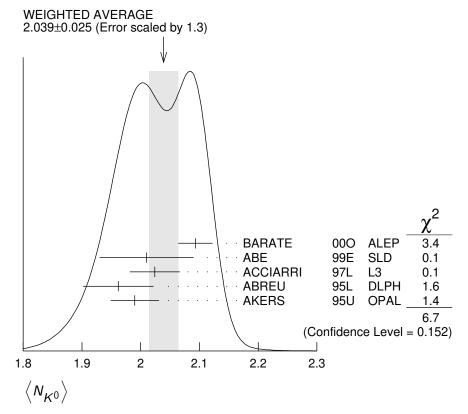
# WEIGHTED AVERAGE 0.098±0.006 (Error scaled by 2.0)



https://pdg.lbl.gov

Page 27

$\langle N_{f_2(1270)} \rangle$				
VALUE	DOCUMENT ID		TECN	COMMENT
$0.169 \pm 0.025$ OUR AVERAGE	Error includes scale	facto	r of 1.4.	
$0.214 \pm 0.038$	ABREU	99J	DLPH	$E_{\mathrm{cm}}^{\mathrm{ee}} = 91.2 \; \mathrm{GeV}$
$0.155 \pm 0.011 \pm 0.018$	ACKERSTAFF	98Q	OPAL	$E_{\rm cm}^{\it ee}=91.2~{\rm GeV}$
$\langle N_{f_1(1285)}  angle$	DOCUMENT ID		<u>TECN</u>	<u>COMMENT</u>
0.165±0.051				E <sub>cm</sub> <sup>ee</sup> = 91.2 GeV
<sup>1</sup> ABDALLAH 03H assume a				
$\langle N_{f_1(1420)} \rangle$				
VALUE	DOCUMENT ID			
$0.056 \pm 0.012$	<sup>1</sup> ABDALLAH	03н	DLPH	$E_{cm}^{ee} = 91.2 \; GeV$
$^{ m 1}$ ABDALLAH 03H assume a	$K\overline{K}\pi$ branching ration	o of 1	00%.	
$\langle N_{f_2'(1525)} \rangle$				
VALUE	DOCUMENT ID			
$0.012 \pm 0.006$	ABREU	99J	DLPH	$E_{cm}^{ee} = 91.2 \; GeV$
⟨N <sub>K±</sub> ⟩  VALUE	DOCUMENT ID		<u>TECN</u>	COMMENT
2.24 ±0.04 OUR AVERAGE	ADE	0.4.5	CL D	F66 01 0 C V
$2.203 \pm 0.071$	ABE			$E_{\rm cm}^{\rm ee} = 91.2 \text{ GeV}$
$2.21 \pm 0.05 \pm 0.05$	ABREU			$E_{\rm cm}^{\rm ee} = 91.2 \text{ GeV}$
$2.26 \pm 0.12$	BARATE			$E_{\rm cm}^{\rm ee} = 91.2 \text{ GeV}$
$2.42 \pm 0.13$	AKERS	<b>94</b> P	OPAL	E <sup>ee</sup> <sub>cm</sub> = 91.2 GeV
⟨N <sub>K</sub> 0⟩	DOCUMENT ID		TECN	COMMENT
2.039 ± 0.025 OUR AVERAGE	Error includes scale	facto	r of 1.3.	See the ideogram below.
$2.093 \pm 0.004 \pm 0.029$	BARATE			E <sup>ee</sup> <sub>cm</sub> = 91.2 GeV
$2.01 \pm 0.08$	ABE	99E		
$2.024 \pm 0.006 \pm 0.042$	ACCIARRI		L3	$E_{\rm cm}^{ee} = 91.2 \text{ GeV}$
$1.962 \pm 0.022 \pm 0.056$	ABREU	95L		$E_{\rm cm}^{ee} = 91.2 \text{ GeV}$
$1.99 \pm 0.01 \pm 0.04$	AKERS	95∪		$E_{\rm cm}^{\rm ee} = 91.2 \text{ GeV}$
1.00 10.01 10.04	/ II LING	<b>55</b> 0	J1 / L	-cm- 31.2 GCV



<b>(N</b>	K*I	(892)	$_{\pm}\rangle$	
1,4	K*(	(892)	)±/	

VALUE	DOCUMENT ID		TECN	COMMENT
0.72 ±0.05 OUR AVERAGE				
$0.712 \pm 0.031 \pm 0.059$	ABREU	95L	DLPH	$E_{cm}^{ee} = 91.2 \; GeV$
$0.72\ \pm0.02\ \pm0.08$	ACTON	93	OPAL	$E_{ m cm}^{\it ee}=$ 91.2 GeV

# $\langle N_{K^*(892)^0} \rangle$

VALUE	DOCUMENT ID		TECN	COMMENT
0.739±0.022 OUR AVERAGE				
$0.707 \pm 0.041$	ABE	99E	SLD	$E_{ m cm}^{\it ee}=$ 91.2 GeV
$0.74 \pm 0.02 \pm 0.02$	ACKERSTAFF	<b>97</b> S	OPAL	$E_{ m cm}^{\it ee}=$ 91.2 GeV
$0.77 \pm 0.02 \pm 0.07$	ABREU	<b>96</b> U	DLPH	$E_{\rm cm}^{\it ee}=91.2~{\rm GeV}$
$0.83 \pm 0.01 \pm 0.09$	BUSKULIC	96н	ALEP	$E_{\rm cm}^{\it ee}=91.2~{\rm GeV}$
$0.97\ \pm0.18\ \pm0.31$	ABREU	93	DLPH	$E_{\rm cm}^{\it ee}=91.2~{\rm GeV}$

# $\left< N_{K_2^*(1430)} \right>$

VALUE	DOCUMENT ID		TECN	<u>COMMENT</u>
0.073±0.023	ABREU	99J	DLPH	E <sup>ee</sup> <sub>cm</sub> = 91.2 GeV

 $<sup>\</sup>bullet$   $\bullet$  We do not use the following data for averages, fits, limits, etc.  $\bullet$   $\bullet$ 

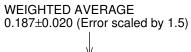
 $<sup>0.19~\</sup>pm 0.04~\pm 0.06$   $^{1}$  AKERS 95X OPAL  $E_{ ext{cm}}^{ee}=91.2~\text{GeV}$ 

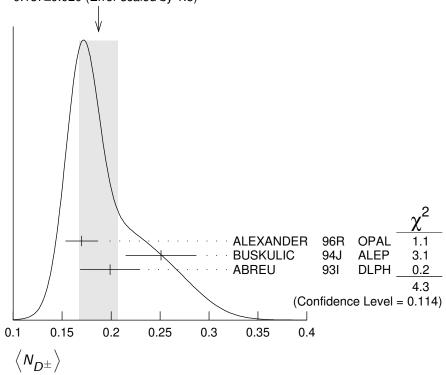
<sup>&</sup>lt;sup>1</sup> AKERS 95X obtain this value for x < 0.3.

# $\langle {\it N_{D^{\pm}}} \rangle$

<u>VALUE</u>	DOCUMENT ID	TEC	<u> COMMENT</u>
$0.187 \pm 0.020$ OUR AVERAGE	Error includes scale t	factor of 1	.5. See the ideogram below.
$0.170 \pm 0.009 \pm 0.014$	ALEXANDER	96R OPA	$AL E_{cm}^{ee} = 91.2 \text{ GeV}$
$0.251 \pm 0.026 \pm 0.025$	BUSKULIC	94J ALE	$EP  E_{CM}^{ee} = 91.2 \text{ GeV}$
$0.199\!\pm\!0.019\!\pm\!0.024$	<sup>1</sup> ABREU	93ı DLF	PH <i>E</i> <sup>ee</sup> <sub>cm</sub> = 91.2 GeV

 $<sup>^1\,\</sup>mathrm{See}$  ABREU 95 (erratum).



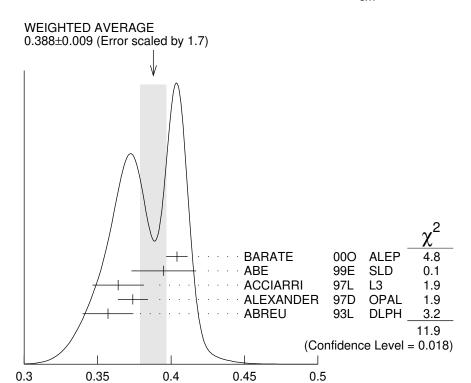


# $\left< N_{D^0} \right>$

VALUE	DOCUMENT ID		TECN	COMMENT
0.462±0.026 OUR AVERAGE	'	-		
$0.465 \pm 0.017 \pm 0.027$	ALEXANDER	<b>96</b> R	OPAL	$E_{ m cm}^{\it ee}=91.2~{ m GeV}$
$0.518 \!\pm\! 0.052 \!\pm\! 0.035$	BUSKULIC	94J	ALEP	$E_{\rm cm}^{\it ee}=91.2~{\rm GeV}$
$0.403 \pm 0.038 \pm 0.044$	<sup>1</sup> ABREU	931	DLPH	$E_{ m cm}^{\it ee}=$ 91.2 GeV
$^{ m 1}$ See ABREU 95 (erratum).				
$\langle N_{D_s^{\pm}} \rangle$				
VALUE	DOCUMENT ID		TECN	COMMENT
$0.131 \pm 0.010 \pm 0.018$	ALEXANDER	96R	OPAL	$E_{ m cm}^{\it ee} = 91.2 \; { m GeV}$
$\langle N_{D^*(2010)^{\pm}} \rangle$	DOCUMENT ID		TECN	COMMENT
0.183 ±0.008 OUR AVERAGE				
$0.1854 \pm 0.0041 \pm 0.0091$	<sup>1</sup> ACKERSTAFF	98E	OPAL	E <sup>ee</sup> <sub>cm</sub> = 91.2 GeV
https://pdg.lbl.gov	Page 30		Creat	ed: 12/4/2023 14:09

94J ALEP  $E_{cm}^{ee} = 91.2 \text{ GeV}$  $0.187 \pm 0.015 \pm 0.013$ BUSKULIC <sup>2</sup> ABREU 93I DLPH  $E_{cm}^{ee} = 91.2 \text{ GeV}$  $0.171\ \pm0.012\ \pm0.016$  $^1$ ACKERSTAFF 98E systematic error includes an uncertainty of  $\pm 0.0069$  due to the branching ratios B( $D^{*+} \rightarrow D^0 \pi^+$ ) = 0.683  $\pm$  0.014 and B( $D^0 \rightarrow K^- \pi^+$ ) = 0.0383  $\pm$  $^{0.0012}$ . See ABREU 95 (erratum).  $\langle N_{D_{\epsilon 1}(2536)^{+}} \rangle$ *VALUE* (units  $10^{-3}$ ) DOCUMENT ID TECN COMMENT ullet ullet We do not use the following data for averages, fits, limits, etc. ullet ullet $2.9^{\,+\,0.7}_{\,-\,0.6}\,{\pm}\,0.2$  $^{1}$  ACKERSTAFF 97W OPAL  $E_{cm}^{ee} = 91.2 \text{ GeV}$  $^{
m 1}$  ACKERSTAFF 97W obtain this value for x>0.6 and with the assumption that its decay width is saturated by the  $D^*K$  final states.  $\langle N_{B^*} \rangle$ DOCUMENT IDTECNCOMMENTABREU95RDLPH $E_{cm}^{ee} = 91.2 \text{ GeV}$  $0.28 \pm 0.01 \pm 0.03$ <sup>1</sup>ABREU 95R quote this value for a flavor-averaged excited state.  $\langle N_{J/\psi(1S)} \rangle$  $^{1}$  ALEXANDER 96B OPAL  $E_{cm}^{ee} = 91.2 \text{ GeV}$  $0.0056 \pm 0.0003 \pm 0.0004$  $^1$  ALEXANDER 96B identify  $J/\psi(1S)$  from the decays into lepton pairs.  $\langle N_{\psi(2S)} \rangle$ TECN COMMENT ALEXANDER 96B OPAL  $E_{
m cm}^{\it ee}=$  91.2 GeV  $0.0023 \pm 0.0004 \pm 0.0003$  $\langle N_p \rangle$ TECN COMMENT  $1.046\pm0.026$  OUR AVERAGE  $E_{\rm cm}^{ee} = 91.2 \; {\rm GeV}$  $1.054 \pm 0.035$ ABE 04c SLD 98L DLPH  $E_{cm}^{ee}$  = 91.2 GeV  $1.08 \pm 0.04 \pm 0.03$ ABREU 98V ALEP  $E_{\mathrm{cm}}^{ee} = 91.2 \; \mathrm{GeV}$  $1.00 \pm 0.07$ BARATE 94P OPAL  $E_{cm}^{ee} = 91.2 \text{ GeV}$  $0.92 \pm 0.11$ **AKERS**  $\langle N_{\Delta(1232)^{++}} \rangle$ DOCUMENT ID TECN **0.087 ± 0.033 OUR AVERAGE** Error includes scale factor of 2.4. 95W DLPH  $E_{cm}^{ee}$  = 91.2 GeV  $0.079 \pm 0.009 \pm 0.011$ **ABREU**  $0.22 \pm 0.04 \pm 0.04$ ALEXANDER 95D OPAL  $E_{cm}^{ee} = 91.2 \text{ GeV}$  $\langle N_A \rangle$ DOCUMENT ID TECN COMMENT **0.388 ± 0.009 OUR AVERAGE** Error includes scale factor of 1.7. See the ideogram below. 000 ALEP  $E_{cm}^{ee} = 91.2 \text{ GeV}$  $0.404 \pm 0.002 \pm 0.007$ **BARATE**  $E_{\rm cm}^{\rm ee} = 91.2 \; {\rm GeV}$ 99E SLD  $0.395 \pm 0.022$ ABE https://pdg.lbl.gov Page 31 Created: 12/4/2023 14:09

$0.364 \pm 0.004 \pm 0.017$	ACCIARRI	97L	L3	$E_{\rm cm}^{\it ee}=$ 91.2 GeV
$0.374 \pm 0.002 \pm 0.010$	ALEXANDER	<b>97</b> D	OPAL	$E_{ m cm}^{\it ee}=$ 91.2 GeV
$0.357 \pm 0.003 \pm 0.017$	ABREU	93L	DLPH	$E_{\rm cm}^{\it ee}=91.2~{\rm GeV}$



11	V <sub>A(</sub>	·	20)	١,
١.	<u>-</u> 7/(	T2	ZU)	"

 $\langle N_A \rangle$ 

/··/I(1920)/				
VALUE	DOCUMENT ID		TECN	COMMENT
0.0224±0.0027 OUR AVERAGE				
$0.029 \pm 0.005 \pm 0.005$	ABREU	<b>00</b> P	DLPH	$E_{\rm cm}^{\it ee}=91.2~{\rm GeV}$
$0.0213 \pm 0.0021 \pm 0.0019$	ALEXANDER	<b>97</b> D	OPAL	E <sup>ee</sup> <sub>cm</sub> = 91.2 GeV
$\langle N_{oldsymbol{\Sigma}^+}  angle$				
VALUE	DOCUMENT ID		TECN	COMMENT
$0.107 \pm 0.010$ OUR AVERAGE				
$0.114 \!\pm\! 0.011 \!\pm\! 0.009$	ACCIARRI	001	L3	$E_{ m cm}^{\it ee}=$ 91.2 GeV
$0.099 \pm 0.008 \pm 0.013$	ALEXANDER	97E	OPAL	$E_{cm}^{\mathit{ee}} = 91.2 \; GeV$
$\langle N_{\mathbf{\Sigma}^-}  angle$				
VALUE	DOCUMENT ID		TECN	COMMENT
$0.082\pm0.007$ OUR AVERAGE				
$0.081 \pm 0.002 \pm 0.010$	ABREU	<b>00</b> P	DLPH	$E_{ m cm}^{\it ee}=91.2~{ m GeV}$
$0.083\!\pm\!0.006\!\pm\!0.009$	ALEXANDER	97E	OPAL	$E_{\rm cm}^{\it ee}=$ 91.2 GeV

/	N					١
١	/ V	Σ+	+	Σ	-	/

 $<sup>^1\</sup>text{We}$  have combined the values of  $\langle \textit{N}_{\sum^+} \rangle$  and  $\langle \textit{N}_{\sum^-} \rangle$  from ALEXANDER 97E adding the statistical and systematic errors of the two final states separately in quadrature. If isospin symmetry is assumed this value becomes 0.174  $\pm$  0.010  $\pm$  0.015.

(	$N_{\Sigma^0}$	)

VALUE	DOCUMENT ID		TECN	COMMENT
0.076±0.010 OUR AVERAGE	DOCOMENT ID		TLCIV	COMMENT
$0.095 \pm 0.015 \pm 0.013$	ACCIARRI	00J	L3	$E_{\rm cm}^{\rm ee}=91.2~{\rm GeV}$
$0.071 \pm 0.012 \pm 0.013$	ALEXANDER			$E_{\rm cm}^{ee}$ = 91.2 GeV
$0.070\pm0.010\pm0.010$	ADAM			$E_{\rm cm}^{ee}$ = 91.2 GeV
$\langle N_{(\Sigma^+ + \Sigma^- + \Sigma^0)/3} \rangle$				
VALUE	DOCUMENT ID			
$0.084 \pm 0.005 \pm 0.008$	ALEXANDER	97E	OPAL	E <sup>ee</sup> <sub>cm</sub> = 91.2 GeV
$\langle N_{\Sigma(1385)^+} \rangle$ VALUE	DOCUMENT ID		TECN	COMMENT
$0.0239 \pm 0.0009 \pm 0.0012$				$E_{\rm cm}^{ee} = 91.2 \text{ GeV}$
0.0233 ± 0.0003 ± 0.0012	, reen, riber	310	OTAL	2cm - 31.2 GCV
$\langle N_{\Sigma(1385)^{-}} \rangle$	DOCUMENT ID		TECN	COMMENT
VALUE	DOCUMENT ID			
$0.0240 \pm 0.0010 \pm 0.0014$	ALEXANDER	<b>9</b> 7D	OPAL	E <sup>ee</sup> <sub>cm</sub> = 91.2 GeV
$\langle N_{\Sigma(1385)^+ + \Sigma(1385)^-}  angle$				
VALUE	DOCUMENT ID			
<b>0.046 ±0.004 OUR AVERAGE</b>	Error includes sca	le fac	tor of 1.	6.
VALUE 0.046 ±0.004 OUR AVERAGE 0.0479±0.0013±0.0026	Error includes sca ALEXANDER	lle fac 97D	tor of 1. OPAL	6. $E_{\text{cm}}^{\text{ee}} = 91.2 \text{ GeV}$
<b>0.046 ±0.004 OUR AVERAGE</b>	Error includes sca	lle fac 97D	tor of 1. OPAL	6.
<b>NALUE 0.046 ±0.004 OUR AVERAGE</b> $0.0479 \pm 0.0013 \pm 0.0026$ $0.0382 \pm 0.0028 \pm 0.0045$	Error includes sca ALEXANDER	lle fac 97D	tor of 1. OPAL	6. $E_{\text{cm}}^{\text{ee}} = 91.2 \text{ GeV}$
VALUE 0.046 ±0.004 OUR AVERAGE 0.0479±0.0013±0.0026	Error includes sca ALEXANDER	97D 950	tor of 1. OPAL DLPH	6. $E_{\text{cm}}^{ee} = 91.2 \text{ GeV}$ $E_{\text{cm}}^{ee} = 91.2 \text{ GeV}$
VALUE  0.046 ±0.004 OUR AVERAGE  0.0479±0.0013±0.0026  0.0382±0.0028±0.0045  ⟨N <sub>≡</sub> -⟩	Error includes sca ALEXANDER ABREU	97D 950	tor of 1. OPAL DLPH	6. $E_{\text{cm}}^{ee} = 91.2 \text{ GeV}$ $E_{\text{cm}}^{ee} = 91.2 \text{ GeV}$
VALUE  0.046 ±0.004 OUR AVERAGE  0.0479±0.0013±0.0026  0.0382±0.0028±0.0045  ⟨N <sub>≡</sub> -⟩  VALUE	Error includes sca ALEXANDER ABREU	97D 950	tor of 1. OPAL DLPH	6. $E_{\text{cm}}^{ee} = 91.2 \text{ GeV}$ $E_{\text{cm}}^{ee} = 91.2 \text{ GeV}$
0.046 ±0.004 OUR AVERAGE 0.0479±0.0013±0.0026 0.0382±0.0028±0.0045 ⟨N <sub>=</sub> -⟩ VALUE 0.0258±0.0009 OUR AVERAGE	Error includes sca ALEXANDER ABREU	97D 950 950	tor of 1. OPAL DLPH <u>TECN</u> DLPH	6. $E_{\text{CM}}^{\text{ee}} = 91.2 \text{ GeV}$ $E_{\text{CM}}^{\text{ee}} = 91.2 \text{ GeV}$
0.046 ±0.004 OUR AVERAGE 0.0479±0.0013±0.0026 0.0382±0.0028±0.0045 ⟨N <sub>≡</sub> -⟩ VALUE 0.0258±0.0009 OUR AVERAGE 0.0247±0.0009±0.0025	Error includes sca ALEXANDER ABREU DOCUMENT ID  ABDALLAH	97D 950 950	tor of 1. OPAL DLPH <u>TECN</u> DLPH	6. $E_{\text{cm}}^{ee} = 91.2 \text{ GeV}$ $E_{\text{cm}}^{ee} = 91.2 \text{ GeV}$ $COMMENT$ $E_{\text{cm}}^{ee} = 91.2 \text{ GeV}$
0.046 ±0.004 OUR AVERAGE 0.0479±0.0013±0.0026 0.0382±0.0028±0.0045 ⟨N <sub>≡</sub> -⟩ VALUE 0.0258±0.0009 OUR AVERAGE 0.0247±0.0009±0.0025 0.0259±0.0004±0.0009 ⟨N <sub>≡</sub> (1530)0⟩ VALUE	Error includes sca ALEXANDER ABREU  DOCUMENT ID  ABDALLAH ALEXANDER	97D 950 950 06E 97D	tor of 1. OPAL DLPH  TECN DLPH OPAL	6. $E_{\text{cm}}^{ee} = 91.2 \text{ GeV}$ $E_{\text{cm}}^{ee} = 91.2 \text{ GeV}$ $\frac{COMMENT}{E_{\text{cm}}^{ee}} = 91.2 \text{ GeV}$ $E_{\text{cm}}^{ee} = 91.2 \text{ GeV}$ $E_{\text{cm}}^{ee} = 91.2 \text{ GeV}$
0.046 ±0.004 OUR AVERAGE 0.0479±0.0013±0.0026 0.0382±0.0028±0.0045 ⟨N <sub>≡</sub> -⟩ VALUE 0.0258±0.0009 OUR AVERAGE 0.0247±0.0009±0.0025 0.0259±0.0004±0.0009 ⟨N <sub>≡</sub> (1530)0⟩ VALUE 0.0059±0.0011 OUR AVERAGE	Error includes sca ALEXANDER ABREU  DOCUMENT ID  ABDALLAH ALEXANDER  DOCUMENT ID  Error includes sca	97D 95O 06E 97D	tor of 1.  OPAL  DLPH  TECN  OPAL  TECN  tor of 2.	6. $E_{\text{cm}}^{ee} = 91.2 \text{ GeV}$ $E_{\text{cm}}^{ee} = 91.2 \text{ GeV}$ $\frac{COMMENT}{E_{\text{cm}}^{ee}} = 91.2 \text{ GeV}$ $\frac{E_{\text{cm}}^{ee}}{E_{\text{cm}}^{ee}} = 91.2 \text{ GeV}$ $\frac{COMMENT}{E_{\text{cm}}^{ee}} = 91.2 \text{ GeV}$
0.046 ±0.004 OUR AVERAGE 0.0479±0.0013±0.0026 0.0382±0.0028±0.0045 ⟨N <sub>≡</sub> -⟩ VALUE 0.0258±0.0009 OUR AVERAGE 0.0247±0.0009±0.0025 0.0259±0.0004±0.0009 ⟨N <sub>≡</sub> (1530)0⟩ VALUE	Error includes sca ALEXANDER ABREU  DOCUMENT ID  ABDALLAH ALEXANDER  DOCUMENT ID  Error includes sca ABDALLAH	97D 95O 06E 97D	tor of 1. OPAL DLPH  TECN OPAL  TECN tor of 2. DLPH	6. $E_{\text{cm}}^{ee} = 91.2 \text{ GeV}$ $E_{\text{cm}}^{ee} = 91.2 \text{ GeV}$ $\frac{COMMENT}{E_{\text{cm}}^{ee}} = 91.2 \text{ GeV}$ $E_{\text{cm}}^{ee} = 91.2 \text{ GeV}$ $E_{\text{cm}}^{ee} = 91.2 \text{ GeV}$

#### $\langle N_{\Omega^-} \rangle$

\ <u>12</u> /				
VALUE	DOCUMENT ID		TECN	COMMENT
0.00164±0.00028 OUR AVERAGE				
$0.0018 \pm 0.0003 \pm 0.0002$	ALEXANDER	<b>97</b> D	OPAL	$E_{\rm cm}^{\it ee}=91.2~{\rm GeV}$
$0.0014 \pm 0.0002 \pm 0.0004$	ADAM	<b>96</b> B	DLPH	$E_{ m cm}^{\it ee} = 91.2 \; { m GeV}$
$\langle N_{A_c^+} \rangle$				
VALUE	DOCUMENT ID		TECN	COMMENT
$0.078 \pm 0.012 \pm 0.012$	ALEXANDER	<b>96</b> R	OPAL	$E_{\mathrm{cm}}^{\mathit{ee}} = 91.2 \; \mathrm{GeV}$
$\langle N_{\overline{D}} \rangle$				
VALUE (units $10^{-6}$ )	DOCUMENT ID		TECN	COMMENT

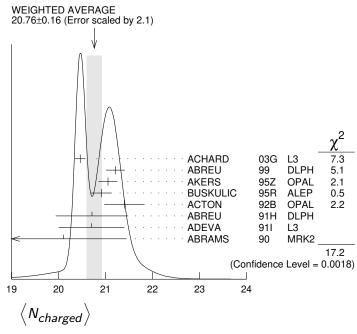
VALUE (units 10<sup>-0</sup>)

DOCUMENT ID

TECN
COMMENT

#### $\langle N_{charged} \rangle$

, ,			
<u>VALUE</u>	<u>DOCUMENT ID</u>	TECN	COMMENT
20.76±0.16 OUR AVERAGE	Error includes scale fact	or of 2.1.	See the ideogram below.
$20.46 \pm 0.01 \pm 0.11$	ACHARD 03	3G L3	$E_{ m cm}^{\it ee}=91.2~{ m GeV}$
$21.21 \pm 0.01 \pm 0.20$	ABREU 99	DLPH	$E_{cm}^{ee} = 91.2 \; GeV$
$21.05 \pm 0.20$	AKERS 95	z OPAL	$E_{cm}^{ee} = 91.2 \; GeV$
$20.91\!\pm\!0.03\!\pm\!0.22$	BUSKULIC 95	R ALEP	$E_{cm}^{ee} = 91.2 \; GeV$
$21.40 \pm 0.43$	ACTON 92	2B OPAL	$E_{cm}^{ee} = 91.2 \; GeV$
$20.71 \pm 0.04 \pm 0.77$	ABREU 91	LH DLPH	$E_{cm}^{ee} = 91.2 \; GeV$
$20.7 \pm 0.7$	ADEVA 91	lı L3	$E_{\rm cm}^{\rm ee} = 91.2 \; {\rm GeV}$
$20.1 \pm 1.0 \pm 0.9$	ABRAMS 90	) MRK2	? <i>E</i> <sup>ee</sup> <sub>cm</sub> = 91.1 GeV



ullet ullet We do not use the following data for averages, fits, limits, etc. ullet ullet

 $<sup>1 \</sup>text{ SCHAEL}$  06A ALEP  $E_{\text{cm}}^{ee} = 91.2 \text{ GeV}$ 

 $<sup>^1</sup>$ SCHAEL 06A obtain this anti-deuteron production rate per hadronic Z decay in the anti-deuteron momentum range from 0.62 to 1.03 GeV/c.

#### Z HADRONIC POLE CROSS SECTION

OUR EVALUATION is obtained using the fit procedure and correlations as determined by the LEP Electroweak Working Group (see the note "The  $\it Z$  boson" and ref. LEP-SLC 06). Corrections as discussed in VOUTSINAS 20 and JANOT 20 are also included. This quantity is defined as

$$\sigma_h^0 = rac{12\pi}{M_Z^2} \; rac{\Gamma(e^+e^-) \, \Gamma( ext{hadrons})}{\Gamma_Z^2}$$

It is one of the parameters used in the Z lineshape fit.

<i>VALUE</i> (nb)	EVTS	DOCUMENT ID		TECN	COMMENT
41.4802±0.0325 OUR	EVALUAT	ION			
$41.4802 \pm 0.0325$		$^{ m 1}$ JANOT	20		
• • • We do not use t	he following	g data for averages	s, fits,	limits, e	etc. • • •
$41.500 \pm 0.037$		<sup>2</sup> VOUTSINAS	20		
$41.541 \pm 0.037$		LEP-SLC	06		$E_{\rm cm}^{\it ee}=88-94~{\rm GeV}$
$41.501 \pm 0.055$	4.10M	<sup>3</sup> ABBIENDI	01A	OPAL	E <sup>ee</sup> <sub>cm</sub> = 88–94 GeV
$41.578 \pm 0.069$	3.70M	ABREU	00F	DLPH	E <sup>ee</sup> <sub>cm</sub> = 88–94 GeV
$41.535 \pm 0.055$	3.54M	ACCIARRI	<b>00</b> C	L3	E <sup>ee</sup> <sub>cm</sub> = 88–94 GeV
$41.559 \pm 0.058$	4.07M	<sup>4</sup> BARATE	<b>00</b> C	ALEP	E <sup>ee</sup> <sub>cm</sub> = 88–94 GeV
42 ±4	450	ABRAMS	<b>89</b> B	MRK2	$E_{\rm cm}^{\it ee} = 89.2 - 93.0 \; {\rm GeV}$

<sup>&</sup>lt;sup>1</sup> JANOT 20 applies a correction to LEP-SLC 06 using an updated Bhabha cross section calculation. This result also includes a correction to account for correlated luminosity bias as presented in VOUTSINAS 20.

#### Z VECTOR COUPLINGS

These quantities are the effective vector couplings of the Z to charged leptons and quarks. Their magnitude is derived from a measurement of the Z lineshape and the forward-backward lepton asymmetries as a function of energy around the Z mass. The relative sign among the vector to axial-vector couplings is obtained from a measurement of the Z asymmetry parameters,  $A_e$ ,  $A_\mu$ , and  $A_\tau$ . By convention the sign of  $g_A^e$  is fixed to be negative (and opposite to that of  $g^{\nu}e$  obtained using  $\nu_e$  scattering measurements). For the light quarks, the sign of the couplings is assigned consistently with this assumption. The LEP/SLD-based fit values quoted below correspond to global nine- or five-parameter fits to lineshape, lepton forward-backward asymmetry, and  $A_e$ ,  $A_\mu$ , and  $A_\tau$  measurements. See the note "The Z boson" and ref. LEP-SLC 06 for details. Where  $p\bar{p}$  and  $e\bar{p}$  data is quoted, OUR FIT value corresponds to a weighted average of this with the LEP/SLD fit result.

<sup>&</sup>lt;sup>2</sup> VOUTSINAS 20 applies a correction to LEP-SLC 06 to account for correlated luminosity bias.

<sup>&</sup>lt;sup>3</sup> ABBIENDI 01A error includes approximately 0.031 due to statistics, 0.033 due to event selection systematics, 0.029 due to uncertainty in luminosity measurement, and 0.011 due to LEP energy uncertainty.

<sup>&</sup>lt;sup>4</sup>BARATE 00C error includes approximately 0.030 due to statistics, 0.026 due to experimental systematics, and 0.025 due to uncertainty in luminosity measurement.

VALUE	<b>EVTS</b>	DOCUMENT ID		TECN	COMMENT
$-0.03817\pm0.00047$ OUR FI	Т				
$-0.058$ $\pm 0.016$ $\pm 0.007$	5026	$^{ m 1}$ ACOSTA	05м	CDF	$E_{cm}^{p\overline{p}} = 1.96 \; TeV$
$-0.0346 \pm 0.0023$	137.0k	<sup>2</sup> ABBIENDI	010	OPAL	E <sup>ee</sup> <sub>cm</sub> = 88–94 GeV
$-0.0412 \pm 0.0027$	124.4k	<sup>3</sup> ACCIARRI	<b>00</b> C	L3	E <sup>ee</sup> <sub>cm</sub> = 88–94 GeV
$-0.0400 \pm 0.0037$		BARATE	<b>00</b> C	ALEP	E <sup>ee</sup> <sub>cm</sub> = 88–94 GeV
$-0.0414 \pm 0.0020$		<sup>4</sup> ABE	<b>95</b> J	SLD	$E_{cm}^{ee} = 91.31 \text{ GeV}$

 $<sup>^1</sup>$  ACOSTA 05M determine the forward–backward asymmetry of  $e^+\,e^-$  pairs produced via  $q\,\overline{q}\to Z/\gamma^*\to e^+\,e^-$  in 15 M( $e^+\,e^-$ ) effective mass bins ranging from 40 GeV to 600 GeV. These results are used to obtain the vector and axial–vector couplings of the Z to  $e^+\,e^-$ , assuming the quark couplings are as predicted by the standard model. Higher order radiative corrections have not been taken into account.

#### $g_{V}^{\mu}$

VALUE	<b>EVTS</b>	DOCUMENT ID		TECN	COMMENT	
$-0.0367 \pm 0.0023$ OUR	FIT					
$-0.0388 {}^{\displaystyle +0.0060}_{\displaystyle -0.0064}$	182.8k	<sup>1</sup> ABBIENDI	010	OPAL	<i>E</i> <sup>ee</sup> <sub>cm</sub> = 88−94 GeV	
$-0.0386\!\pm\!0.0073$	113.4k	<sup>2</sup> ACCIARRI	00C	L3	E <sup>ee</sup> <sub>cm</sub> = 88–94 GeV	
$-0.0362\!\pm\!0.0061$		BARATE	<b>00</b> C	ALEP	<i>E</i> <sup>ee</sup> <sub>cm</sub> = 88–94 GeV	
• • • We do not use the following data for averages, fits, limits, etc. • •						
$-0.0413\pm0.0060$	66143	<sup>3</sup> ABBIENDI	<b>01</b> K	OPAL	E <sup>ee</sup> <sub>cm</sub> = 89–93 GeV	

 $<sup>^1</sup>$ ABBIENDI 010 use their measurement of the au polarization in addition to the lineshape and forward-backward lepton asymmetries.

#### $g_V^{ au}$

<u>VALUE</u>	<u>EVTS</u>	DOCUMENT ID		TECN	COMMENT
$-0.0366\pm0.0010$ OU	R FIT				
$-0.0365 \pm 0.0023$	151.5k	$^{ m 1}$ ABBIENDI	010	OPAL	E <sup>ee</sup> <sub>cm</sub> = 88–94 GeV
$-0.0384\pm0.0026$	103.0k	<sup>2</sup> ACCIARRI	<b>00</b> C	L3	E <sup>ee</sup> <sub>cm</sub> = 88–94 GeV
$-0.0361\pm0.0068$		BARATE	00C	ALEP	$E_{\rm cm}^{\it ee} = 88 - 94 \; {\rm GeV}$

 $<sup>^1\,\</sup>mathrm{ABBIENDI}$  010 use their measurement of the  $\tau$  polarization in addition to the lineshape and forward-backward lepton asymmetries.

<sup>&</sup>lt;sup>2</sup>ABBIENDI 010 use their measurement of the  $\tau$  polarization in addition to the lineshape and forward-backward lepton asymmetries.

 $<sup>^3</sup>$ ACCIARRI 00C use their measurement of the au polarization in addition to forward-backward lepton asymmetries.

<sup>&</sup>lt;sup>4</sup> ABE 95J obtain this result combining polarized Bhabha results with the  $A_{LR}$  measurement of ABE 94C. The Bhabha results alone give  $-0.0507 \pm 0.0096 \pm 0.0020$ .

 $<sup>^2\,\</sup>mathrm{ACCIARRI}$  00C use their measurement of the  $\tau$  polarization in addition to forward-backward lepton asymmetries.

<sup>&</sup>lt;sup>3</sup> ABBIENDI 01K obtain this from an angular analysis of the muon pair asymmetry which takes into account effects of initial state radiation on an event by event basis and of initial-final state interference.

 $<sup>^2</sup>$  ACCIARRI 00C use their measurement of the au polarization in addition to forward-backward lepton asymmetries.

VALUE	EVTS	DOCUMENT ID		TECN	COMMENT
$-0.03783\pm0.00041$ O	UR FIT				
$-0.0358\ \pm0.0014$	471.3k	<sup>1</sup> ABBIENDI	010	OPAL	E <sup>ee</sup> <sub>cm</sub> = 88–94 GeV
$-0.0397\ \pm0.0020$	379.4k	<sup>2</sup> ABREU	00F	DLPH	E <sup>ee</sup> <sub>cm</sub> = 88–94 GeV
$-0.0397\ \pm0.0017$	340.8k	<sup>3</sup> ACCIARRI	<b>00</b> C	L3	E <sup>ee</sup> <sub>cm</sub> = 88–94 GeV
$-0.0383 \pm 0.0018$	500k	BARATE	<b>00</b> C	ALEP	$E_{\rm cm}^{ee} = 88-94  {\rm GeV}$

 $<sup>^1</sup>$  ABBIENDI 010 use their measurement of the au polarization in addition to the lineshape and forward-backward lepton asymmetries.

## $g_V^u$

<b>- V</b>					
VALUE	<i>EVTS</i>	DOCUMENT ID		TECN	COMMENT
0.266 ± 0.034 OUR AVE	RAGE				
$0.270 \pm 0.037$		<sup>1</sup> ANDREEV	18A		$e^{\pm}p$
$0.201\!\pm\!0.112$	156k	<sup>2</sup> ABAZOV	<b>11</b> D	D0	$E_{cm}^{p\overline{p}} = 1.97 \; TeV$
$0.24 \begin{array}{c} +0.28 \\ -0.11 \end{array}$		<sup>3</sup> LEP-SLC	06		$E_{cm}^{\mathit{ee}} = 88-94 \; GeV$
$0.399 {}^{+ 0.152}_{- 0.188} \pm 0.066$	5026	<sup>4</sup> ACOSTA	05м	CDF	$E_{cm}^{p\overline{p}} = 1.96 \; TeV$
a a M/a da nat usa th	fallowing	data for average	f:+c	limita a	to

• • • We do not use the following data for averages, fits, limits, etc. • • •

<sup>&</sup>lt;sup>2</sup>Using forward-backward lepton asymmetries.

 $<sup>^3</sup>$ ACCIARRI 00C use their measurement of the au polarization in addition to forward-backward lepton asymmetries.

<sup>&</sup>lt;sup>1</sup> ANDREEV 18A obtain this result in a combined electroweak and QCD analysis using all deep-inelastic  $e^+p$  and  $e^-p$  neutral current and charged current scattering cross sections published by the H1 Collaboration, including data with longitudinally polarized lepton beams.

 $<sup>^2</sup>$  ABAZOV 11D study  $p\overline{p}\to Z/\gamma^*\,e^+\,e^-$  events using 5 fb $^{-1}$  data at  $\sqrt{s}=1.96$  TeV. The candidate events are selected by requiring two isolated electromagnetic showers with  $E_T>25$  GeV, at least one electron in the central region and the di-electron mass in the range 50–1000 GeV. From the forward-backward asymmetry, determined as a function of the di-electron mass, they derive the axial and vector couplings of the u- and d- quarks and the value of  $\sin^2\!\theta_{eff}^\ell=0.2309\pm0.0008(\text{stat})\pm0.0006(\text{syst})$ .

<sup>&</sup>lt;sup>3</sup> LEP-SLC 06 is a combination of the results from LEP and SLC experiments using light quark tagging. s- and d-quark couplings are assumed to be identical.

<sup>&</sup>lt;sup>4</sup> ACOSTA 05M determine the forward-backward asymmetry of  $e^+e^-$  pairs produced via  $q \overline{q} \rightarrow Z/\gamma^* \rightarrow e^+e^-$  in 15 M( $e^+e^-$ ) effective mass bins ranging from 40 GeV to 600 GeV. These results are used to obtain the vector and axial-vector couplings of the Z to the light quarks, assuming the electron couplings are as predicted by the Standard Model. Higher order radiative corrections have not been taken into account.

 $<sup>^5</sup>$  ABRAMOWICZ 16A determine the  $Z^0$  couplings to u- and d-quarks using the ZEUS polarised data from Run II together with the unpolarised data from both ZEUS and H1 Collaborations for Run I and unpolarised H1 data from Run II.

 $<sup>^6</sup>$  ABT 16 determine the  $Z^0$  couplings to u- and d-quarks using the same techniques and data as ABRAMOWICZ 16A but additionally use the published H1 polarised data.

 $^7$  AKTAS 06 fit the neutral current (1.5  $\leq$  Q $^2$   $\leq$  30,000 GeV $^2$ ) and charged current (1.5  $\leq$  Q $^2$   $\leq$  15,000 GeV $^2$ ) differential cross sections. In the determination of the *u*-quark couplings the electron and *d*-quark couplings are fixed to their standard model values

VALUE	<u>EVTS</u>	DOCUMENT ID		TECN	COMMENT
$-0.38 \begin{array}{c} +0.04 \\ -0.05 \end{array}$ OUR A	/ERAGE				
$-0.488\!\pm\!0.092$		$^{ m 1}$ ANDREEV	18A		$e^{\pm}p$
$-0.351\!\pm\!0.251$	156k	<sup>2</sup> ABAZOV	<b>11</b> D	D0	$E_{CM}^{oldsymbol{p}\overline{oldsymbol{p}}}=1.97\;TeV$
$-0.33 \begin{array}{l} +0.05 \\ -0.07 \end{array}$		<sup>3</sup> LEP-SLC	06		$E_{cm}^{\mathit{ee}} = 88-94 \; GeV$
$-0.226^{+0.635}_{-0.290}{\pm0.090}$	5026	<sup>4</sup> ACOSTA	05м	CDF	$E_{cm}^{p\overline{p}} = 1.96 \; TeV$
• • • We do not use th	e following	data for averages	s, fits,	limits, e	tc. • • •
$-0.41 \begin{array}{l} +0.25 \\ -0.20 \end{array}$		<sup>5</sup> ABRAMOWIC	Z16A	ZEUS	
L O 171		_			

$-0.41   {+ 0.25 \atop - 0.20}$		<sup>5</sup> ABRAMOWI	ICZ16A	ZEUS	
$-0.503 \substack{+0.171 \\ -0.103}$		<sup>6</sup> ABT	16		
$-0.33 \pm 0.33$	1500	<sup>7</sup> AKTAS	06	H1	$e^{\pm} p  ightarrow \overline{ u}_e( u_e) X, \ \sqrt{s} pprox 300 \ { m GeV}$

<sup>&</sup>lt;sup>1</sup> ANDREEV 18A obtain this result in a combined electroweak and QCD analysis using all deep-inelastic  $e^+p$  and  $e^-p$  neutral current and charged current scattering cross sections published by the H1 Collaboration, including data with longitudinally polarized lepton beams.

 $<sup>^2</sup>$  ABAZOV 11D study  $p\overline{p}\to Z/\gamma^*\,e^+\,e^-$  events using 5 fb $^{-1}$  data at  $\sqrt{s}=1.96$  TeV. The candidate events are selected by requiring two isolated electromagnetic showers with  $E_T>25$  GeV, at least one electron in the central region and the di-electron mass in the range 50–1000 GeV. From the forward-backward asymmetry, determined as a function of the di-electron mass, they derive the axial and vector couplings of the u- and d- quarks and the value of  $\sin^2\!\theta_{eff}^\ell=0.2309\pm0.0008(\text{stat})\pm0.0006(\text{syst}).$ 

<sup>&</sup>lt;sup>3</sup>LEP-SLC 06 is a combination of the results from LEP and SLC experiments using light quark tagging. s- and d-quark couplings are assumed to be identical.

<sup>&</sup>lt;sup>4</sup> ACOSTA 05M determine the forward-backward asymmetry of  $e^+e^-$  pairs produced via  $q \overline{q} \to Z/\gamma^* \to e^+e^-$  in 15 M( $e^+e^-$ ) effective mass bins ranging from 40 GeV to 600 GeV. These results are used to obtain the vector and axial-vector couplings of the Z to the light quarks, assuming the electron couplings are as predicted by the Standard Model. Higher order radiative corrections have not been taken into account.

 $<sup>^5</sup>$  ABRAMOWICZ 16A determine the  $Z^0$  couplings to u- and d-quarks using the ZEUS polarised data from Run II together with the unpolarised data from both ZEUS and H1 Collaborations for Run I and unpolarised H1 data from Run II.

 $<sup>^6</sup>$  ABT 16 determine the  $Z^0$  couplings to u- and d-quarks using the same techniques and data as ABRAMOWICZ 16A but additionally use the published H1 polarised data.

<sup>&</sup>lt;sup>7</sup> AKTAS 06 fit the neutral current (1.5  $\leq$  Q<sup>2</sup>  $\leq$  30,000 GeV<sup>2</sup>) and charged current (1.5  $\leq$  Q<sup>2</sup>  $\leq$  15,000 GeV<sup>2</sup>) differential cross sections. In the determination of the *d*-quark couplings the electron and *u*-quark couplings are fixed to their standard model values.

#### Z AXIAL-VECTOR COUPLINGS

These quantities are the effective axial-vector couplings of the Z to charged leptons and quarks. Their magnitude is derived from a measurement of the Z lineshape and the forward-backward lepton asymmetries as a function of energy around the Z mass. The relative sign among the vector to axialvector couplings is obtained from a measurement of the Z asymmetry parameters,  $A_{\mathbf{e}}$ ,  $A_{\mu}$ , and  $A_{\tau}$ . By convention the sign of  $g_{\Delta}^{\mathbf{e}}$  is fixed to be negative (and opposite to that of  $g^{
u_e}$  obtained using  $u_e$  scattering measurements). For the light quarks, the sign of the couplings is assigned consistently with this assumption. The LEP/SLD-based fit values quoted below correspond to global nine- or five-parameter fits to lineshape, lepton forward-backward asymmetry, and  $A_e,~A_{\mu},~{\rm and}~A_{\tau}$  measurements. See the note "The Z boson" and ref. LEP-SLC 06 for details. Where  $p\overline{p}$  and ep data is quoted, OUR FIT value corresponds to a weighted average of this with the LEP/SLD fit result.

$\mathcal{E}_{A}$					
VALUE	<b>EVTS</b>	DOCUMENT ID		TECN	COMMENT
$-0.50111\pm0.00035$ OUR FI	Т				
$-0.528$ $\pm 0.123$ $\pm 0.059$	5026	$^{ m 1}$ ACOSTA	05м	CDF	$E_{cm}^{ar{p}} = 1.96 \; TeV$
$-0.50062 \pm 0.00062$	137.0k	<sup>2</sup> ABBIENDI	010	OPAL	<i>E</i> <sup>ee</sup> <sub>cm</sub> = 88–94 GeV
$-0.5015 \pm 0.0007$	124.4k	<sup>3</sup> ACCIARRI	<b>00</b> C	L3	Eee = 88-94 GeV

 $<sup>^{1}</sup>$  ACOSTA 05M determine the forward-backward asymmetry of  $e^{+}e^{-}$  pairs produced via  $q \overline{q} \to Z/\gamma^* \to e^+ e^-$  in 15 M( $e^+ e^-$ ) effective mass bins ranging from 40 GeV to 600 GeV. These results are used to obtain the vector and axial–vector couplings of the Z to  $e^+e^-$ , assuming the quark couplings are as predicted by the standard model. Higher order radiative corrections have not been taken into account. ABBIENDI 010 use their measurement of the  $\tau$  polarization in addition to the lineshape

BARATE

00C ALEP  $E_{cm}^{ee} = 88-94 \text{ GeV}$ 

Created: 12/4/2023 14:09

 $E_{cm}^{ee} = 91.31 \text{ GeV}$ 

95J SLD

and forward-backward lepton asymmetries.

 $^3$ ACCIARRI 00C use their measurement of the au polarization in addition to forwardbackward lepton asymmetries.

 $^4$  ABE 95J obtain this result combining polarized Bhabha results with the  $A_{LR}$  measurement of ABE 94C. The Bhabha results alone give  $-0.4968 \pm 0.0039 \pm 0.0027$ .

## $g^{\mu}_{A}$

 $-0.50166 \pm 0.00057$ 

 $-0.4977 \pm 0.0045$ 

VALUE	<u>EVTS</u>	DOCUMENT ID		TECN	COMMENT
$-0.50120\pm0.00054$ C	UR FIT				
$-0.50117\!\pm\!0.00099$	182.8k	$^{ m 1}$ ABBIENDI	010	OPAL	<i>E</i> <sup>ee</sup> <sub>cm</sub> = 88−94 GeV
$-0.5009 \pm 0.0014$	113.4k	<sup>2</sup> ACCIARRI	<b>00</b> C	L3	<i>E</i> <sup>ee</sup> <sub>cm</sub> = 88−94 GeV
$-0.50046\pm0.00093$		BARATE	<b>00</b> C	ALEP	E <sup>ee</sup> <sub>cm</sub> = 88–94 GeV
• • • We do not use	the following	g data for averages	s, fits,	limits, e	etc. • • •
$-0.520 \pm 0.015$	66143	<sup>3</sup> ABBIENDI	01K	OPAL	$E_{\rm cm}^{\rm ee} = 89 - 93 \; {\rm GeV}$

 $<sup>^1</sup>$ ABBIENDI 010 use their measurement of the au polarization in addition to the lineshape and forward-backward lepton asymmetries.

 $<sup>^2</sup>$ ACCIARRI 00C use their measurement of the au polarization in addition to forwardbackward lepton asymmetries.

 $<sup>^3</sup>$  ABBIENDI  $^{01}$ K obtain this from an angular analysis of the muon pair asymmetry which takes into account effects of initial state radiation on an event by event basis and of initial-final state interference.

~ /1					
VALUE	EVTS	DOCUMENT ID		TECN	COMMENT
$-0.50204\pm0.00064$ O	UR FIT				
$-0.50165\pm0.00124$	151.5k	<sup>1</sup> ABBIENDI	010	OPAL	E <sup>ee</sup> <sub>cm</sub> = 88–94 GeV
$-0.5023\ \pm0.0017$	103.0k	<sup>2</sup> ACCIARRI	<b>00</b> C	L3	E <sup>ee</sup> <sub>cm</sub> = 88–94 GeV
$-0.50216 \pm 0.00100$		BARATE	<b>00</b> C	ALEP	$E_{\rm cm}^{ee} = 88-94 \; {\rm GeV}$

 $<sup>^1</sup>$ ABBIENDI 010 use their measurement of the au polarization in addition to the lineshape and forward-backward lepton asymmetries.

## $g_A^\ell$

<u>VALUE</u>	<u>EVTS</u>	DOCUMENT ID		TECN	COMMENT
$-0.50123\pm0.00026$ O	UR FIT				
$-0.50089 \pm 0.00045$	471.3k	<sup>1</sup> ABBIENDI	010	OPAL	E <sup>ee</sup> <sub>cm</sub> = 88–94 GeV
$-0.5007\ \pm0.0005$	379.4k	ABREU	00F	DLPH	E <sup>ee</sup> <sub>cm</sub> = 88–94 GeV
$-0.50153 \pm 0.00053$	340.8k	<sup>2</sup> ACCIARRI	<b>00</b> C	L3	E <sup>ee</sup> <sub>cm</sub> = 88–94 GeV
$-0.50150\pm0.00046$	500k	BARATE	<b>00</b> C	ALEP	E <sup>ee</sup> <sub>cm</sub> = 88–94 GeV

 $<sup>^1</sup>$ ABBIENDI 010 use their measurement of the au polarization in addition to the lineshape and forward-backward lepton asymmetries.

## щu

 $0.57 \pm 0.08$ 

<b>g A</b> VALUE	<u>EVTS</u>	DOCUMENT ID		TECN	COMMENT
$0.519^{+0.028}_{-0.033}$ OUR AVE	RAGE				
$0.548 \pm 0.036$		<sup>1</sup> ANDREEV		H1	
$0.501\!\pm\!0.110$	156k	<sup>2</sup> ABAZOV	<b>11</b> D	D0	$E_{cm}^{ar{p}}=1.97\;TeV$
$0.47 \begin{array}{l} +0.05 \\ -0.33 \end{array}$		<sup>3</sup> LEP-SLC	06		$E_{cm}^{\mathit{ee}} = 88-94 \; GeV$
$0.441^{igoplus 0.207}_{-0.173}\!\pm\!0.067$	5026	<sup>4</sup> ACOSTA	05м	CDF	$E_{cm}^{p\overline{p}} = 1.96 \; TeV$
• • • We do not use th	e following	data for averages	s, fits,	limits, e	etc. • • •
$0.50 \begin{array}{l} +0.12 \\ -0.05 \end{array}$		<sup>5</sup> ABRAMOWIC	Z16A	ZEUS	
$0.532 ^{igoplus 0.107}_{-0.063}$		<sup>6</sup> ABT	16		

 $e^{\pm} p \rightarrow \overline{\nu}_e(\nu_e) X$ ,  $\sqrt{s} \approx 300 \text{ GeV}$  $^{
m 1}$  ANDREEV 18A obtain this result in a combined electroweak and QCD analysis using all deep-inelastic  $e^+p$  and  $e^-p$  neutral current and charged current scattering cross sections published by the H1 Collaboration, including data with longitudinally polarized

06

Created: 12/4/2023 14:09

<sup>7</sup> AKTAS

1500

 $<sup>^2</sup>$ ACCIARRI 00C use their measurement of the  $\tau$  polarization in addition to forwardbackward lepton asymmetries.

 $<sup>^2</sup>$ ACCIARRI 00C use their measurement of the au polarization in addition to forwardbackward lepton asymmetries.

<sup>&</sup>lt;sup>2</sup> ABAZOV 11D study  $p\overline{p} \rightarrow Z/\gamma^* e^+ e^-$  events using 5 fb<sup>-1</sup> data at  $\sqrt{s} = 1.96$  TeV. The candidate events are selected by requiring two isolated electromagnetic showers with  $E_T > 25$  GeV, at least one electron in the central region and the di-electron mass in the range 50–1000 GeV. From the forward-backward asymmetry, determined as a function of the di-electron mass, they derive the axial and vector couplings of the u- and d- quarks and the value of  $\sin^2\!\theta_{eff}^\ell = 0.2309 \pm 0.0008 (\mathrm{stat}) \pm 0.0006 (\mathrm{syst})$  .

- <sup>3</sup> LEP-SLC 06 is a combination of the results from LEP and SLC experiments using light quark tagging. s- and d-quark couplings are assumed to be identical.
- <sup>4</sup> ACOSTA 05M determine the forward-backward asymmetry of  $e^+e^-$  pairs produced via  $q \overline{q} \to Z/\gamma^* \to e^+e^-$  in 15 M( $e^+e^-$ ) effective mass bins ranging from 40 GeV to 600 GeV. These results are used to obtain the vector and axial-vector couplings of the Z to the light quarks, assuming the electron couplings are as predicted by the Standard Model. Higher order radiative corrections have not been taken into account.
- $^5$  ABRAMOWICZ 16A determine the  $Z^0$  couplings to u- and d-quarks using the ZEUS polarised data from Run II together with the unpolarised data from both ZEUS and H1 Collaborations for Run I and unpolarised H1 data from Run II.
- $^6$  ABT 16 determine the  $Z^0$  couplings to u- and d-quarks using the same techniques and data as ABRAMOWICZ 16A but additionally use the published H1 polarised data.
- $^7$  AKTAS 06 fit the neutral current (1.5  $\leq$  Q $^2$   $\leq$  30,000 GeV $^2$ ) and charged current (1.5  $\leq$  Q $^2$   $\leq$  15,000 GeV $^2$ ) differential cross sections. In the determination of the u-quark couplings the electron and d-quark couplings are fixed to their standard model values.

## $g_A^d$

VALUE	<b>EVTS</b>	DOCUMENT ID		TECN	COMMENT
$-0.527^{+0.040}_{-0.028}$ OUR A	/ERAGE				
$-0.619\!\pm\!0.108$		<sup>1</sup> ANDREEV	18A		$e^{\pm}p$
$-0.497\!\pm\!0.165$	156k	<sup>2</sup> ABAZOV	<b>11</b> D	D0	$E_{cm}^{ar{p}}=1.97\;TeV$
$-0.52 \begin{array}{c} +0.05 \\ -0.03 \end{array}$		<sup>3</sup> LEP-SLC	06		$E_{cm}^{\mathit{ee}} = 88-94 \; GeV$
$-0.016^{+0.346}_{-0.536}{\pm}0.091$	5026	<sup>4</sup> ACOSTA	05м	CDF	$E_{cm}^{p\overline{p}} = 1.96 \; TeV$

• • We do not use the following data for averages, fits, limits, etc.

$-0.56 \begin{array}{l} +0.41 \\ -0.15 \end{array}$		<sup>5</sup> ABRAMOWIC	<b>Z16</b> A	ZEUS	
$-0.409 ^{+0.373}_{-0.213}$		<sup>6</sup> ABT	16		
$-0.80 \pm 0.24$	1500	<sup>7</sup> AKTAS	06	H1	$e^{\pm} p \rightarrow \overline{\nu}_e(\nu_e) X$ , $\sqrt{s} \approx 300 \text{ GeV}$

- <sup>1</sup> ANDREEV 18A obtain this result in a combined electroweak and QCD analysis using all deep-inelastic  $e^+p$  and  $e^-p$  neutral current and charged current scattering cross sections published by the H1 Collaboration, including data with longitudinally polarized lepton beams.
- $^2$  ABAZOV 11D study  $p\overline{p}\to Z/\gamma^*\,e^+\,e^-$  events using 5 fb $^{-1}$  data at  $\sqrt{s}=1.96$  TeV. The candidate events are selected by requiring two isolated electromagnetic showers with  $E_T>25$  GeV, at least one electron in the central region and the di-electron mass in the range 50–1000 GeV. From the forward-backward asymmetry, determined as a function of the di-electron mass, they derive the axial and vector couplings of the u- and d- quarks and the value of  $\sin^2\!\theta_{eff}^\ell=0.2309\pm0.0008(\text{stat})\pm0.0006(\text{syst}).$
- <sup>3</sup> LEP-SLC 06 is a combination of the results from LEP and SLC experiments using light quark tagging. s- and d-quark couplings are assumed to be identical.
- <sup>4</sup> ACOSTA 05M determine the forward-backward asymmetry of  $e^+e^-$  pairs produced via  $q\,\overline{q} \to Z/\gamma^* \to e^+e^-$  in 15 M( $e^+e^-$ ) effective mass bins ranging from 40 GeV to 600 GeV. These results are used to obtain the vector and axial-vector couplings of the Z to the light quarks, assuming the electron couplings are as predicted by the Standard Model. Higher order radiative corrections have not been taken into account.
- $^5$  ABRAMOWICZ 16A determine the  $Z^0$  couplings to  $\it u\text{-}$  and  $\it d\text{-}quarks$  using the ZEUS polarised data from Run II together with the unpolarised data from both ZEUS and H1 Collaborations for Run I and unpolarised H1 data from Run II.

 $^6$  ABT 16 determine the  $Z^0$  couplings to u- and d-quarks using the same techniques and data as ABRAMOWICZ 16A but additionally use the published H1 polarised data.

 $^7$  AKTAS 06 fit the neutral current (1.5  $\leq$  Q $^2$   $\leq$  30,000 GeV $^2$ ) and charged current (1.5  $\leq$  Q $^2$   $\leq$  15,000 GeV $^2$ ) differential cross sections. In the determination of the d-quark couplings the electron and u-quark couplings are fixed to their standard model values

#### Z COUPLINGS TO NEUTRAL LEPTONS

Averaging over neutrino species, the invisible Z decay width determines the effective neutrino coupling  $g^{\nu\ell}$ . For  $g^{\nu}e$  and  $g^{\nu\mu}$ ,  $\nu_e e$  and  $\nu_\mu e$  scattering results are combined with  $g^e_A$  and  $g^e_V$  measurements at the Z mass to obtain  $g^{\nu}e$  and  $g^{\nu\mu}$  following NOVIKOV 93C.

$g^{ u_\ell}$			
VALUE	DOCUMENT ID		COMMENT
$0.50076 \pm 0.00076$	<sup>1</sup> LEP-SLC	06	$E_{cm}^{ee} = 88-94 \; GeV$
$^{ m 1}$ From invisible $Z$ -decay v	width.		
$g^{ u_{f e}}$			
VALUE	DOCUMENT ID	TECN	COMMENT
$0.528 \pm 0.085$	<sup>1</sup> VILAIN 94	CHM2	2 From $\nu_{\mu}  e$ and $\nu_{e}  e$ scattering
$^{1}$ VILAIN 94 derive this $^{1.05}_{-0.18}^{+0.15}$ .	value from their valu	e of g	$g^{ u\mu}$ and their ratio $g^{ u}{}^{ ho}/g^{ u\mu} =$
<b>8</b> <sup>\(\nu_\mu\)</sup>	DOCUMENT ID		TECN COMMENT
VALUE	<u>DOCUMENT ID</u>		TECN COMMENT
$0.502 \pm 0.017$	<sup>1</sup> VILAIN	94	CHM2 From $\nu_{\mu} e$ scattering

 $^1$  VILAIN 94 derive this value from their measurement of the couplings  $g_A^{e\,\nu_\mu}=-0.503\pm0.017$  and  $g_V^{e\,\nu_\mu}=-0.035\pm0.017$  obtained from  $\nu_\mu\,e$  scattering. We have re-evaluated this value using the current PDG values for  $g_A^e$  and  $g_V^e$ .

#### Z ASYMMETRY PARAMETERS

For each fermion-antifermion pair coupling to the Z these quantities are defined as

$$A_f = \frac{2g_V^f g_A^f}{(g_V^f)^2 + (g_A^f)^2}$$

where  $g_V^f$  and  $g_A^f$  are the effective vector and axial-vector couplings. For their relation to the various lepton asymmetries see the note "The Z boson" and ref. LEP-SLC 06.

Ae

Using polarized beams, this quantity can also be measured as  $(\sigma_L - \sigma_R)/(\sigma_L + \sigma_R)$ , where  $\sigma_L$  and  $\sigma_R$  are the  $e^+e^-$  production cross sections for Z bosons produced with left-handed and right-handed electrons respectively.

Created: 12/4/2023 14:09

https://pdg.lbl.gov Page 42

<u>VALUE</u>	<b>EVTS</b>	DOCUMENT ID		TECN	COMMENT
0.1515±0.0019 OUR AVER	AGE				
$0.1454 \pm 0.0108 \pm 0.0036$	144810	$^{ m 1}$ ABBIENDI	010	OPAL	E <sup>ee</sup> <sub>cm</sub> = 88–94 GeV
$0.1516 \pm 0.0021$	559000	<sup>2</sup> ABE	<b>01</b> B	SLD	$E_{\rm cm}^{\it ee}=91.24~{\rm GeV}$
$0.1504 \pm 0.0068 \pm 0.0008$		<sup>3</sup> HEISTER	01	ALEP	E <sup>ee</sup> <sub>cm</sub> = 88–94 GeV
$0.1382\!\pm\!0.0116\!\pm\!0.0005$	105000	<sup>4</sup> ABREU	00E	DLPH	E <sup>ee</sup> <sub>cm</sub> = 88–94 GeV
$0.1678 \pm 0.0127 \pm 0.0030$	137092	<sup>5</sup> ACCIARRI	98н	L3	E <sup>ee</sup> <sub>cm</sub> = 88–94 GeV
$0.162\ \pm0.041\ \pm0.014$	89838	<sup>6</sup> ABE	97	SLD	$E_{\mathrm{cm}}^{\mathrm{ee}} = 91.27 \; \mathrm{GeV}$
$0.202\ \pm0.038\ \pm0.008$		<sup>7</sup> ABE	95J	SLD	$E_{\rm cm}^{ee} = 91.31 \; {\rm GeV}$

 $<sup>^1</sup>$  ABBIENDI 010 fit for  $A_{\rm e}$  and  $A_{\tau}$  from measurements of the  $\tau$  polarization at varying  $\tau$  production angles. The correlation between  $A_{\rm e}$  and  $A_{\tau}$  is less than 0.03.

<sup>&</sup>lt;sup>7</sup>ABE 95J obtain this result from polarized Bhabha scattering.



This quantity is directly extracted from a measurement of the left-right forward-backward asymmetry in  $\mu^+\mu^-$  production at SLC using a polarized electron beam. This double asymmetry eliminates the dependence on the Z-e-e coupling parameter  $A_e$ .

VALUE	<u>EVTS</u>	DOCUMENT ID		TECN	COMMENT
$0.142 \pm 0.015$	16844	<sup>1</sup> ABE	<b>01</b> B	SLD	E <sup>ee</sup> <sub>cm</sub> = 91.24 GeV

• • • We do not use the following data for averages, fits, limits, etc. • • •

$$0.153\pm0.012$$
 1.7M  $^2$  AAD 15BT ATLS  $E_{\mathsf{cm}}^{pp}=7$  TeV

 $<sup>^2</sup>$  ABE 01B use the left-right production and left-right forward-backward decay asymmetries in leptonic Z decays to obtain a value of 0.1544  $\pm$  0.0060. This is combined with left-right production asymmetry measurement using hadronic Z decays (ABE 00B) to obtain the quoted value.

<sup>&</sup>lt;sup>3</sup> HEISTER 01 obtain this result fitting the  $\tau$  polarization as a function of the polar production angle of the  $\tau$ .

ABREU 00E obtain this result fitting the  $\tau$  polarization as a function of the polar  $\tau$  production angle. This measurement is a combination of different analyses (exclusive  $\tau$  decay modes, inclusive hadronic 1-prong reconstruction, and a neural network analysis).

<sup>&</sup>lt;sup>5</sup> Derived from the measurement of forward-backward au polarization asymmetry.

<sup>&</sup>lt;sup>6</sup> ABE 97 obtain this result from a measurement of the observed left-right charge asymmetry,  $A_Q^{\rm obs}=0.225\pm0.056\pm0.019$ , in hadronic Z decays. If they combine this value of  $A_Q^{\rm obs}$  with their earlier measurement of  $A_{LR}^{\rm obs}$  they determine  $A_e$  to be 0.1574  $\pm$  0.0197  $\pm$  0.0067 independent of the beam polarization.

<sup>&</sup>lt;sup>1</sup>ABE 01B obtain this direct measurement using the left-right production and left-right forward-backward polar angle asymmetries in  $\mu^+\mu^-$  decays of the Z boson obtained with a polarized electron beam.

<sup>&</sup>lt;sup>2</sup>AAD 15BT study  $pp \to Z \to \ell^+\ell^-$  events where  $\ell$  is an electron or a muon in the dilepton mass region 70–1000 GeV. The background in the Z peak region is estimated to be < 1% for the muon channel. The muon asymmetry parameter is derived from the measured forward-backward asymmetry assuming the value of the quark asymmetry parameter from the SM. For this reason it is not used in the average.

### $A_{\tau}$

The LEP Collaborations derive this quantity from the measurement of the  $\tau$  polarization in  $Z \to \tau^+ \tau^-$ . The SLD Collaboration directly extracts this quantity from its measured left-right forward-backward asymmetry in  $Z \to \tau^+ \tau^-$  produced using a polarized  $e^-$  beam. This double asymmetry eliminates the dependence on the Z-e-e coupling parameter  $A_e$ .

VALUE	<u>EVTS</u>	DOCUMENT ID		TECN	COMMENT					
0.143 ±0.004 OUR AVERAGE										
$0.1456 \pm 0.0076 \pm 0.0057$	144810	<sup>1</sup> ABBIENDI	010	OPAL	$E_{cm}^{ee} = 88-94 \; GeV$					
$0.136 \pm 0.015$	16083	<sup>2</sup> ABE	<b>01</b> B	SLD	$E_{cm}^{\mathit{ee}} = 91.24 \; GeV$					
$0.1451 \pm 0.0052 \pm 0.0029$		<sup>3</sup> HEISTER	01	ALEP	$E_{\rm cm}^{\it ee}=$ 88–94 GeV					
$0.1359 \pm 0.0079 \pm 0.0055$	105000	<sup>4</sup> ABREU	00E	DLPH	Eee = 88-94 GeV					
$0.1476 \pm 0.0088 \pm 0.0062$	137092	ACCIARRI	98н	L3	$E_{\rm cm}^{\it ee} = 88 - 94 \; {\rm GeV}$					

 $<sup>^1</sup>$  ABBIENDI 010 fit for  $A_e$  and  $A_\tau$  from measurements of the  $\tau$  polarization at varying  $\tau$  production angles. The correlation between  $A_e$  and  $A_\tau$  is less than 0.03.

### $A_s$

The SLD Collaboration directly extracts this quantity by a simultaneous fit to four measured s-quark polar angle distributions corresponding to two states of  $e^-$  polarization (positive and negative) and to the  $K^+$   $K^-$  and  $K^\pm$   $K^0_S$  strange particle tagging modes in the hadronic final states.

VALUE	<b>EVTS</b>	DOCUMENT ID		TECN	COMMENT	
$0.895 \pm 0.066 \pm 0.062$	2870	<sup>1</sup> ABE	00D	SLD	$E_{cm}^{ee} = 91.2 \text{ GeV}$	

<sup>&</sup>lt;sup>1</sup> ABE 00D tag  $Z \to s\bar{s}$  events by an absence of B or D hadrons and the presence in each hemisphere of a high momentum  $K^{\pm}$  or  $K_{S}^{0}$ .

### $A_c$

This quantity is directly extracted from a measurement of the left-right forward-backward asymmetry in  $c\overline{c}$  production at SLC using polarized electron beam. This double asymmetry eliminates the dependence on the Z-e-e coupling parameter  $A_e$ . OUR FIT is obtained by a simultaneous fit to several c- and b-quark measurements as explained in the note "The Z boson" and ref. LEP-SLC 06.

VALUE	DOCUMENT ID		TECN	COMMENT
$0.670 \pm 0.027$ OUR FIT				
$0.6712 \pm 0.0224 \pm 0.0157$	$^{ m 1}$ ABE	05	SLD	$E_{cm}^{ee} = 91.24 \; GeV$
• • • We do not use the follow	ing data for aver	ages, fits,	limits,	etc. • • •
$0.583 \pm 0.055 \pm 0.055$	<sup>2</sup> ABE	<b>02</b> G	SLD	$E_{\rm cm}^{\it ee}=91.24~{\rm GeV}$
$0.688 \pm 0.041$	<sup>3</sup> ABE	<b>01</b> C	SLD	$E_{cm}^{ee} = 91.25 \text{ GeV}$

<sup>&</sup>lt;sup>1</sup> ABE 05 use hadronic Z decays collected during 1996–98 to obtain an enriched sample of  $c\overline{c}$  events tagging on the invariant mass of reconstructed secondary decay vertices. The charge of the underlying c-quark is obtained with an algorithm that takes into account the net charge of the vertex as well as the charge of tracks emanating from the vertex and

<sup>&</sup>lt;sup>2</sup>ABE 01B obtain this direct measurement using the left-right production and left-right forward-backward polar angle asymmetries in  $\tau^+\tau^-$  decays of the Z boson obtained with a polarized electron beam.

<sup>&</sup>lt;sup>3</sup>HEISTER 01 obtain this result fitting the  $\tau$  polarization as a function of the polar production angle of the  $\tau$ .

ABREU 00E obtain this result fitting the  $\tau$  polarization as a function of the polar  $\tau$  production angle. This measurement is a combination of different analyses (exclusive  $\tau$  decay modes, inclusive hadronic 1-prong reconstruction, and a neural network analysis).

identified as kaons. This yields (9970 events)  $A_{C}=0.6747\pm0.0290\pm0.0233$ . Taking into account all correlations with earlier results reported in ABE 02G and ABE 01C, they obtain the quoted overall SLD result.

 $^2$  ABE 02G tag b and c quarks through their semileptonic decays into electrons and muons. A maximum likelihood fit is performed to extract simultaneously  $A_b$  and  $A_{\rm C}$ .

<sup>3</sup> ABE 01C tag  $Z \to c \overline{c}$  events using two techniques: exclusive reconstruction of  $D^{*+}$ ,  $D^+$  and  $D^0$  mesons and the soft pion tag for  $D^{*+} \to D^0 \pi^+$ . The large background from D mesons produced in  $b \overline{b}$  events is separated efficiently from the signal using precision vertex information. When combining the  $A_c$  values from these two samples, care is taken to avoid double counting of events common to the two samples, and common systematic errors are properly taken into account.

### $A_b$

This quantity is directly extracted from a measurement of the left-right forward-backward asymmetry in  $b\overline{b}$  production at SLC using polarized electron beam. This double asymmetry eliminates the dependence on the Z-e-e coupling parameter  $A_e$ . OUR FIT is obtained by a simultaneous fit to several c- and b-quark measurements as explained in the note "The Z boson" and ref. LEP-SLC 06.

as explained in the note. The 2 boson and ref. EE1 -5EC oo.								
<u>VALUE</u>	<b>EVTS</b>	<b>DOCUMENT</b>	ID	TECN	COMMENT			
0.923 ±0.020 OUR FIT	Γ							
$0.9170 \pm 0.0147 \pm 0.0145$		<sup>1</sup> ABE	05	SLD	$E_{\mathrm{cm}}^{\mathrm{ee}} = 91.24 \; \mathrm{GeV}$			
• • • We do not use the	following	g data for averag	es, fits, li	mits, etc	5. ● ● ●			
$0.907\ \pm0.020\ \pm0.024$	48028	<sup>2</sup> ABE	03F	SLD	$E_{\rm cm}^{\rm ee}=91.24~{\rm GeV}$			
$0.919\ \pm0.030\ \pm0.024$		<sup>3</sup> ABE	<b>02</b> G	SLD	$E_{\mathrm{cm}}^{\mathrm{ee}} = 91.24 \; \mathrm{GeV}$			
$0.855\ \pm0.088\ \pm0.102$	7473	<sup>4</sup> ABE	99L	SLD	$E_{ m cm}^{\it ee}=91.27~{ m GeV}$			

 $^1$  ABE 05 use hadronic Z decays collected during 1996–98 to obtain an enriched sample of  $b\,\overline{b}$  events tagging on the invariant mass of reconstructed secondary decay vertices. The charge of the underlying b–quark is obtained with an algorithm that takes into account the net charge of the vertex as well as the charge of tracks emanating from the vertex and identified as kaons. This yields (25917 events)  $A_b=0.9173\pm0.0184\pm0.0173.$  Taking into account all correlations with earlier results reported in ABE 03F, ABE 02G and ABE 99L, they obtain the quoted overall SLD result.

 $^2$  ABE 03F obtain an enriched sample of  $b\overline{b}$  events tagging on the invariant mass of a 3-dimensional topologically reconstructed secondary decay. The charge of the underlying b quark is obtained using a self-calibrating track-charge method. For the 1996–1998 data sample they measure  $A_b=0.906\pm0.022\pm0.023$ . The value quoted here is obtained combining the above with the result of ABE 98I (1993–1995 data sample).

<sup>3</sup> ABE 02G tag b and c quarks through their semileptonic decays into electrons and muons. A maximum likelihood fit is performed to extract simultaneously  $A_b$  and  $A_c$ .

<sup>4</sup> ABE 99L obtain an enriched sample of  $b\overline{b}$  events tagging with an inclusive vertex mass cut. For distinguishing b and  $\overline{b}$  quarks they use the charge of identified  $K^{\pm}$ .

### TRANSVERSE SPIN CORRELATIONS IN $Z \rightarrow \tau^+ \tau^-$

The correlations between the transverse spin components of  $\tau^+\tau^-$  produced in Z decays may be expressed in terms of the vector and axial-vector couplings:

$$\begin{split} C_{TT} &= \frac{|g_A^{\tau}|^2 - |g_V^{\tau}|^2}{|g_A^{\tau}|^2 + |g_V^{\tau}|^2} \\ C_{TN} &= -2 \frac{|g_A^{\tau}| |g_V^{\tau}|}{|g_A^{\tau}|^2 + |g_V^{\tau}|^2} \sin(\Phi_{g_V^{\tau}} - \Phi_{g_A^{\tau}}) \end{split}$$

https://pdg.lbl.gov

Page 45

 $C_{TT}$  refers to the transverse-transverse (within the collision plane) spin correlation and  $C_{TN}$  refers to the transverse-normal (to the collision plane) spin correlation.

The longitudinal au polarization  $P_{ au} (= -A_{ au})$  is given by:

$$P_{\tau} = -2 \frac{|g_A^{\tau}||g_V^{\tau}|}{|g_A^{\tau}|^2 + |g_V^{\tau}|^2} \cos(\Phi_{g_V^{\tau}} - \Phi_{g_A^{\tau}})$$

Here  $\Phi$  is the phase and the phase difference  $\Phi_{{\mathcal g}_V^{\mathcal T}} - \Phi_{{\mathcal g}_A^{\mathcal T}}$  can be obtained using both the measurements of  $\mathcal C_{TN}$  and  $\mathcal P_{\mathcal T}.$ 

$c_{TT}$					
VALUE	<u>EVTS</u>	DOCUMENT ID		TECN	COMMENT
$1.01\pm0.12$ OUR AVERA	AGE				
$0.87 \pm 0.20 {+0.10 \atop -0.12}$	9.1k	ABREU	<b>97</b> G	DLPH	E <sup>ee</sup> <sub>cm</sub> = 91.2 GeV
$1.06\!\pm\!0.13\!\pm\!0.05$	120k	BARATE	<b>97</b> D	ALEP	E <sup>ee</sup> <sub>cm</sub> = 91.2 GeV
$C_{TN}$					
VALUE	<u>EVTS</u>	DOCUMENT ID		TECN	COMMENT
$0.08 \pm 0.13 \pm 0.04$	120k	<sup>l</sup> BARATE	<b>97</b> D	ALEP	E <sup>ee</sup> <sub>cm</sub> = 91.2 GeV

 $<sup>^1</sup>$  BARATE 97D combine their value of  $C_{TN}$  with the world average  $P_{\tau}=-0.140\pm0.007$  to obtain  $\tan(\Phi_{g_{\Lambda}^{\tau}}-\Phi_{g_{\Lambda}^{\tau}})=-0.57\pm0.97.$ 

### FORWARD-BACKWARD $e^+e^- \rightarrow f\overline{f}$ CHARGE ASYMMETRIES

These asymmetries are experimentally determined by tagging the respective lepton or quark flavor in  $e^+\,e^-$  interactions. Details of heavy flavor (c- or b-quark) tagging at LEP are described in the note on "The Z boson" and ref. LEP-SLC 06. The Standard Model predictions for LEP data have been (re)computed using the ZFITTER package (version 6.36) with input parameters  $M_Z{=}91.187~{\rm GeV},~M_{\rm top}{=}174.3~{\rm GeV},~M_{\rm Higgs}{=}150~{\rm GeV},~\alpha_s{=}0.119,~\alpha^{(5)}~(M_Z){=}~1/128.877$  and the Fermi constant  $G_F{=}~1.16637\times 10^{-5}~{\rm GeV}^{-2}$  (see the note on "The Z boson" for references). For non-LEP data the Standard Model predictions are as given by the authors of the respective publications.

# - $A^{(0,e)}_{FB}$ CHARGE ASYMMETRY IN $e^+\,e^ightarrow~e^+\,e^-$ -

OUR FIT is obtained using the fit procedure and correlations as determined by the LEP Electroweak Working Group (see the note "The Z boson" and ref. LEP-SLC 06). For the Z peak, we report the pole asymmetry defined by  $(3/4)A_e^2$  as determined by the nine-parameter fit to cross-section and lepton forward-backward asymmetry data.

ASYMMETRY (%)	STD. MODEL	$\frac{\sqrt{s}}{(\text{GeV})}$	DOCUMENT ID		TECN
1.45±0.25 OUR FIT					
$0.89\!\pm\!0.44$	1.57	91.2	<sup>1</sup> ABBIENDI	01A	OPAL
$1.71 \pm 0.49$	1.57	91.2	ABREU	00F	DLPH
$1.06 \pm 0.58$	1.57	91.2	ACCIARRI	<b>00</b> C	L3
$1.88 \pm 0.34$	1.57	91.2	<sup>2</sup> BARATE	00C	ALEP

 $<sup>^1</sup>$  ABBIENDI 01A error includes approximately 0.38 due to statistics, 0.16 due to event selection systematics, and 0.18 due to the theoretical uncertainty in  $\it t$ -channel prediction.

# $A_{FB}^{(0,\mu)}$ CHARGE ASYMMETRY IN $e^+e^- ightarrow \ \mu^+\mu^-$

OUR FIT is obtained using the fit procedure and correlations as determined by the LEP Electroweak Working Group (see the note "The Z boson" and ref. LEP-SLC 06). For the Z peak, we report the pole asymmetry defined by  $(3/4)A_eA_\mu$  as determined by the nine-parameter fit to cross-section and lepton forward-backward asymmetry data.

ASYMMETRY (%)	STD. MODEL	$\frac{\sqrt{s}}{(\text{GeV})}$	DOCUMENT ID		TECN
1.69 $\pm$ 0.13 OUR FIT			_		
$1.59 \pm 0.23$	1.57	91.2	<sup>1</sup> ABBIENDI	01A	OPAL
$1.65 \pm 0.25$	1.57	91.2	ABREU	00F	DLPH
$1.88 \pm 0.33$	1.57	91.2	ACCIARRI	<b>00</b> C	L3
$1.71 \pm 0.24$	1.57	91.2	<sup>2</sup> BARATE	00C	ALEP
• • • We do not use the follow	wing data for	averages, fi	ts, limits, etc. • •	•	
$9 \pm 30$	-1.3	20	<sup>3</sup> ABREU	95M	DLPH
$7 \pm 26$	-8.3	40	<sup>3</sup> ABREU	95M	DLPH
$-11$ $\pm 33$	-24.1	57	<sup>3</sup> ABREU	95M	DLPH
$-62 \pm 17$	-44.6	69	<sup>3</sup> ABREU	95M	DLPH
$-56$ $\pm 10$	-63.5	79	<sup>3</sup> ABREU	95M	DLPH
$-13$ $\pm$ 5	-34.4	87.5	<sup>3</sup> ABREU	95M	DLPH
$-29.0 \ \ ^{+}_{-}\ \ ^{5.0}_{4.8}\ \ \pm 0.5$	-32.1	56.9	<sup>4</sup> ABE	901	VNS
$-~9.9~\pm~1.5~\pm0.5$	-9.2	35	HEGNER	90	JADE
$0.05 \pm 0.22$	0.026	91.14	<sup>5</sup> ABRAMS	<b>89</b> D	MRK2
$-43.4 \pm 17.0$	-24.9	52.0	<sup>6</sup> BACALA	89	AMY
$-11.0 \pm 16.5$	-29.4	55.0	<sup>6</sup> BACALA	89	AMY
$-30.0 \pm 12.4$	-31.2	56.0	<sup>6</sup> BACALA	89	AMY
$-46.2 \pm 14.9$	-33.0	57.0	<sup>6</sup> BACALA	89	AMY
$-29$ $\pm 13$	-25.9	53.3	ADACHI	88C	TOPZ
$+$ 5.3 $\pm$ 5.0 $\pm$ 0.5	-1.2	14.0	ADEVA	88	MRKJ
$-10.4 \pm 1.3 \pm 0.5$	-8.6	34.8	ADEVA	88	MRKJ
$-12.3 \pm 5.3 \pm 0.5$	-10.7	38.3	ADEVA	88	MRKJ
$-15.6~\pm~3.0~\pm0.5$	-14.9	43.8	ADEVA	88	MRKJ
$-\ 1.0\ \pm\ 6.0$	-1.2	13.9	BRAUNSCH	88D	TASS
$-$ 9.1 $\pm$ 2.3 $\pm$ 0.5	-8.6	34.5	BRAUNSCH	88D	TASS
$-10.6 \ \ ^{+}_{-} \ \ ^{2.2}_{2.3} \ \pm 0.5$	-8.9	35.0	BRAUNSCH	88D	TASS

 $<sup>^2</sup>$  BARATE 00C error includes approximately 0.31 due to statistics, 0.06 due to experimental systematics, and 0.13 due to the theoretical uncertainty in t-channel prediction.

$-17.6 \ \ \begin{array}{c} + \ 4.4 \\ - \ 4.3 \end{array} \pm 0.5$	-15.2	43.6	BRAUNSCH	88D	TASS
$-$ 4.8 $\pm$ 6.5 $\pm$ 1.0	-11.5	39	BEHREND	87c	CELL
$-18.8~\pm~4.5~\pm1.0$	-15.5	44	BEHREND	87C	CELL
$+ 2.7 \pm 4.9$	-1.2	13.9	BARTEL	86C	JADE
$-11.1 \pm 1.8 \pm 1.0$	-8.6	34.4	BARTEL	86C	JADE
$-17.3 \pm 4.8 \pm 1.0$	-13.7	41.5	BARTEL	86C	JADE
$-22.8 \pm 5.1 \pm 1.0$	-16.6	44.8	BARTEL	8 <b>6</b> C	JADE
$-$ 6.3 $\pm$ 0.8 $\pm$ 0.2	-6.3	29	ASH	85	MAC
$-$ 4.9 $\pm$ 1.5 $\pm$ 0.5	-5.9	29	DERRICK	85	HRS
$-$ 7.1 $\pm$ 1.7	-5.7	29	LEVI	83	MRK2
$-16.1 \pm 3.2$	-9.2	34.2	BRANDELIK	82C	TASS

<sup>&</sup>lt;sup>1</sup> ABBIENDI 01A error is almost entirely on account of statistics.

# - $A_{FB}^{(0, au)}$ CHARGE ASYMMETRY IN $e^+e^ightarrow~ au^+ au^-$

OUR FIT is obtained using the fit procedure and correlations as determined by the LEP Electroweak Working Group (see the note "The Z boson" and ref. LEP-SLC 06). For the Z peak, we report the pole asymmetry defined by  $(3/4)A_{\rho}A_{\tau}$  as determined by the nine-parameter fit to cross-section and lepton forward-backward asymmetry data.

ACM METRY (0/)	STD.	$\sqrt{s}$	DOGUMENT ID		TECH
ASYMMETRY (%)	MODEL	(GeV)	DOCUMENT ID		<u>TECN</u>
1.88± 0.17 OUR FIT			1		0.044
$1.45 \pm 0.30$	1.57	91.2	<sup>1</sup> ABBIENDI	01A	OPAL
$2.41 \pm 0.37$	1.57	91.2	ABREU	00F	DLPH
$2.60 \pm 0.47$	1.57	91.2	ACCIARRI	00C	L3
$1.70 \pm 0.28$	1.57	91.2	<sup>2</sup> BARATE	00C	ALEP
• • • We do not use the follo	wing data fo	r averages,	fits, limits, etc. • •	• •	
$-32.8 \ \ ^{+}_{-} \ \ ^{6.4}_{6.2} \ \ \pm 1.5$	-32.1	56.9	<sup>3</sup> ABE	901	VNS
$-$ 8.1 $\pm$ 2.0 $\pm$ 0.6	-9.2	35	HEGNER	90	JADE
$-18.4\ \pm 19.2$	-24.9	52.0	<sup>4</sup> BACALA	89	AMY
$-17.7 \pm 26.1$	-29.4	55.0	<sup>4</sup> BACALA	89	AMY
$-45.9\ \pm 16.6$	-31.2	56.0	<sup>4</sup> BACALA	89	AMY
$-49.5 \pm 18.0$	-33.0	57.0	<sup>4</sup> BACALA	89	AMY
$-20 \pm 14$	-25.9	53.3	ADACHI	<b>88</b> C	TOPZ
$-10.6~\pm~3.1~\pm1.5$	-8.5	34.7	ADEVA	88	MRKJ
$-$ 8.5 $\pm$ 6.6 $\pm$ 1.5	-15.4	43.8	ADEVA	88	MRKJ
$-$ 6.0 $\pm$ 2.5 $\pm$ 1.0	8.8	34.6	BARTEL	85F	JADE
$-11.8 \pm 4.6 \pm 1.0$	14.8	43.0	BARTEL	85F	JADE
$-$ 5.5 $\pm$ 1.2 $\pm$ 0.5	-0.063	29.0	FERNANDEZ	85A	MAC
$-$ 4.2 $\pm$ 2.0	0.057	29	LEVI	83	MRK2

<sup>&</sup>lt;sup>2</sup>BARATE 00C error is almost entirely on account of statistics.

<sup>&</sup>lt;sup>3</sup> ABREU 95M perform this measurement using radiative muon-pair events associated with high-energy isolated photons.

<sup>&</sup>lt;sup>4</sup> ABE 90I measurements in the range 50  $\leq \sqrt{s} \leq$  60.8 GeV. <sup>5</sup> ABRAMS 89D asymmetry includes both 9  $\mu^+\mu^-$  and 15  $\tau^+\tau^-$  events.

<sup>&</sup>lt;sup>6</sup>BACALA 89 systematic error is about 5%.

$-10.3 \pm 5.2$	-9.2	34.2	BEHREND	82	CELL
$-$ 0.4 $\pm$ 6.6	-9.1	34.2	BRANDELIK	82C	TASS

<sup>&</sup>lt;sup>1</sup> ABBIENDI 01A error includes approximately 0.26 due to statistics and 0.14 due to event selection systematics.

# 

For the Z peak, we report the pole asymmetry defined by  $(3/4)A_\ell^2$  as determined by the five-parameter fit to cross-section and lepton forward-backward asymmetry data assuming lepton universality. For details see the note "The Z boson" and ref. LEP-SLC 06.

ASYMMETRY (%)	STD. MODEL	$\sqrt{s}$ (GeV)	DOCUMENT ID		TECN
1.71±0.10 OUR FIT					
$1.45 \pm 0.17$	1.57	91.2	$^{ m 1}$ abbiendi	01A	OPAL
$1.87 \pm 0.19$	1.57	91.2	ABREU	00F	DLPH
$1.92 \pm 0.24$	1.57	91.2	ACCIARRI	00C	L3
$1.73 \pm 0.16$	1.57	91.2	<sup>2</sup> BARATE	<b>00</b> C	ALEP

 $<sup>^{1}</sup>$  ABBIENDI 01A error includes approximately 0.15 due to statistics, 0.06 due to event selection systematics, and 0.03 due to the theoretical uncertainty in t-channel prediction.

# ——— $A_{FB}^{(0,u)}$ CHARGE ASYMMETRY IN $e^+e^- ou u \overline{u}$

ASYMMETRY (%)	STD. MODEL	$\frac{\sqrt{s}}{(\text{GeV})}$	DOCUMENT ID	TECN
$4.0\pm6.7\pm2.8$	7.2	91.2	<sup>1</sup> ACKERSTAFF 97T	OPAL

<sup>&</sup>lt;sup>1</sup> ACKERSTAFF 97T measure the forward-backward asymmetry of various fast hadrons made of light quarks. Then using SU(2) isospin symmetry and flavor independence for down and strange quarks authors solve for the different quark types.

# $A^{(0,s)}_{FB}$ CHARGE ASYMMETRY IN $e^+e^ightarrow~s\overline{s}$

The s-quark asymmetry is derived from measurements of the forward-backward asymmetry of fast hadrons containing an s quark.

ASYMMETRY (%)	STD. MODEL	$\frac{\sqrt{s}}{(\text{GeV})}$	DOCUMENT ID	TECN
9.8 ±1.1 OUR AVERAGE				
$10.08 \pm 1.13 \pm 0.40$	10.1	91.2	<sup>1</sup> ABREU 00B	DLPH
$6.8 \pm 3.5 \pm 1.1$	10.1	91.2	<sup>2</sup> ACKERSTAFF 97T	OPAL

<sup>&</sup>lt;sup>1</sup> ABREU 00B tag the presence of an *s* quark requiring a high-momentum-identified charged kaon. The *s*-quark pole asymmetry is extracted from the charged-kaon asymmetry taking the expected *d*- and *u*-quark asymmetries from the Standard Model and using the measured values for the *c*- and *b*-quark asymmetries.

<sup>&</sup>lt;sup>2</sup> BARATE 00C error includes approximately 0.26 due to statistics and 0.11 due to experimental systematics.

 $<sup>^3</sup>$  ABE 901 measurements in the range 50  $\leq \sqrt{s} \leq$  60.8 GeV.

<sup>&</sup>lt;sup>4</sup>BACALA 89 systematic error is about 5%.

<sup>&</sup>lt;sup>2</sup> BARATE 00C error includes approximately 0.15 due to statistics, 0.04 due to experimental systematics, and 0.02 due to the theoretical uncertainty in *t*-channel prediction.

<sup>2</sup> ACKERSTAFF 97T measure the forward-backward asymmetry of various fast hadrons made of light quarks. Then using SU(2) isospin symmetry and flavor independence for down and strange quarks authors solve for the different quark types. The value reported here corresponds then to the forward-backward asymmetry for "down-type" quarks.

# 

OUR FIT, which is obtained by a simultaneous fit to several c- and b-quark measurements as explained in the note "The Z boson" and ref. LEP-SLC 06, refers to the  $\boldsymbol{Z}$  pole asymmetry. The experimental values, on the other hand, correspond to the measurements carried out at the respective energies.

ASYMMETRY (%) 7.07± 0.35 OUR FIT	STD. MODEL	$\frac{\sqrt{s}}{(\text{GeV})}$	DOCUMENT ID		TECN
$6.31\pm\ 0.93\pm0.65$	6.35	91.26	<sup>1</sup> ABDALLAH	04F	DLPH
$5.68\pm\ 0.54\pm0.39$	6.3	91.25	<sup>2</sup> ABBIENDI	03P	OPAL
$6.45\pm 0.57\pm 0.37$	6.10	91.21	<sup>3</sup> HEISTER	02H	ALEP
$6.59 \pm 0.94 \pm 0.35$	6.2	91.235	<sup>4</sup> ABREU	99Y	DLPH
$6.3 \pm 0.9 \pm 0.3$	6.1	91.22	<sup>5</sup> BARATE	980	ALEP
$6.3 \pm 1.2 \pm 0.6$	6.1	91.22	<sup>6</sup> ALEXANDER	97c	OPAL
$8.3 \pm 3.8 \pm 2.7$	6.2	91.24	<sup>7</sup> ADRIANI	92D	L3
• • We do not use the follow	-			•	
	-3.5	89.43	<sup>1</sup> ABDALLAH	045	DLDII
$3.1 \pm 3.5 \pm 0.5$			<sup>1</sup> ABDALLAH	04F 04F	DLPH
$11.0 \pm 2.8 \pm 0.7$	12.3	92.99	<sup>2</sup> ABBIENDI	04F 03P	DLPH OPAL
$-6.8 \pm 2.5 \pm 0.9$	-3.0	89.51	<sup>2</sup> ABBIENDI	03P	OPAL
$14.6 \pm 2.0 \pm 0.8$	12.2	92.95	<sup>3</sup> HEISTER		
$-12.4 \pm 15.9 \pm 2.0$	-9.6	88.38	<sup>3</sup> HEISTER	02H	ALEP
$-2.3 \pm 2.6 \pm 0.2$	-3.8	89.38		02H	ALEP
$-0.3 \pm 8.3 \pm 0.6$	0.9	90.21	3 HEISTER	02H	ALEP
$10.6 \pm 7.7 \pm 0.7$	9.6	92.05	3 HEISTER	02H	ALEP
$11.9 \pm 2.1 \pm 0.6$	12.2	92.94	3 HEISTER	02H	ALEP
$12.1 \pm 11.0 \pm 1.0$	14.2	93.90	<sup>3</sup> HEISTER	02H	ALEP
$-4.96\pm3.68\pm0.53$	-3.5	89.434	<sup>4</sup> ABREU	99Y	DLPH
$11.80 \pm 3.18 \pm 0.62$	12.3	92.990	<sup>4</sup> ABREU	99Y	DLPH
$-1.0 \pm 4.3 \pm 1.0$	-3.9	89.37	<sup>5</sup> BARATE	980	ALEP
$11.0 \pm 3.3 \pm 0.8$	12.3	92.96	<sup>5</sup> BARATE	980	ALEP
$3.9 \pm 5.1 \pm 0.9$	-3.4	89.45	6 ALEXANDER	97C	OPAL
$15.8 \pm 4.1 \pm 1.1$	12.4	93.00	<sup>6</sup> ALEXANDER	97C	OPAL
$-12.9 \pm 7.8 \pm 5.5$	-13.6	35	BEHREND	<b>90</b> D	CELL
$7.7 \pm 13.4 \pm 5.0$	-22.1	43	BEHREND	<b>90</b> D	CELL
$-12.8 \pm 4.4 \pm 4.1$	-13.6	35	ELSEN	90	JADE
$-10.9 \pm 12.9 \pm 4.6$	-23.2	44	ELSEN	90	JADE
$-14.9 \pm 6.7$	-13.3	35	OULD-SAADA	89	JADE

<sup>&</sup>lt;sup>1</sup> ABDALLAH 04F tag b- and c-quarks using semileptonic decays combined with charge flow information from the hemisphere opposite to the lepton. Enriched samples of  $c\overline{c}$  and  $b\overline{b}$  events are obtained using lifetime information.

<sup>&</sup>lt;sup>2</sup> ABBIENDI 03P tag heavy flavors using events with one or two identified leptons. This allows the simultaneous fitting of the b and c quark forward-backward asymmetries as well as the average  $B^0$ - $\overline{B}^0$  mixing.

# 

OUR FIT, which is obtained by a simultaneous fit to several c- and b-quark measurements as explained in the note "The Z boson" and ref. LEP-SLC 06, refers to the  $\boldsymbol{Z}$  pole asymmetry. The experimental values, on the other hand, correspond to the measurements carried out at the respective energies.

ASYMMETRY (%)	STD. MODEL	$\sqrt{s}$ (GeV)	DOCUMENT ID		TECN
9.92± 0.16 OUR FIT					
$9.58 \pm \ 0.32 \pm \ 0.14$	9.68	91.231	<sup>1</sup> ABDALLAH	05	DLPH
$10.04 \pm \ 0.56 \pm \ 0.25$	9.69	91.26	<sup>2</sup> ABDALLAH	04F	DLPH
$9.72 \pm \ 0.42 \pm \ 0.15$	9.67	91.25	<sup>3</sup> ABBIENDI	<b>03</b> P	OPAL
$9.77 \pm \ 0.36 \pm \ 0.18$	9.69	91.26	<sup>4</sup> ABBIENDI	021	OPAL
$9.52 \pm \ 0.41 \pm \ 0.17$	9.59	91.21	<sup>5</sup> HEISTER	02H	ALEP
$10.00 \pm \ 0.27 \pm \ 0.11$	9.63	91.232	<sup>6</sup> HEISTER	<b>01</b> D	ALEP
$7.62 \pm \ 1.94 \pm \ 0.85$	9.64	91.235	<sup>7</sup> ABREU	99Y	DLPH
$9.60 \pm \ 0.66 \pm \ 0.33$	9.69	91.26	<sup>8</sup> ACCIARRI	<b>99</b> D	L3
$9.31 \pm \ 1.01 \pm \ 0.55$	9.65	91.24	<sup>9</sup> ACCIARRI	<b>98</b> U	L3
$9.4 \pm 2.7 \pm 2.2$	9.61	91.22	<sup>10</sup> ALEXANDER	97c	OPAL
• • • We do not use the follow	ving data for	averages, fi	ts, limits, etc. • •	•	
$6.37 \pm \ 1.43 \pm \ 0.17$	5.8	89.449	<sup>1</sup> ABDALLAH	05	DLPH
$10.41 \pm \ 1.15 \pm \ 0.24$	12.1	92.990	<sup>1</sup> ABDALLAH	05	DLPH
$6.7 \pm 2.2 \pm 0.2$	5.7	89.43	<sup>2</sup> ABDALLAH	04F	DLPH
$11.2 \pm 1.8 \pm 0.2$	12.1	92.99	<sup>2</sup> ABDALLAH	04F	DLPH
$4.7~\pm~1.8~\pm~0.1$	5.9	89.51	<sup>3</sup> ABBIENDI	<b>03</b> P	OPAL
$10.3 \pm 1.5 \pm 0.2$	12.0	92.95	<sup>3</sup> ABBIENDI	<b>03</b> P	OPAL
$5.82 \pm \ 1.53 \pm \ 0.12$	5.9	89.50	<sup>4</sup> ABBIENDI	021	OPAL
$12.21 \pm \ 1.23 \pm \ 0.25$	12.0	92.91	<sup>4</sup> ABBIENDI	021	OPAL
$-13.1 \pm 13.5 \pm 1.0$	3.2	88.38	<sup>5</sup> HEISTER	02H	ALEP
$5.5~\pm~1.9~\pm~0.1$	5.6	89.38	<sup>5</sup> HEISTER	02H	ALEP
$-$ 0.4 $\pm$ 6.7 $\pm$ 0.8	7.5	90.21	<sup>5</sup> HEISTER	02H	ALEP
$11.1 \pm 6.4 \pm 0.5$	11.0	92.05	<sup>5</sup> HEISTER	02H	ALEP
$10.4 \pm 1.5 \pm 0.3$	12.0	92.94	<sup>5</sup> HEISTER	02H	ALEP
$13.8 \pm 9.3 \pm 1.1$	12.9	93.90	<sup>5</sup> HEISTER	02H	ALEP
$4.36\pm\ 1.19\pm\ 0.11$	5.8	89.472	<sup>6</sup> HEISTER	<b>01</b> D	ALEP
$11.72 \pm \ 0.97 \pm \ 0.11$	12.0	92.950	<sup>6</sup> HEISTER	<b>01</b> D	ALEP
$5.67 \pm 7.56 \pm 1.17$	5.7	89.434	<sup>7</sup> ABREU	99Y	DLPH
$8.82\pm \ 6.33\pm \ 1.22$	12.1	92.990	<sup>7</sup> ABREU	99Y	DLPH

 $<sup>^3</sup>$  HEISTER 02H measure simultaneously b and c quark forward-backward asymmetries using their semileptonic decays to tag the quark charge. The flavor separation is obtained with a discriminating multivariate analysis.

<sup>&</sup>lt;sup>4</sup> ABREU 99Y tag  $Z \to b\overline{b}$  and  $Z \to c\overline{c}$  events by an exclusive reconstruction of several D meson decay modes ( $D^{*+}$ ,  $D^0$ , and  $D^+$  with their charge-conjugate states).

<sup>&</sup>lt;sup>5</sup>BARATE 980 tag  $Z \rightarrow c\overline{c}$  events requiring the presence of high-momentum reconstructed  $D^{*+}$ ,  $D^+$ , or  $D^0$  mesons.

<sup>&</sup>lt;sup>6</sup> ALEXANDER 97C identify the b and c events using a  $D/D^*$  tag.

<sup>&</sup>lt;sup>7</sup> ADRIANI 92D use both electron and muon semileptonic decays.

$6.11 \pm~2.93 \pm$	0.43	5.9		<sup>8</sup> ACCIARRI	99D	L3
$13.71 \pm~2.40 \pm$	0.44	12.2		<sup>8</sup> ACCIARRI	<b>99</b> D	L3
$4.95\!\pm5.23\!\pm$	0.40	5.8		<sup>9</sup> ACCIARRI	<b>98</b> U	L3
$11.37 \pm 3.99 \pm$	0.65	12.1		<sup>9</sup> ACCIARRI	<b>98</b> U	L3
$-$ 8.6 $\pm 10.8$ $\pm$	2.9	5.8		O ALEXANDER	97C	OPAL
$-$ 2.1 $\pm$ 9.0 $\pm$	2.6	12.1	93.00	<sup>0</sup> ALEXANDER	97c	OPAL
$-71$ $\pm 34$ $\stackrel{+}{-}$	7 8	-58	58.3	SHIMONAKA	91	TOPZ
$-22.2~\pm~7.7~\pm$	3.5	-26.0	35	BEHREND	<b>90</b> D	CELL
						CELL
$-49.1 \pm 16.0 \pm$	5.0	-39.7	43	BEHREND	<b>90</b> D	CELL
$-49.1 \pm 16.0 \pm \\ -28 \pm 11$	5.0	-39.7 -23	43 35	BEHREND BRAUNSCH	90D 90	TASS
$-28 \pm 11$	4.8	-23	35	BRAUNSCH	90	TASS
$\begin{array}{cccc} -28 & \pm 11 \\ -16.6 & \pm 7.7 & \pm \\ -33.6 & \pm 22.2 & \pm \end{array}$	4.8	-23 -24.3	35 35	BRAUNSCH ELSEN	90 90	TASS JADE
$\begin{array}{ccccc} -28 & \pm 11 \\ -16.6 & \pm 7.7 & \pm \\ -33.6 & \pm 22.2 & \pm \end{array}$	4.8 5.2 3.5	-23 -24.3 -39.9	35 35 44	BRAUNSCH ELSEN ELSEN	90 90 90	TASS JADE JADE

- <sup>1</sup> ABDALLAH 05 obtain an enriched samples of  $b\bar{b}$  events using lifetime information. The quark (or antiquark) charge is determined with a neural network using the secondary vertex charge, the jet charge and particle identification.
- <sup>2</sup> ABDALLAH 04F tag b- and c-quarks using semileptonic decays combined with charge flow information from the hemisphere opposite to the lepton. Enriched samples of  $c\overline{c}$  and  $b\overline{b}$  events are obtained using lifetime information.
- <sup>3</sup>ABBIENDI 03P tag heavy flavors using events with one or two identified leptons. This allows the simultaneous fitting of the b and c quark forward-backward asymmetries as well as the average  $B^0-\overline{B}^0$  mixing.
- <sup>4</sup> ABBIENDI 02I tag  $Z^0 \rightarrow b\overline{b}$  decays using a combination of secondary vertex and lepton tags. The sign of the *b*-quark charge is determined using an inclusive tag based on jet, vertex, and kaon charges.
- $^{5}$  HEISTER 02H measure simultaneously b and c quark forward-backward asymmetries using their semileptonic decays to tag the quark charge. The flavor separation is obtained with a discriminating multivariate analysis.
- <sup>6</sup> HEISTER 01D tag  $Z \rightarrow b\overline{b}$  events using the impact parameters of charged tracks complemented with information from displaced vertices, event shape variables, and lepton identification. The *b*-quark direction and charge is determined using the hemisphere charge method along with information from fast kaon tagging and charge estimators of primary and secondary vertices. The change in the quoted value due to variation of  $A_{FB}^c$  and  $R_b$  is given as +0.103 ( $A_{FB}^c 0.0651$ ) -0.440 ( $R_b 0.21585$ ).
- <sup>7</sup> ABREU 99Y tag  $Z \rightarrow b\overline{b}$  and  $Z \rightarrow c\overline{c}$  events by an exclusive reconstruction of several D meson decay modes ( $D^{*+}$ ,  $D^0$ , and  $D^+$  with their charge-conjugate states).
- $^8$  ACCIARRI 99D tag  $Z\to b\overline{b}$  events using high p and p\_T leptons. The analysis determines simultaneously a mixing parameter  $\chi_b=0.1192\pm0.0068\pm0.0051$  which is used to correct the observed asymmetry.
- <sup>9</sup> ACCIARRI 980 tag  $Z \rightarrow b\overline{b}$  events using lifetime and measure the jet charge using the hemisphere charge.
- <sup>10</sup> ALEXANDER 97C identify the b and c events using a  $D/D^*$  tag.

### CHARGE ASYMMETRY IN $e^+e^- \rightarrow q\overline{q}$

Summed over five lighter flavors.

Experimental and Standard Model values are somewhat event-selection dependent. Standard Model expectations contain some assumptions on  $B^0$ - $\overline{B}^0$  mixing and on other electroweak parameters.

ASYMMETRY (%)	STD. MODEL	$\frac{\sqrt{s}}{(\text{GeV})}$	DOCUMENT ID		TECN
ullet $ullet$ We do not use the follow	ving data for	averages, fit	s, limits, etc. • •	• •	
$-\ 0.76\pm0.12\pm0.15$			<sup>1</sup> ABREU	921	DLPH
$4.0 \pm 0.4 \pm 0.63$	4.0	91.3	<sup>2</sup> ACTON	92L	OPAL
$9.1\ \pm 1.4\ \pm 1.6$	9.0	57.9	ADACHI	91	TOPZ
$-0.84\pm0.15\pm0.04$		91	DECAMP	<b>91</b> B	ALEP
$8.3 \pm 2.9 \pm 1.9$	8.7	56.6	STUART	90	AMY
$11.4 \pm 2.2 \pm 2.1$	8.7	57.6	ABE	89L	VNS
$6.0 \pm 1.3$	5.0	34.8	GREENSHAW	89	JADE
$8.2 \pm 2.9$	8.5	43.6	GREENSHAW	89	JADE

<sup>&</sup>lt;sup>1</sup>ABREU 921 has 0.14 systematic error due to uncertainty of quark fragmentation.

### CHARGE ASYMMETRY IN $p\overline{p} \rightarrow Z \rightarrow e^+e^-$

ASYMMETRY (%)	STD. MODEL	$\frac{\sqrt{s}}{(\text{GeV})}$	DOCUMENT IL	)	TECN
• • • We do not use the follow	wing data for	r averages,	fits, limits, etc.	• • •	
$5.2 \!\pm\! 5.9 \!\pm\! 0.4$		91	ABE	91E	CDF

### ANOMALOUS $ZZ\gamma$ , $Z\gamma\gamma$ , AND ZZV COUPLINGS

Revised September 2013 by M.W. Grünewald (U. College Dublin and U. Ghent) and A. Gurtu (Formerly Tata Inst.).

In on-shell  $Z\gamma$  production, deviations from the Standard Model for the  $Z\gamma\gamma^*$  and  $Z\gamma Z^*$  couplings may be described in terms of eight parameters,  $h_i^V$  ( $i=1,4;\ V=\gamma,Z$ ) [1]. The parameters  $h_i^\gamma$  describe the  $Z\gamma\gamma^*$  couplings and the parameters  $h_i^Z$  the  $Z\gamma Z^*$  couplings. In this formalism  $h_1^V$  and  $h_2^V$  lead to CP-violating and  $h_3^V$  and  $h_4^V$  to CP-conserving effects. All these anomalous contributions to the cross section increase rapidly with center-of-mass energy. In order to ensure unitarity,

 $<sup>^2</sup>$  ACTON 92L use the weight function method on 259k selected  $Z\to$  hadrons events. The systematic error includes a contribution of 0.2 due to  $B^0$ – $\overline B^0$  mixing effect, 0.4 due to Monte Carlo (MC) fragmentation uncertainties and 0.3 due to MC statistics. ACTON 92L derive a value of  $\sin^2\!\theta_W^{\rm eff}$  to be 0.2321  $\pm$  0.0017  $\pm$  0.0028.

these parameters are usually described by a form-factor representation,  $h_i^V(s) = h_{i\circ}^V/(1+s/\Lambda^2)^n$ , where  $\Lambda$  is the energy scale for the manifestation of a new phenomenon and n is a sufficiently large power. By convention one uses n=3 for  $h_{1,3}^V$  and n=4 for  $h_{2,4}^V$ . Usually limits on  $h_i^V$ 's are put assuming some value of  $\Lambda$ , sometimes  $\infty$ .

In on-shell ZZ production, deviations from the Standard Model for the  $ZZ\gamma^*$  and  $ZZZ^*$  couplings may be described by means of four anomalous couplings  $f_i^V$   $(i=4,5;V=\gamma,Z)$  [2]. As above, the parameters  $f_i^{\gamma}$  describe the  $ZZ\gamma^*$  couplings and the parameters  $f_i^Z$  the  $ZZZ^*$  couplings. The anomalous couplings  $f_5^V$  lead to violation of C and P symmetries while  $f_4^V$  introduces CP violation. Also here, formfactors depending on a scale  $\Lambda$  are used.

All these couplings  $h_i^V$  and  $f_i^V$  are zero at tree level in the Standard Model; they are measured in  $e^+e^-$ ,  $p\bar{p}$  and pp collisions at LEP, Tevatron and LHC.

#### References

- 1. U. Baur and E.L. Berger, Phys. Rev. **D47**, 4889 (1993).
- 2. K. Hagiwara *et al.*, Nucl. Phys. **B282**, 253 (1987).

 $h_i^V$ 

Combining the LEP-2 results taking into account the correlations, the following 95% CL limits are derived [SCHAEL 13A]:

$$\begin{array}{lll} -0.12 < h_1^Z < +0.11, & -0.07 < h_2^Z < +0.07, \\ -0.19 < h_3^Z < +0.06, & -0.04 < h_4^Z < +0.13, \\ -0.05 < h_1^\gamma < +0.05, & -0.04 < h_2^\gamma < +0.02, \\ -0.05 < h_3^\gamma < +0.00, & +0.01 < h_4^\gamma < +0.05. \end{array}$$

Some of the recent results from the Tevatron and LHC experiments individually surpass the combined LEP-2 results in precision (see below).

Created: 12/4/2023 14:09

VALUE DOCUMENT ID TECN COMMENT

• • • We do not use the following data for averages, fits, limits, etc. • • •

```
16Q ATLS E_{cm}^{pp} = 8 \text{ TeV}
                                                 E_{\rm cm}^{pp} = 8 \text{ TeV}
 <sup>2</sup> KHACHATRY...16AE CMS
                                                  E_{\rm cm}^{pp} = 8 \text{ TeV}
 <sup>3</sup> KHACHATRY...15AC CMS
                                                  E_{\rm cm}^{pp} = 7 \text{ TeV}
 <sup>4</sup> CHATRCHYAN 14AB CMS
                                                 E_{\rm cm}^{pp} = 7 \text{ TeV}
 5 AAD
                             13AN ATLS
                                                  E_{\rm cm}^{pp} = 7 \text{ TeV}
 <sup>6</sup> CHATRCHYAN 13BI CMS
                                                  E_{\mathsf{cm}}^{p\overline{p}} = 1.96 \; \mathsf{TeV}
 <sup>7</sup> ABAZOV
                             12s D0
                                                 E_{\rm cm}^{p\overline{p}}=1.96~{\rm TeV}
 <sup>8</sup> AALTONEN
                             11s CDF
                                                  E_{\rm cm}^{pp}=7~{\rm TeV}
 <sup>9</sup> CHATRCHYAN 11M CMS
                                                  E_{\rm cm}^{p\overline{p}}=1.96~{\rm TeV}
<sup>10</sup> ABAZOV
                             09L D0
                                                  E_{\rm cm}^{p\overline{p}}=1.96~{\rm TeV}
<sup>11</sup> ABAZOV
                             07M D0
<sup>12</sup> ABDALLAH
                             07C DLPH E_{cm}^{ee} = 183-208 \text{ GeV}
                                                 E_{\rm cm}^{\it ee} = 183-208 \; {\rm GeV}
<sup>13</sup> ACHARD
                             04H L3
<sup>14</sup> ABBIENDI,G
                             00C OPAL E_{
m cm}^{\it ee}=189~{
m GeV}
                                                  E_{\mathsf{cm}}^{\overline{p}} = 1.8 \; \mathsf{TeV}
<sup>15</sup> ABBOTT
                             98M D0
<sup>16</sup> ABREU
                             98K DLPH E_{cm}^{ee} = 161, 172 \text{ GeV}
```

 $^1$  AAD 16Q study  $Z\gamma$  production in pp collisions. In events with no additional jets, 10268 (12738) Z decays to electron (muon) pairs are selected, with an expected background of 1291  $\pm$  340 (1537  $\pm$  408) events, as well as 1039 Z decays to neutrino pairs with an expected background of 450  $\pm$  96 events. Analyzing the photon transverse momentum distribution above 250 GeV (400 GeV) for lepton (neutrino) events, yields the 95% C.L. limits:  $-7.8\times10^{-4} < h_3^Z < 8.6\times10^{-4}, -3.0\times10^{-6} < h_4^Z < 2.9\times10^{-6}, -9.5\times10^{-4} < h_3^\gamma < 9.9\times10^{-4}, -3.2\times10^{-6} < h_4^\gamma < 3.2\times10^{-6}.$ 

 $^2$  KHACHATRYAN 16AE determine the  $Z\gamma \to \nu \overline{\nu} \gamma$  cross section by selecting events with a photon of  $E_T > 145$  GeV and  $E_T > 140$  GeV. 630 candidate events are observed with an expected SM background of  $269 \pm 26$ . The  $E_T$  spectrum of the photon is used to set 95% C.L. limits as follows:  $-1.5 \times 10^{-3} < h_3^Z < 1.6 \times 10^{-3}, -3.9 \times 10^{-6} < h_4^Z < 4.5 \times 10^{-6}, -1.1 \times 10^{-3} < h_3^\gamma < 0.9 \times 10^{-3}, -3.8 \times 10^{-6} < h_4^\gamma < 4.3 \times 10^{-6}.$ 

 $^3$  KHACHATRYAN 15AC study  $Z\gamma$  events in 8 TeV pp interactions, where the Z decays into 2 same-flavor, opposite sign leptons (e or  $\mu$ ) and a photon with  $p_T>15$  GeV. The  $p_T$  of a lepton is required to be >20 GeV/c, their effective mass >50 GeV, and the photon should have a separation  $\Delta R>0.7$  with each lepton. The observed  $p_T$  distribution of the photons is used to extract the 95% C.L. limits:  $-3.8\times 10^{-3}< h_3^Z<3.7\times 10^{-3}, -3.1\times 10^{-5}< h_4^Z<3.0\times 10^{-5}, -4.6\times 10^{-3}< h_3^\gamma<4.6\times 10^{-3}, -3.6\times 10^{-5}< h_4^N<3.5\times 10^{-5}.$ 

 $^4$  CHATRCHYAN 14AB measure  $Z\gamma$  production cross section for  ${\rm p}_T^\gamma>15$  GeV and  ${\rm R}(\ell\gamma)>0.7$ , which is the separation between the  $\gamma$  and the final state charged lepton (e or  $\mu$ ) in the azimuthal angle-pseudorapidity  $(\phi-\eta)$  plane. The di-lepton mass is required to be >50 GeV. After background subtraction the number of  $e\,e\gamma$  and  $\mu\mu\gamma$  events is determined to be  $3160\pm120$  and  $5030\pm233$  respectively, compatible with expectations from the SM. This leads to a 95% CL limits of  $-1\times10^{-2}$  <  $h_3^\gamma$  <  $1\times10^{-2}$ ,  $-9\times10^{-5}$  <  $h_4^\gamma$  <  $9\times10^{-5}$ ,  $-9\times10^{-3}$  <  $h_3^Z$  <  $9\times10^{-3}$ ,  $-8\times10^{-5}$  <  $h_4^Z$  <  $8\times10^{-5}$ , assuming  $h_1^V$  and  $h_2^V$  have SM values,  $V=\gamma$  or Z.

<sup>5</sup> AAD 13AN study  $Z\gamma$  production in pp collisions. In events with no additional jet, 1417 (2031) Z decays to electron (muon) pairs are selected, with an expected background of

- $156 \pm 54 \ (244 \pm 64)$  events, as well as  $662 \ Z$  decays to neutrino pairs with an expected background of  $302 \pm 42$  events. Analysing the photon  $p_T$  spectrum above  $100 \ \text{GeV}$  yields the 95% C.L. limts:  $-0.013 \ < \ h_3^Z \ < 0.014, \ -8.7 \times 10^{-5} \ < \ h_4^Z \ < \ 8.7 \times 10^{-5}, \ -0.015 \ < \ h_3^{\gamma} \ < 0.016, \ -9.4 \times 10^{-5} \ < \ h_4^{\gamma} \ < \ 9.2 \times 10^{-5}.$  Supersedes AAD 12BX.
- $^6$  CHATRCHYAN 13BI determine the  $Z\gamma \to \nu \overline{\nu} \gamma$  cross section by selecting events with a photon of  $E_T > 145$  GeV and a  $E_T > 130$  GeV. 73 candidate events are observed with an expected SM background of  $30.2 \pm 6.5$ . The  $E_T$  spectrum of the photon is used to set 95% C.L. limits as follows:  $\left|h_3^Z\right| < 2.7 \times 10^{-3}$ ,  $\left|h_4^Z\right| < 1.3 \times 10^{-5}$ ,  $\left|h_3^{\gamma}\right| < 2.9 \times 10^{-3}$ ,  $\left|h_4^{\gamma}\right| < 1.5 \times 10^{-5}$ .
- <sup>7</sup> ABAZOV 12S study  $Z\gamma$  production in  $p\overline{p}$  collisions at  $\sqrt{s}=1.96$  TeV using 6.2 fb<sup>-1</sup> of data where the Z decays to electron (muon) pairs and the photon has at least 10 GeV of transverse momentum. In data, 304 (308) di-electron (di-muon) events are observed with an expected background of 255 ± 16 (285 ± 24) events. Based on the photon  $p_T$  spectrum, and including also earlier data and the  $Z\to \nu\overline{\nu}$  decay mode (from ABAZOV 09L), the following 95% C.L. limits are reported:  $|h_{03}^Z|<0.026, |h_{04}^Z|<0.0013, |h_{03}^\gamma|<0.027, |h_{04}^\gamma|<0.0014$  for a form factor scale of Λ = 1.5 TeV.
- <sup>8</sup> AALTONEN 11s study  $Z\gamma$  events in  $p\overline{p}$  interactions at  $\sqrt{s}=1.96$  TeV with integrated luminosity 5.1 fb $^{-1}$  for  $Z\to e^+e^-/\mu^+\mu^-$  and 4.9 fb $^{-1}$  for  $Z\to \nu\overline{\nu}$ . For the charged lepton case, the two leptons must be of the same flavor with the transverse momentum/energy of one >20 GeV and the other >10 GeV. The isolated photon must have  $E_T>50$  GeV. They observe 91 events with 87.2  $\pm$  7.8 events expected from standard model processes. For the  $\nu\overline{\nu}$  case they require solitary photons with  $E_T>25$  GeV and missing  $E_T>25$  GeV and observe 85 events with standard model expectation of 85.9  $\pm$  5.6 events. Taking the form factor  $\Lambda=1.5$  TeV they derive 95% C.L. limits as  $|h_3^{\gamma}, Z|<0.022$  and  $|h_4^{\gamma}, Z|<0.0009$ .
- <sup>9</sup> CHATRCHYAN 11M study  $Z\gamma$  production in pp collisions at  $\sqrt{s}=7$  TeV using  $36~{\rm pb}^{-1}$  pp data, where the Z decays to  $e^+e^-$  or  $\mu^+\mu^-$ . The total cross sections are measured for photon transverse energy  $E_T^\gamma>10$  GeV and spatial separation from charged leptons in the plane of pseudo rapidity and azimuthal angle  $\Delta R(\ell,\gamma)>0.7$  with the dilepton invariant mass requirement of  $M_{\ell\ell}>50$  GeV. The number of  $e^+e^-\gamma$  and  $\mu^+\mu^-\gamma$  candidates is 81 and 90 with estimated backgrounds of  $20.5\pm2.5$  and  $27.3\pm3.2$  events respectively. The 95% CL limits for  $ZZ\gamma$  couplings are  $-0.05<\hbar_3^Z<0.06$  and  $-0.0005<\hbar_4^Z<0.0005$ , and for  $Z\gamma\gamma$  couplings are  $-0.07<\hbar_3^\gamma<0.07$  and  $-0.0005<\hbar_4^\gamma<0.0006$ .
- $^{10}$  ABAZOV 09L study  $Z\gamma,\,Z\to\,\nu\overline{\nu}$  production in  $p\overline{p}$  collisions at 1.96 TeV C.M. energy. They select 51 events with a photon of transverse energy  $E_T$  larger than 90 GeV, with an expected background of 17 events. Based on the photon  $E_T$  spectrum and including also Z decays to charged leptons (from ABAZOV 07M), the following 95% CL limits are reported:  $|h_{30}^{\gamma}|<0.033,\,|h_{40}^{\gamma}|<0.0017,\,|h_{30}^{Z}|<0.033,\,|h_{40}^{Z}|<0.0017.$
- $^{11}$  ABAZOV 07M use 968  $p\overline{p}\to {\rm e^+\,e^-/\mu^+\,\mu^-}\,\gamma X$  candidates, at 1.96 TeV center of mass energy, to tag  $p\overline{p}\to Z\gamma$  events by requiring  $E_T(\gamma)\!>\!7$  GeV, lepton-gamma separation  $\Delta {\rm R}_{\ell\gamma}\!>\!0.7$ , and di-lepton invariant mass > 30 GeV. The cross section is in agreement with the SM prediction. Using these  $Z\gamma$  events they obtain 95% C.L. limits on each  $h_i^V$ , keeping all others fixed at their SM values. They report:  $-0.083 < h_{30}^Z < 0.082$ ,  $-0.0053 < h_{40}^Z < 0.0054$ ,  $-0.085 < h_{30}^\gamma < 0.084$ ,  $-0.0053 < h_{40}^\gamma < 0.0054$ , for the form factor scale  $\Lambda\!=\!1.2$  TeV.
- <sup>12</sup> Using data collected at  $\sqrt{s}=183$ –208, ABDALLAH 07C select 1,877  $e^+e^- \to Z\gamma$  events with  $Z \to q\overline{q}$  or  $\nu\overline{\nu}$ , 171  $e^+e^- \to ZZ$  events with  $Z \to q\overline{q}$  or lepton pair

(except an explicit au pair), and 74  $e^+e^- o Z\gamma^*$  events with a  $q\overline{q}\mu^+\mu^-$  or  $q\overline{q}e^+e^$ signature, to derive 95% CL limits on  $h_i^V$ . Each limit is derived with other parameters set to zero. They report:  $-0.23 < h_1^Z < 0.23$ ,  $-0.30 < h_3^Z < 0.16$ ,  $-0.14 < h_1^{\gamma} < 0.16$  $0.14, -0.049 < h_3^{\gamma} < 0.044.$ 

- $^{13}$  ACHARD 04H select 3515  $e^+e^- o Z\gamma$  events with  $Z o q\,\overline{q}$  or  $u\,\overline{
  u}$  at  $\sqrt{s}=$  189–209 GeV to derive 95% CL limits on  $h_i^V$ . For deriving each limit the other parameters are fixed at zero. They report:  $-0.153 < h_1^Z < 0.141$ ,  $-0.087 < h_2^Z < 0.079$ , -0.220 < 0.079 $h_3^Z < 0.112, \, -0.068 < h_4^Z < 0.148, \, -0.057 < h_1^\gamma < 0.057, \, -0.050 < h_2^\gamma < 0.023,$  $-0.059 < h_3^{\gamma} < 0.004, -0.004 < h_4^{\gamma} < 0.042.$
- <sup>14</sup> ABBIENDI,G 00C study  $e^+e^- \rightarrow Z\gamma$  events (with  $Z \rightarrow q\overline{q}$  and  $Z \rightarrow \nu\overline{\nu}$ ) at 189 GeV to obtain the central values (and 95% CL limits) of these couplings:  $h_1^Z = 0.000 \pm 0.100 \; (-0.190, 0.190), \; h_2^Z = 0.000 \pm 0.068 \; (-0.128, 0.128), \; h_3^Z = 0.000 \; \pm 0.008 \; (-0.128, 0.128), \; h_3^Z = 0.0000 \; \pm 0.008 \; (-0.128, 0.128$  $-0.074^{+0.102}_{-0.103}$  (-0.269, 0.119),  $h_4^Z = 0.046 \pm 0.068$  (-0.084, 0.175),  $h_1^{\gamma} = 0.000 \pm 0.008$ 0.061 (-0.115, 0.115),  $h_2^{\gamma} = 0.000 \pm 0.041$  (-0.077, 0.077),  $h_3^{\gamma} = -0.080 + 0.039 + 0.0000$ (-0.164, -0.006),  $h_4^{\gamma} = 0.064^{+0.033}_{-0.030}$  (+0.007, +0.134). The results are derived assuming that only one coupling at a time is different from zero.
- $^{15}$  ABBOTT 98M study  $p\overline{p} \to Z\gamma + X$ , with  $Z \to e^+e^-$ ,  $\mu^+\mu^-$ ,  $\overline{
  u}
  u$  at 1.8 TeV, to obtain 95% CL limits at  $\Lambda=$  750 GeV:  $\left|h_{30}^{Z}\right|<$  0.36,  $\left|h_{40}^{Z}\right|<$  0.05 (keeping  $h_{i}^{\gamma}=$ 0), and  $|h_{30}^{\gamma}|<$  0.37,  $|h_{40}^{\gamma}|<$  0.05 (keeping  $h_i^Z=$ 0). Limits on the *CP*-violating couplings are  $|h_{10}^{Z}|<0.36,\ |h_{20}^{Z}|<0.05$  (keeping  $h_{i}^{\gamma}=0$ ), and  $|h_{10}^{\gamma}|<0.37,\ |h_{20}^{\gamma}|<0.05$  (keeping
- $^{16}$  ABREU 98K determine a 95% CL upper limit on  $\sigma(e^+e^ightarrow~\gamma+$  invisible particles) <2.5 pb using 161 and 172 GeV data. This is used to set 95% CL limits on  $\left|h_{30}^{\gamma}\right| <$  0.8 and  $|h_{30}^{Z}| < 1.3$ , derived at a scale  $\Lambda=1$  TeV and with n=3 in the form factor representation.



Combining the LEP-2 results taking into account the correlations, the following 95% CL limits are derived [SCHAEL 13A]:

$$-0.28 < f_4^Z < +0.32,$$
  $-0.34 < f_5^Z < +0.35,$   $-0.17 < f_4^{\gamma} < +0.19,$   $-0.35 < f_5^{\gamma} < +0.32.$ 

Some of the recent results from the Tevatron and LHC experiments individually surpass the combined LEP-2 results in precision (see below).

TECN COMMENT **DOCUMENT** ID

We do not use the following data for averages, fits, limits, etc.

21Q CMS  $E_{cm}^{pp} = 13 \text{ TeV}$ <sup>1</sup> SIRUNYAN <sup>2</sup> AABOUD 19AY ATLS  $E_{cm}^{pp} = 13 \text{ TeV}$  $^3$  AABOUD 18Q ATLS  $E_{\rm cm}^{pp}=13~{
m TeV}$   $^4$  SIRUNYAN 18BT CMS  $E_{\rm cm}^{pp}=13~{
m TeV}$ 18BT CMS  $E_{\mathsf{cm}}^{pp} = 13 \; \mathsf{TeV}$ <sup>5</sup> KHACHATRY...15B CMS  $E_{cm}^{pp} = 8 \text{ TeV}$ <sup>6</sup> KHACHATRY...15BC CMS  $E_{cm}^{pp} = 7$ , 8 TeV

```
      ^7 AAD
      13Z
      ATLS
      E_{\rm cm}^{pp} = 7 \, {\rm TeV}

      ^8 CHATRCHYAN 13B
      CMS
      E_{\rm cm}^{pp} = 7 \, {\rm TeV}

      ^9 SCHAEL
      09
      ALEP
      E_{\rm cm}^{ee} = 192-209 \, {\rm GeV}

      ^{10} ABAZOV
      08K
      D0
      E_{\rm cm}^{pp} = 1.96 \, {\rm TeV}

      ^{11} ABDALLAH
      07C
      DLPH
      E_{\rm cm}^{ee} = 183-208 \, {\rm GeV}

      ^{12} ABBIENDI
      04C
      OPAL

      ^{13} ACHARD
      03D
      L3
```

- $^1$  SIRUNYAN 21Q measure ZZ production where both Z bosons decay in the electron or muon channel. Analyzing the four-lepton invariant mass distribution, the following limits are derived at 95% C.L. in units of  $10^{-4}$ :  $-6.6 < f_4^Z < 6.0, -5.5 < f_5^Z < 7.5, -7.8 < f_4^\gamma < 7.1, -6.8 < f_5^\gamma < 7.5$ . This set of parameters is linearly related to a
- set of EFT parameters, resulting in the following limits at 95% C.L. in units of TeV $^{-4}$ :  $-2.3 < c_{\widetilde{B}W}/\Lambda^4 < 2.5, -1.4 < c_{WW}/\Lambda^4 < 1.2, -1.4 < c_{BW}/\Lambda^4 < 1.3, -1.2 < c_{BB}/\Lambda^4 < 1.2.$
- <sup>2</sup>AABOUD 19AY study ZZ production in the  $\ell\ell\nu\nu$  decay channel. Events with a pair of isolated high-transverse momentum charged leptons (electron pairs or muon pairs), and with large missing energy, are selected. In the data, 371 (416) di-electron (dimuon) events are found, with a total expected background of  $128\pm 8$  ( $143\pm 8$ ) events. Analysing the transverse momentum distribution of the charged dilepton system above 150 GeV, the following 95% C.L. limits are derived in units of  $10^{-3}$ :  $-1.2 < f_4^{\gamma} < 1.2 < f_$
- $1.2,\, -1.0 \, < \, f_{\, 4}^{\, Z} \, < 1.0,\, -1.2 \, < \, f_{\, 5}^{\, \gamma} \, < 1.2,\, -1.0 \, < \, f_{\, 5}^{\, Z} \, < 1.0.$
- $^3$  AABOUD 18Q study  $p\,p\to Z\,Z$  events at  $\sqrt{s}=13$  TeV with  $Z\to e^+e^-$  or  $Z\to \mu^+\mu^-$ . The number of events observed in the 4e, 2e  $2\mu$ , and 4 $\mu$  channels is 249, 465, and 303 respectively. Analysing the  $p_T$  spectrum of the leading Z boson, the following the following 95% C.L. limits are derived in units of  $10^{-4}\colon -1.8 < f_4^\gamma < 1.8$ ,
  - $-1.5 \ < \ f_{4}^{Z} \ < \ 1.5, \ -1.8 \ < \ f_{5}^{\gamma} \ < \ 1.8, \ -1.5 \ < \ f_{5}^{Z} \ < \ 1.5.$
- <sup>4</sup>SIRUNYAN 18BT study ppZZ events at  $\sqrt{s}=13$  TeV with  $Z\to e^+e^-$  or  $Z\to \mu^+\mu^-$ . The number of events observed in the 4e,  $2e2\mu$ , and  $4\mu$  channels is 220, 543 and 335 respectively. Analysing the 4-lepton invariant mass spectrum, the following 95% C.L. limits are derived in units of  $10^{-3}$ :  $-1.2 < f_4^\gamma < 1.3$ ,  $-1.2 < f_4^Z < 1.0$ ,  $-1.2 < f_5^\gamma < 1.3$ ,  $-1.0 < f_5^Z < 1.3$ .
- $^5$  KHACHATRYAN  $^{15B}$  study ZZ production in  $^{8}$  TeV  $p\,p$  collisions. In the decay modes  $ZZ\to ^{4e}$ ,  $^{4\mu}$ ,  $^{2e}2\mu$ ,  $^{54}$ ,  $^{75}$ ,  $^{148}$  events are observed, with an expected background of  $^{2.2}\pm0.9$ ,  $^{1.2}\pm0.6$ , and  $^{2.4}\pm1.0$  events, respectively. Analysing the 4-lepton invariant mass spectrum in the range from 110 GeV to 1200 GeV, the following 95% C.L. limits are obtained:  $\left|f_4^Z\right| < 0.004$ ,  $\left|f_5^Z\right| < 0.004$ ,  $\left|f_4^{\gamma}\right| < 0.005$ ,  $\left|f_5^{\gamma}\right| < 0.005$ .
- $^6$  KHACHATRYAN 15BC use the cross section measurement of the final state  $pp \to ZZ \to 2\ell 2\nu$ , ( $\ell$  being an electron or a muon) at 7 and 8 TeV to put limits on these triple gauge couplings. Effective mass of the charged lepton pair is required to be in the range 83.5–98.5 GeV and the dilepton  $p_T >$  45 GeV. The reduced missing  $E_T$  is required to be > 65 GeV, which takes into account the fake missing  $E_T$  due to detector effects.

The numbers of  $e^+e^-$  and  $\mu^+\mu^-$  events selected are 35 and 40 at 7 TeV and 176 and 271 at 8 TeV respectively. The production cross sections so obtained are in agreement with SM predictions. The following 95% C.L. limits are set:  $-0.0028 < f_A^Z < 0.0032$ ,

 $-0.0037 < f_4^{\gamma} < 0.0033, -0.0029 < f_5^{Z} < 0.0031, -0.0033 < f_5^{\gamma} < 0.0037.$  Combining with previous results (KHACHATRYAN 15B and CHATRCHYAN 13B) which include 7 TeV and 8 TeV data on the final states  $pp \to ZZ \to 2\ell 2\ell'$  where  $\ell$  and  $\ell'$  are

an electron or a muon, the best limits are  $-0.0022 < f_4^Z < 0.0026, -0.0029 < f_4^\gamma < 0.0026, -0.0023 < f_5^Z < 0.0023, -0.0026 < f_5^\gamma < 0.0027.$ 

- <sup>7</sup> AAD 13Z study ZZ production in pp collisions at  $\sqrt{s}=7$  TeV. In the  $ZZ\to \ell^+\ell^-\ell'^+\ell'^-$  final state they observe a total of 66 events with an expected background of  $0.9\pm1.3$ . In the  $ZZ\to \ell^+\ell^-\nu\nu$  final state they observe a total of 87 events with an expected background of  $46.9\pm5.2$ . The limits on anomalous TGCs are determined using the observed and expected numbers of these ZZ events binned in  $p^Z_T$ . The 95% C.L. are as follows: for form factor scale  $\Lambda=\infty$ , -0.015 <  $f^\gamma_4$  < 0.015, -0.013 <  $f^Z_4$  < 0.013, -0.016 <  $f^\gamma_5$  < 0.015, -0.013 <  $f^Z_5$  < 0.013; for form factor scale  $\Lambda=3$  TeV, -0.022 <  $f^\gamma_4$  < 0.023, -0.019 <  $f^Z_4$  < 0.019, -0.023 <  $f^\gamma_5$  < 0.023, -0.020 <  $f^Z_5$  < 0.019.
- <sup>8</sup> CHATRCHYAN 13B study ZZ production in pp collisions and select 54 ZZ candidates in the Z decay channel with electrons or muons with an expected background of  $1.4\pm0.5$  events. The resulting 95% C.L. ranges are:  $-0.013 < f_4^{\gamma} < 0.015, -0.011 < f_4^{Z} < 0.012, -0.014 < f_5^{\gamma} < 0.014, -0.012 < f_5^{Z} < 0.012.$
- <sup>9</sup> Using data collected in the center of mass energy range 192–209 GeV, SCHAEL 09 select 318  $e^+e^- \rightarrow ZZ$  events with 319.4 expected from the standard model. Using this data they derive the following 95% CL limits:  $-0.321 < f_4^{\gamma} < 0.318$ ,  $-0.534 < f_4^{Z} < 0.534$ ,  $-0.724 < f_5^{\gamma} < 0.733$ ,  $-1.194 < f_5^{Z} < 1.190$ .
- $^{10}$  ABAZOV 08K search for ZZ and  $Z\gamma^*$  events with  $1\,\mathrm{fb}^{-1}$   $p\overline{p}$  data at  $\sqrt{s}=1.96$  TeV in (ee)(ee),  $(\mu\mu)(\mu\mu)$ , (ee)( $\mu\mu$ ) final states requiring the lepton pair masses to be >30 GeV. They observe 1 event, which is consistent with an expected signal of 1.71  $\pm$  0.15 events and a background of 0.13  $\pm$  0.03 events. From this they derive the following limits, for a form factor ( $\Lambda$ ) value of 1.2 TeV:  $-0.28 < f_{40}^Z < 0.28$ ,  $-0.31 < f_{50}^Z < 0.29$ ,  $-0.26 < f_{40}^\gamma < 0.26$ ,  $-0.30 < f_{50}^\gamma < 0.28$ .
- Using data collected at  $\sqrt{s}=183$ –208 GeV, ABDALLAH 07C select 171  $\mathrm{e^+e^-} \to ZZ$  events with  $Z \to q \overline{q}$  or lepton pair (except an explicit  $\tau$  pair), and 74  $\mathrm{e^+e^-} \to Z\gamma^*$  events with a  $q \overline{q} \mu^+ \mu^-$  or  $q \overline{q} \mathrm{e^+e^-}$  signature, to derive 95% CL limits on  $f_i^V$ . Each limit is derived with other parameters set to zero. They report:  $-0.40 < f_4^Z < 0.42$ ,  $-0.38 < f_5^Z < 0.62$ ,  $-0.23 < f_4^\gamma < 0.25$ ,  $-0.52 < f_5^\gamma < 0.48$ .
- ^{12} ABBIENDI 04C study ZZ production in  $e^+e^-$  collisions in the C.M. energy range 190–209 GeV. They select 340 events with an expected background of 180 events. Including the ABBIENDI 00N data at 183 and 189 GeV (118 events with an expected background of 65 events) they report the following 95% CL limits:  $-0.45 < f_4^Z < 0.58$ ,  $-0.94 < f_5^Z < 0.25$ ,  $-0.32 < f_4^\gamma < 0.33$ , and  $-0.71 < f_5^\gamma < 0.59$ .
- $^{13}$  ACHARD 03D study Z-boson pair production in  $e^+e^-$  collisions in the C.M. energy range 200–209 GeV. They select 549 events with an expected background of 432 events. Including the ACCIARRI 99G and ACCIARRI 99O data (183 and 189 GeV respectively, 286 events with an expected background of 241 events) and the 192–202 GeV ACCIARRI 011 results (656 events, expected background of 512 events), they report the following 95% CL limits:  $-0.48 \le f_4^Z \le 0.46, -0.36 \le f_5^Z \le 1.03, -0.28 \le f_4^\gamma \le 0.28,$  and  $-0.40 \le f_5^\gamma \le 0.47.$

### ANOMALOUS W/Z QUARTIC COUPLINGS

Revised November 2015 by M.W. Grünewald (U. College Dublin) and A. Gurtu (Formerly Tata Inst.).

Quartic couplings, WWZZ,  $WWZ\gamma$ ,  $WW\gamma\gamma$ , and  $ZZ\gamma\gamma$ , were studied at LEP and Tevatron at energies at which the Standard Model predicts negligible contributions to multiboson production. Thus, to parametrize limits on these couplings, an effective theory approach is adopted which supplements the Standard Model Lagrangian with higher dimensional operators which include quartic couplings. The LEP collaborations chose the lowest dimensional representation of operators (dimension 6) which presumes the  $SU(2)\times U(1)$  gauge symmetry is broken by means other than the conventional Higgs scalar doublet [1–3]. In this representation possible quartic couplings,  $a_0, a_c, a_n$ , are expressed in terms of the following dimension-6 operators [1,2];

$$L_{6}^{0} = -\frac{e^{2}}{16\Lambda^{2}} a_{0} F^{\mu\nu} F_{\mu\nu} \vec{W}^{\alpha} \cdot \vec{W}_{\alpha}$$

$$L_{6}^{c} = -\frac{e^{2}}{16\Lambda^{2}} a_{c} F^{\mu\alpha} F_{\mu\beta} \vec{W}^{\beta} \cdot \vec{W}_{\alpha}$$

$$L_{6}^{n} = -i \frac{e^{2}}{16\Lambda^{2}} a_{n} \epsilon_{ijk} W_{\mu\alpha}^{(i)} W_{\nu}^{(j)} W^{(k)\alpha} F^{\mu\nu}$$

$$\widetilde{L}_{6}^{0} = -\frac{e^{2}}{16\Lambda^{2}} \widetilde{a}_{0} F^{\mu\nu} \widetilde{F}_{\mu\nu} \vec{W}^{\alpha} \cdot \vec{W}_{\alpha}$$

$$\widetilde{L}_{6}^{n} = -i \frac{e^{2}}{16\Lambda^{2}} \widetilde{a}_{n} \epsilon_{ijk} W_{\mu\alpha}^{(i)} W_{\nu}^{(j)} W^{(k)\alpha} \widetilde{F}^{\mu\nu}$$

where F,W are photon and W fields,  $L_6^0$  and  $L_6^c$  conserve C, P separately ( $\widetilde{L}_6^0$  conserves only C) and generate anomalous  $W^+W^-\gamma\gamma$  and  $ZZ\gamma\gamma$  couplings,  $L_6^n$  violates CP ( $\widetilde{L}_6^n$  violates both C and P) and generates an anomalous  $W^+W^-Z\gamma$  coupling, and  $\Lambda$  is an energy scale for new physics. For the  $ZZ\gamma\gamma$  coupling the CP-violating term represented by  $L_6^n$  does not contribute. These couplings are assumed to be real and to vanish at tree level in the Standard Model.

Within the same framework as above, a more recent description of the quartic couplings [3] treats the anomalous parts

of the  $WW\gamma\gamma$  and  $ZZ\gamma\gamma$  couplings separately, leading to two sets parametrized as  $a_0^V/\Lambda^2$  and  $a_c^V/\Lambda^2$ , where V=W or Z.

With the discovery of a Higgs at the LHC in 2012, it is then useful to go to the next higher dimensional representation (dimension 8 operators) in which the gauge symmetry is broken by the conventional Higgs scalar doublet [3,4]. There are 14 operators which can contribute to the anomalous quartic coupling signal. Some of the operators have analogues in the dimension 6 scheme. The CMS collaboration, [5], have used this parametrization, in which the connections between the two schemes are also summarized:

$$\mathcal{L}_{AQGC} = -\frac{e^2}{8} \frac{a_0^W}{\Lambda^2} F_{\mu\nu} F^{\mu\nu} W^{+a} W_a^-$$

$$-\frac{e^2}{16} \frac{a_c^W}{\Lambda^2} F_{\mu\nu} F^{\mu a} (W^{+\nu} W_a^- + W^{-\nu} W_a^+)$$

$$-e^2 g^2 \frac{\kappa_0^W}{\Lambda^2} F_{\mu\nu} Z^{\mu\nu} W^{+a} W_a^-$$

$$-\frac{e^2 g^2}{2} \frac{\kappa_c^W}{\Lambda^2} F_{\mu\nu} Z^{\mu a} (W^{+\nu} W_a^- + W^{-\nu} W_a^+)$$

$$+\frac{f_{T,0}}{\Lambda^4} Tr[\widehat{W}_{\mu\nu} \widehat{W}^{\mu\nu}] \times Tr[\widehat{W}_{\alpha\beta} \widehat{W}^{\alpha\beta}]$$

The energy scale of possible new physics is  $\Lambda$ , and  $g = e/\sin(\theta_W)$ , e being the unit electric charge and  $\theta_W$  the Weinberg angle. The field tensors are described in [3,4].

The two dimension 6 operators  $a_0^W/\Lambda^2$  and  $a_c^W/\Lambda^2$  are associated with the  $WW\gamma\gamma$  vertex. Among dimension 8 operators,  $\kappa_0^W/\Lambda^2$  and  $\kappa_c^W/\Lambda^2$  are associated with the  $WWZ\gamma$  vertex, whereas the parameter  $f_{T,0}/\Lambda^4$  contributes to both vertices. There is a relationship between these two dimension 6 parameters and the dimension 8 parameters  $f_{M,i}/\Lambda^4$  as follows [3]:

$$\frac{a_0^W}{\Lambda^2} = -\frac{4M_W^2}{g^2} \frac{f_{M,0}}{\Lambda^4} - \frac{8M_W^2}{g'^2} \frac{f_{M,2}}{\Lambda^4}$$

Created: 12/4/2023 14:09

https://pdg.lbl.gov

Page 61

$$\frac{a_c^W}{\Lambda^2} = -\frac{4M_W^2}{g^2} \frac{f_{M,1}}{\Lambda^4} - \frac{8M_W^2}{{q'}^2} \frac{f_{M,3}}{\Lambda^4}$$

where  $g' = e/\cos(\theta_W)$  and  $M_W$  is the invariant mass of the W boson. This relation provides a translation between limits on dimension 6 operators  $a_{0,c}^W$  and  $f_{M,j}/\Lambda^4$ . It is further required [4] that  $f_{M,0} = 2f_{M,2}$  and  $f_{M,1} = 2f_{M,3}$  which suppresses contributions to the  $WWZ\gamma$  vertex. The complete set of Lagrangian contributions as presented in [4] corresponds to 19 anomalous couplings in total  $-f_{S,i}$ ,  $i=1,2,f_{M,i}$ ,  $i=0,\ldots,8$  and  $f_{T,i}$ ,  $i=0,\ldots,9$  – each scaled by  $1/\Lambda^4$ .

The ATLAS collaboration [6], on the other hand, follows a K-matrix driven approach of Ref. 7 in which the anomalous couplings can be expressed in terms of two parameters  $\alpha_4$  and  $\alpha_5$ , which account for all BSM effects.

It is the early stages in the determination of quartic couplings by the LHC experiments. It is hoped that the two collaborations, ATLAS and CMS, will agree to use at least one common set of parameters to express these limits to enable the reader to make a comparison and allow for a possible LHC combination.

#### References

- 1. G. Belanger and F. Boudjema, Phys. Lett. **B288**, 201 (1992).
- 2. J.W. Stirling and A. Werthenbach, Eur. Phys. J. C14, 103 (2000);
  - J.W. Stirling and A. Werthenbach, Phys. Lett. **B466**, 369 (1999);

- A. Denner et al., Eur. Phys. J. C20, 201 (2001);
- G. Montagna et al., Phys. Lett. **B515**, 197 (2001).
- 3. G. Belanger *et al.*, Eur. Phys. J. **C13**, 283 (2000).

- O.J.P. Éboli, M.C. Gonzalez-Garcia, and S.M. Lietti, Phys. Rev. D69, 095005 (2004);
   O.J.P. Éboli, M.C. Gonzalez-Garcia, and J.K. Mizukoshi, Phys. Rev. D77, 073005 (2006).
- S. Chatrchyan et al., Phys. Rev. **D90**, 032008 (2014);
   S. Chatrchyan et al., Phys. Rev. Lett. **114**, 051801 (2015).
- 6. G. Aad et al., Phys. Rev. Lett. 113, 141803 (2014).
- 7. A. Albateanu, W. Killian, and J. Reuter, JHEP **0811**, 010 (2008).

## $a_0/\Lambda^2$ , $a_c/\Lambda^2$

Combining published and unpublished preliminary LEP results the following 95% CL intervals for the QGCs associated with the  $ZZ\gamma\gamma$  vertex are derived (CERN-PH-EP/2005-051 or hep-ex/0511027):

$$-0.008 < a_0^Z/\Lambda^2 < +0.021$$
  
 $-0.029 < a_0^Z/\Lambda^2 < +0.039$ 

Anomalous Z quartic couplings have also been measured by the Tevatron and LHC experiments. As discussed in the review on "Anomalous W/Z quartic couplings," the coupling parameters in the Anomalous QGC Lagrangian may relate to processes involving only the W or only to the Z or to both. Thus, results on all other AQGCs are reported together in the W listings.

VALUE \_\_\_\_\_\_ <u>DOCUMENT ID</u> <u>TECN</u>

ullet ullet We do not use the following data for averages, fits, limits, etc. ullet ullet

<sup>1</sup> ABBIENDI 04L OPAL <sup>2</sup> HEISTER 04A ALEP <sup>3</sup> ACHARD 02G L3

 $^{1}$  ABBIENDI 04L select 20  $e^{+}$   $e^{-}$   $\rightarrow$   $\nu\overline{\nu}\gamma\gamma$  acoplanar events in the energy range 180–209 GeV and 176  $e^{+}$   $e^{-}$   $\rightarrow$   $q\overline{q}\gamma\gamma$  events in the energy range 130–209 GeV. These samples are used to constrain possible anomalous  $W^{+}$   $W^{-}$   $\gamma\gamma$  and Z Z  $\gamma\gamma$  quartic couplings. Further combining with the  $W^{+}$   $W^{-}$   $\gamma$  sample of ABBIENDI 04B the following one–parameter 95% CL limits are obtained:  $-0.007 < a_0^Z/\Lambda^2 < 0.023 \ {\rm GeV^{-2}}$ ,  $-0.029 < a_c^Z/\Lambda^2 < 0.029 \ {\rm GeV^{-2}}$ ,  $-0.020 < a_0^W/\Lambda^2 < 0.020 \ {\rm GeV^{-2}}$ ,  $-0.052 < a_c^W/\Lambda^2 < 0.037 \ {\rm GeV^{-2}}$ .

 $^2$  In the CM energy range 183 to 209 GeV HEISTER 04A select 30  $e^+\,e^-\to\nu\overline{\nu}\gamma\gamma$  events with two acoplanar, high energy and high transverse momentum photons. The photon–photon acoplanarity is required to be > 5°,  $E_\gamma/\sqrt{s}>$  0.025 (the more energetic photon having energy > 0.2  $\sqrt{s}$ ), p $_T$ /Ebeam> 0.05 and  $|\cos\theta_\gamma|<$  0.94. A likelihood fit to the photon energy and recoil missing mass yields the following one–parameter 95% CL limits: -0.012< <  $a_0^Z/\Lambda^2<$  0.019 GeV $^{-2}$ , -0.041< <  $a_c^Z/\Lambda^2<$  0.044 GeV $^{-2}$ , -0.060< <  $a_0^W/\Lambda^2<$  0.055 GeV $^{-2}$ , -0.099< <  $a_c^W/\Lambda^2<$  0.093 GeV $^{-2}$ .

<sup>3</sup> ACHARD 02G study  $e^+e^- \to Z\gamma\gamma \to q\overline{q}\gamma\gamma$  events using data at center-of-mass energies from 200 to 209 GeV. The photons are required to be isolated, each with energy >5 GeV and  $|\cos\theta| <$  0.97, and the di-jet invariant mass to be compatible with that

of the Z boson (74–111 GeV). Cuts on Z velocity ( $\beta < 0.73$ ) and on the energy of the most energetic photon reduce the backgrounds due to non-resonant production of the  $q \overline{q} \gamma \gamma$  state and due to ISR respectively, yielding a total of 40 candidate events of which 8.6 are expected to be due to background. The energy spectra of the least energetic photon are fitted for all ten center-of-mass energy values from 130 GeV to 209 GeV (as obtained adding to the present analysis 130–202 GeV data of ACCIARRI 01E, for a total of 137 events with an expected background of 34.1 events) to obtain the fitted values  $a_0/\Lambda^2 = 0.00^{+0.02}_{-0.01}$  GeV $^{-2}$  and  $a_c/\Lambda^2 = 0.03^{+0.01}_{-0.02}$  GeV $^{-2}$ , where the other parameter is kept fixed to its Standard Model value (0). A simultaneous fit to both parameters yields the 95% CL limits -0.02 GeV $^{-2} < a_0/\Lambda^2 < 0.03$  GeV $^{-2}$  and -0.07 GeV $^{-2} < a_c/\Lambda^2 < 0.05$  GeV $^{-2}$ .

#### **Z** REFERENCES

AAD	21AO	NATP 17 819	G. Aad et al.		(ATLAS Collab.)
AAD		JHEP 2107 005	G. Aad et al.		(ATLAS Collab.)
AAD		PRL 127 271801	G. Aad et al.		(ATLAS Collab.)
SIRUNYAN	21Q	EPJ C81 200	A.M. Sirunyan et al.		(CMS Collab.)
JANOT	20	PL B803 135319	P. Janot, S. Jadach		(CERN, CRAC)
	-		'		,
VOUTSINAS	20	PL B800 135068	G. Voutsinas et al.		(CERN, BOHR)
AABOUD		JHEP 1910 127	M. Aaboud et al.		(ATLAS Collab.)
AABOUD	19N	JHEP 1904 048	M. Aaboud <i>et al.</i>		(ATLAS Collab.)
RAINBOLT	19	PR D99 013004	J.L. Rainbolt, M. Schmit	t	(NWES)
SIRUNYAN	19AJ	EPJ C79 94	A.M. Sirunyan <i>et al.</i>		(CMS Collab.)
SIRUNYAN	19BR	PL B797 134811	A.M. Sirunyan <i>et al.</i>		(CMS Collab.)
AABOUD	18AU	JHEP 1807 127	M. Aaboud et al.		(ATLAS Collab.)
AABOUD	18BL	PL B786 134	M. Aaboud et al.		(ATLAS Collab.)
AABOUD	18CN	PR D98 092010	M. Aaboud et al.		(ATLAS Collab.)
AABOUD	18Q	PR D97 032005	M. Aaboud <i>et al.</i>		(ATLAS Collab.)
AAIJ		JHEP 1809 159	R. Aaij <i>et al.</i>		(LHCb Collab.)
ANDREEV	18A	EPJ C78 777	V. Andreev et al.		(H1 Collab.)
SIRUNYAN		EPJ C78 165			` ,
			A.M. Sirunyan et al.		(CMS Collab.)
SIRUNYAN		PRL 121 141801	A.M. Sirunyan <i>et al.</i>		(CMS Collab.)
AABOUD	17Q	EPJ C77 367	M. Aaboud et al.		(ATLAS Collab.)
AABOUD	16K	PRL 117 111802	M. Aaboud et al.		(ATLAS Collab.)
AAD	16L	EPJ C76 210	G. Aad <i>et al.</i>		(ATLAS Collab.)
AAD	16Q	PR D93 112002	G. Aad <i>et al.</i>		(ATLAS Collab.)
ABRAMOWICZ	16A	PR D93 092002	H. Abramowicz et al.		(ZEUS Collab.)
ABT	16	PR D94 052007	I. Abt et al.	(MPIM,	OXF, HAMB, DESY)
KHACHATRY	16AE	PL B760 448	V. Khachatryan et al.	`	(CMS Collab.)
KHACHATRY	16CC	PL B763 280	V. Khachatryan et al.		(CMS Collab.)
AAD	15BT	JHEP 1509 049	G. Aad <i>et al.</i>		(ATLAS Collab.)
AAD	15I	PRL 114 121801	G. Aad et al.		(ATLAS Collab.)
		JHEP 1504 164	V. Khachatryan <i>et al.</i>		(CMS Collab.)
KHACHATRY		PL B740 250	V. Khachatryan <i>et al.</i>		(CMS Collab.)
KHACHATRY			V. Khachatryan <i>et al.</i>		(CMS Collab.)
AAD		PR D90 072010	G. Aad <i>et al.</i>		,
	-				(ATLAS Collab.)
AAD	14N	PRL 112 231806	G. Aad et al.		(ATLAS Collab.)
AALTONEN	14E	PRL 112 111803	T. Aaltonen et al.		(CDF Collab.)
		PR D89 092005	S. Chatrchyan <i>et al.</i>		(CMS Collab.)
AAD	13AN	PR D87 112003	G. Aad et al.		(ATLAS Collab.)
Also		PR D91 119901 (errat.)			(ATLAS Collab.)
AAD	13Z	JHEP 1303 128	G. Aad <i>et al.</i>		(ATLAS Collab.)
CHATRCHYAN	13B	JHEP 1301 063	S. Chatrchyan <i>et al.</i>		(CMS Collab.)
CHATRCHYAN	13BI	JHEP 1310 164	S. Chatrchyan et al.		(CMS Collab.)
SCHAEL	13A	PRPL 532 119	S. Schael <i>et al.</i>		
AAD	12BX	PL B717 49	G. Aad et al.		(ATLAS Collab.)
ABAZOV	12S	PR D85 052001	V.M. Abazov et al.		` (D0 Collab.)
CHATRCHYAN	12BN	JHEP 1212 034	S. Chatrchyan et al.		(CMS Collab.)
AALTONEN	11S	PRL 107 051802	T. Aaltonen <i>et al.</i>		(CDF Collab.)
ABAZOV	11D	PR D84 012007	V.M. Abazov <i>et al.</i>		(D0 Collab.)
CHATRCHYAN		PL B701 535	S. Chatrchyan <i>et al.</i>		(CMS Collab.)
ABAZOV	09L	PRL 102 201802	V.M. Abazov <i>et al.</i>		(D0 Collab.)
BEDDALL	09L	PL B670 300		\ Ringul	(UGAZ)
SCHAEL	09	JHEP 0904 124	A. Beddall, A. Beddall, A. S. Schael <i>et al.</i>	a. Diligui	
	09 08K				(ALEPH Collab.)
ABAZOV	uon	PRL 100 131801	V.M. Abazov et al.		(D0 Collab.)

ABDALLAH ABDALLAH AKTAS LEP-SLC SCHAEL ABDALLAH ABDALLAH ABBOALLAH ABE ABE ACOSTA ABBIENDI	06E 06 06 06 06A 05 05C 05F 05M 04B 04C 04E 04G 04C 04H 04A 03P 03G 02I 02G 02B 02C 02H 01A 01G 01B 01C 00C 00B 00C 00C 00D 00C 00C	PL B639 179 PL B632 35 PRPL 427 257 PL B639 192 EPJ C40 1 EPJ C40 1 EPJ C44 299 PRL 94 091801 PR D71 112004 PR D71 052002 PL B580 17 EPJ C33 303 PL B586 167 EPJ C33 173 PR D70 032005 EPJ C34 109 PR D69 072003 PL B585 42 PL B597 119 PL B602 31 PL B577 18 PL B569 129 PL B576 29 PRL 90 141804 PL B572 133 PL B577 109 PL B546 29 PRL 88 151801 PL B546 34 PL B526 19 EPJ C24 177 EPJ C19 587 EPJ C10 445 EPJ C20 11 PRL 86 1162 PR D63 032005 PL B505 47 PL B477 23 EPJ C20 401 EPJ C22 201 PL B476 256 EPJ C17 553 PRL 84 5945 PRL 85 5059 EPJ C12 225 EPJ C14 618 EPJ C16 613 EPJ C16 613 EPJ C16 613 EPJ C16 613 EPJ C16 619 PR D59 052001 PRL 83 1902 EPI C6 19	J. Abdallah et al. A. Aktas et al. ALEPH, DELPHI, L3, OPAL, S. Schael et al. J. Abdallah et al. K. Abe et al. K. Abe et al. D. Acosta et al. G. Abbiendi et al. J. Abdallah et al. J. Abbiendi et al.	(ALEPH Collab.) (DELPHI Collab.) (DELPHI Collab.) (SLD Collab.) (SLD Collab.) (CDF Collab.) (OPAL Collab.) (DELPHI Collab.) (L3 Collab.) (L3 Collab.) (DELPHI Collab.) (DELPHI Collab.) (DELPHI Collab.) (DELPHI Collab.) (L3 Collab.) (L3 Collab.) (L3 Collab.) (L3 Collab.) (DELPHI Collab.) (OPAL Collab.) (L3 Collab.) (L3 Collab.) (L4 Collab.) (ALEPH Collab.) (OPAL Collab.) (ALEPH Collab.) (ALEPH Collab.) (ALEPH Collab.) (ALEPH Collab.) (ALEPH Collab.) (OPAL Collab.) (DELPHI Collab.) (ALEPH Collab.) (ALEPH Collab.) (ALEPH Collab.) (ALEPH Collab.) (DELPHI Collab.)
BARATE	00O	EPJ C16 613	R. Barate <i>et al.</i>	(ALEPH Collab.)
ABBIENDI	99B	EPJ C8 217	G. Abbiendi <i>et al.</i>	(OPAL Collab.)
ABBIENDI	99I	PL B447 157	G. Abbiendi <i>et al.</i>	(OPAL Collab.)
ABE	99E	PR D59 052001	K. Abe <i>et al.</i>	(SLD Collab.)
ACCIARRI	99D	PL B448 152	M. Acciarri <i>et al.</i>	(L3 Collab.)
ACCIARRI	99F	PL B453 94	M. Acciarri <i>et al.</i>	(L3 Collab.)

ACCIADDI	000	DI D4E0 201	M. Assisuri et el	(I.3 Callah )
ACCIARRI ACCIARRI	99G 99O	PL B450 281	M. Acciarri <i>et al.</i> M. Acciarri <i>et al.</i>	(L3 Collab.)
ABBOTT		PL B465 363		(L3 Collab.)
ABE	98M 98D	PR D57 3817 PRL 80 660	B. Abbott <i>et al.</i> K. Abe <i>et al.</i>	(D0 Collab.)
ABE	98I	PRL 81 942	K. Abe et al.	(SLD Collab.) (SLD Collab.)
ABREU	98K	PL B423 194	P. Abreu <i>et al.</i>	
ABREU	98L	EPJ C5 585	P. Abreu <i>et al.</i>	(DELPHI Collab.) (DELPHI Collab.)
ACCIARRI	98G	PL B431 199	M. Acciarri <i>et al.</i>	
ACCIARRI	98H	PL B431 199 PL B429 387	M. Acciarri <i>et al.</i>	(L3 Collab.) (L3 Collab.)
ACCIARRI	98U	PL B439 225	M. Acciarri <i>et al.</i>	(L3 Collab.)
ACKERSTAFF	98A	EPJ C5 411	K. Ackerstaff <i>et al.</i>	(OPAL Collab.)
ACKERSTAFF	98E	EPJ C1 439	K. Ackerstaff <i>et al.</i>	(OPAL Collab.)
ACKERSTAFF	980	PL B420 157	K. Ackerstaff <i>et al.</i>	(OPAL Collab.)
ACKERSTAFF	98Q	EPJ C4 19	K. Ackerstaff <i>et al.</i>	(OPAL Collab.)
BARATE	980	PL B434 415	R. Barate <i>et al.</i>	(ALEPH Collab.)
BARATE	98T	EPJ C4 557	R. Barate <i>et al.</i>	(ALEPH Collab.)
BARATE	98V	EPJ C5 205	R. Barate <i>et al.</i>	(ALEPH Collab.)
ABE	97	PRL 78 17	K. Abe <i>et al.</i>	(SLD Collab.)
ABREU	97C	ZPHY C73 243	P. Abreu <i>et al.</i>	(DELPHI Collab.)
ABREU	97E	PL B398 207	P. Abreu <i>et al.</i>	(DELPHI Collab.)
ABREU	97G	PL B404 194	P. Abreu et al.	(DELPHI Collab.)
ACCIARRI	97D	PL B393 465	M. Acciarri et al.	` (L3 Collab.)
ACCIARRI	97J	PL B407 351	M. Acciarri et al.	(L3 Collab.)
ACCIARRI	97L	PL B407 389	M. Acciarri et al.	(L3 Collab.)
ACCIARRI	97R	PL B413 167	M. Acciarri et al.	(L3 Collab.)
ACKERSTAFF	97M	ZPHY C74 413	K. Ackerstaff et al.	(OPAL Collab.)
ACKERSTAFF	97S	PL B412 210	K. Ackerstaff et al.	(OPAL Collab.)
ACKERSTAFF	97T	ZPHY C76 387	K. Ackerstaff et al.	(OPAL Collab.)
ACKERSTAFF	97W	ZPHY C76 425	K. Ackerstaff et al.	(OPAL Collab.)
ALEXANDER	97C	ZPHY C73 379	G. Alexander et al.	(OPAL Collab.)
ALEXANDER	97D	ZPHY C73 569	G. Alexander et al.	(OPAL Collab.)
ALEXANDER	97E	ZPHY C73 587	G. Alexander et al.	(OPAL Collab.)
BARATE	97D	PL B405 191	R. Barate <i>et al.</i>	(ALEPH Collab.)
BARATE	97E	PL B401 150	R. Barate <i>et al.</i>	(ALEPH Collab.)
BARATE	97F	PL B401 163	R. Barate <i>et al.</i>	(ALEPH Collab.)
BARATE	97H	PL B402 213	R. Barate <i>et al.</i>	(ALEPH Collab.)
BARATE	97J	ZPHY C74 451	R. Barate <i>et al.</i>	(ALEPH Collab.)
ABREU	96R	ZPHY C72 31	P. Abreu <i>et al.</i>	(DELPHI Collab.)
ABREU	96S	PL B389 405	P. Abreu <i>et al.</i>	(DELPHI Collab.)
ABREU	96U	ZPHY C73 61	P. Abreu <i>et al.</i>	(DELPHI Collab.)
ACCIARRI ADAM	96 96	PL B371 126 ZPHY C69 561	M. Acciarri <i>et al.</i> W. Adam <i>et al.</i>	(L3 Collab.)
ADAM	96B	ZPHY C70 371	W. Adam <i>et al.</i> W. Adam <i>et al.</i>	(DELPHI Collab.) (DELPHI Collab.)
ALEXANDER	96B	ZPHY C70 197	G. Alexander <i>et al.</i>	(OPAL Collab.)
ALEXANDER	96F	PL B370 185	G. Alexander et al.	(OPAL Collab.)
ALEXANDER	96N	PL B384 343	G. Alexander et al.	(OPAL Collab.)
ALEXANDER	96R	ZPHY C72 1	G. Alexander et al.	(OPAL Collab.)
BUSKULIC	96D	ZPHY C69 393	D. Buskulic <i>et al.</i>	(ALEPH Collab.)
BUSKULIC	96H	ZPHY C69 379	D. Buskulic et al.	(ALEPH Collab.)
BUSKULIC	96T		D. Buskulic et al.	(ALEPH Collab.)
BUSKULIC	96Y	PL B388 648	D. Buskulic et al.	(ALEPH Collab.)
ABE	95 J	PRL 74 2880	K. Abe <i>et al.</i>	(SLD Collab.)
ABREU	95	ZPHY C65 709	(erratum)P. Abreu <i>et al.</i>	(DELPHI Collab.)
ABREU	95D	ZPHY C66 323	P. Abreu et al.	(DELPHI Collab.)
ABREU	95L	ZPHY C65 587	P. Abreu <i>et al.</i>	(DELPHI Collab.)
ABREU	95M	ZPHY C65 603	P. Abreu <i>et al.</i>	(DELPHI Collab.)
ABREU	95O	ZPHY C67 543	P. Abreu <i>et al.</i>	(DELPHI Collab.)
ABREU	95R	ZPHY C68 353	P. Abreu <i>et al.</i>	(DELPHI Collab.)
ABREU	95V	ZPHY C68 541	P. Abreu <i>et al.</i>	(DELPHI Collab.)
ABREU	95W	PL B361 207	P. Abreu <i>et al.</i>	(DELPHI Collab.)
ABREU	95X	ZPHY C69 1	P. Abreu <i>et al.</i>	(DELPHI Collab.)
ACCIARRI	95B	PL B345 589	M. Acciarri <i>et al.</i>	(L3 Collab.)
ACCIARRI	95C	PL B345 609	M. Acciarri et al.	(L3 Collab.)
ACCIARRI	95G	PL B353 136	M. Acciarri <i>et al.</i>	(L3 Collab.)
AKERS AKERS	95C 95U	ZPHY C65 47	R. Akers <i>et al.</i> R. Akers <i>et al.</i>	(OPAL Collab.)
AKERS AKERS	95W	ZPHY C67 389 ZPHY C67 555	R. Akers <i>et al.</i> R. Akers <i>et al.</i>	(OPAL Collab.) (OPAL Collab.)
AKERS	95VV 95X	ZPHY C68 1	R. Akers <i>et al.</i>	(OPAL Collab.)
AKERS	95Z	ZPHY C68 203	R. Akers <i>et al.</i>	(OPAL Collab.)
ALEXANDER	95D	PL B358 162	G. Alexander <i>et al.</i>	(OPAL Collab.)
BUSKULIC	95R	ZPHY C69 15	D. Buskulic <i>et al.</i>	(ALEPH Collab.)
				(

MIYABAYASHI	95	PL B347 171	K. Miyabayashi <i>et al.</i>	(TOPAZ	Collab )
ABE	94C	PRL 73 25	K. Abe <i>et al.</i>		Collab.)
ABREU	94B	PL B327 386	P. Abreu <i>et al.</i>	(DELPHI	
ABREU	94P	PL B341 109	P. Abreu <i>et al.</i>	(DELPHI	
AKERS	94P	ZPHY C63 181	R. Akers et al.		Collab.)
BUSKULIC	94G	ZPHY C62 179	D. Buskulic et al.	(ÀLEPH	
BUSKULIC	94J	ZPHY C62 1	D. Buskulic et al.	(ALEPH	
VILAIN	94	PL B320 203	P. Vilain <i>et al.</i>	(CHARM II	Collab.)
ABREU	93	PL B298 236	P. Abreu <i>et al.</i>	(DELPHI	
ABREU	931	ZPHY C59 533	P. Abreu et al.	(DELPHI	
Also	021		(erratum)P. Abreu et al.	(DELPHI	
ABREU	93L	PL B318 249	P. Abreu <i>et al.</i>	(DELPHI	
ACTON ACTON	93 93D	PL B305 407 ZPHY C58 219	P.D. Acton <i>et al.</i> P.D. Acton <i>et al.</i>		Collab.)
ACTON	93E	PL B311 391	P.D. Acton <i>et al.</i> P.D. Acton <i>et al.</i>		Collab.) Collab.)
ADRIANI	93	PL B301 136	O. Adriani <i>et al.</i>		Collab.)
ADRIANI	93I	PL B316 427	O. Adriani et al.		Collab.)
BUSKULIC	93L	PL B313 520	D. Buskulic <i>et al.</i>	(ALEPH	
NOVIKOV	93C	PL B298 453	V.A. Novikov, L.B. Okun,		(ITEP)
ABREU	92I	PL B277 371	P. Abreu <i>et al.</i>	(DELPHI	Collab.)
ABREU	92M	PL B289 199	P. Abreu <i>et al.</i>	(DELPHI	
ACTON	92B	ZPHY C53 539	D.P. Acton et al.		Collab.)
ACTON	92L	PL B294 436	P.D. Acton et al.		Collab.)
ACTON	92N	PL B295 357	P.D. Acton et al.		Collab.)
ADEVA	92	PL B275 209	B. Adeva <i>et al.</i> O. Adriani <i>et al.</i>	(L3	Collab.)
ADRIANI ALITTI	92D 92B	PL B292 454 PL B276 354	J. Alitti <i>et al.</i>		Collab.)
BUSKULIC	92D	PL B292 210	D. Buskulic <i>et al.</i>	(ALEPH	Collab.)
BUSKULIC	92E	PL B294 145	D. Buskulic <i>et al.</i>	(ALEPH	
DECAMP	92	PRPL 216 253	D. Decamp <i>et al.</i>	(ALEPH	
ABE	91E	PRL 67 1502	F. Abe <i>et al.</i>	` .	Collab.)
ABREU	91H	ZPHY C50 185	P. Abreu <i>et al.</i>	(DELPHI	
ACTON	91B	PL B273 338	D.P. Acton et al.	(OPAL	Collab.)
ADACHI	91	PL B255 613	I. Adachi <i>et al.</i>	(TOPAZ	Collab.)
ADEVA	911	PL B259 199	B. Adeva <i>et al.</i>	`	Collab.)
AKRAWY	91F	PL B257 531	M.Z. Akrawy <i>et al.</i>		Collab.)
DECAMP	91B	PL B259 377	D. Decamp <i>et al.</i>	(ALEPH	
DECAMP JACOBSEN	91J 91	PL B266 218 PRL 67 3347	D. Decamp <i>et al.</i> R.G. Jacobsen <i>et al.</i>	(ALEPH	
SHIMONAKA	91	PL B268 457	A. Shimonaka <i>et al.</i>	(Mark II (TOPAZ	
ABE	901	ZPHY C48 13	K. Abe <i>et al.</i>	(VENUS	
ABRAMS	90	PRL 64 1334	G.S. Abrams <i>et al.</i>	(Mark II	
AKRAWY	90J	PL B246 285	M.Z. Akrawy et al.	` ,	Collab.)
BEHREND	90D	ZPHY C47 333	H.J. Behrend <i>et al.</i>	(ČELLO	Collab.)
BRAUNSCH	90	ZPHY C48 433	W. Braunschweig et al.	(TASSO	Collab.)
ELSEN	90	ZPHY C46 349	E. Elsen <i>et al.</i>		Collab.)
HEGNER	90	ZPHY C46 547	S. Hegner <i>et al.</i>		Collab.)
STUART	90	PRL 64 983	D. Stuart <i>et al.</i>	<b>`</b> .	Collab.)
ABE ABE	89 89C	PRL 62 613 PRL 63 720	F. Abe <i>et al.</i> F. Abe <i>et al.</i>		Collab.) Collab.)
ABE	89L	PL B232 425	K. Abe <i>et al.</i>	(VENUS	,
ABRAMS	89B	PRL 63 2173	G.S. Abrams et al.	(Mark II	
ABRAMS	89D	PRL 63 2780	G.S. Abrams et al.	(Mark II	,
ALBAJAR	89	ZPHY C44 15	C. Albajar <i>et al</i> .	`	Collab.)
BACALA	89	PL B218 112	A. Bacala <i>et al.</i>		Collab.)
BAND	89	PL B218 369	H.R. Band et al.	(MAC	Collab.)
GREENSHAW	89	ZPHY C42 1	T. Greenshaw et al.		Collab.)
OULD-SAADA	89	ZPHY C44 567	F. Ould-Saada <i>et al.</i>		Collab.)
SAGAWA	89	PRL 63 2341	H. Sagawa <i>et al.</i>	. `	Collab.)
ADACHI	88C	PL B208 319	I. Adachi <i>et al.</i> B. Adeva <i>et al.</i>	(TOPAZ (Mark-J	
ADEVA BRAUNSCH	88 88D	PR D38 2665 ZPHY C40 163	W. Braunschweig <i>et al.</i>	(TASSO	
ANSARI	87	PL B186 440	R. Ansari <i>et al.</i>		Collab.)
BEHREND	87C	PL B191 209	H.J. Behrend <i>et al.</i>	(CELLO	
BARTEL	86C	ZPHY C30 371	W. Bartel et al.		Collab.)
Also		ZPHY C26 507	W. Bartel et al.		Collab.)
Also		PL 108B 140	W. Bartel et al.	`,,,,,	Collab.)
ASH	85	PRL 55 1831	W.W. Ash et al.		Collab.)
BARTEL	85F	PL 161B 188	W. Bartel <i>et al.</i>	`	Collab.)
DERRICK FERNANDEZ	85 85A	PR D31 2352 PRL 54 1620	M. Derrick <i>et al.</i> E. Fernandez <i>et al.</i>		Collab.) Collab.)
LIMMINULL	03A	INL 34 1020	L. I CIIIdIIUCZ EL dI.	(IVIAC	Conab.)

LEVI	83	PRL 51 1941	M.E. Levi et al.	(Mark II	Collab.)
BEHREND	82	PL 114B 282	H.J. Behrend et al.	(CELLO	Collab.)
BRANDELIK	82C	PL 110B 173	R. Brandelik <i>et al.</i>	(TASSO	Collab.)